
2012 REPORT

CORPORATE SOCIAL RESPONSIBILITY





Introduction Patient Ethics People Planet

Our CSR Performance

CONTENTS

INTRODUCTION

Our 2012 CSR report offers a close look at Sanofi's Corporate Social Responsibility (CSR) priorities and practices. As a key component in our CSR communications suite, it describes the challenges we face, the strategic approaches we use to address them, and our progress toward meeting our goals. For each challenge, we also highlight initiatives that illustrate CSR in action in our day-to-day work.

The sections of this report reflect our pillars of Patient, Ethics, People, and Planet. Within each of these key areas, we present three or four emblematic CSR issues as a means to focus on the most critical CSR challenges today, for us as a global healthcare company and for our stakeholders.

For all Sanofi CSR topics, initiatives and positions, visit our Download Center at www.csr.sanofi.com/downloadcenter.

Group profile	2
Senior management interview	3
About CSR at Sanofi	6
Our material issues	7
Stakeholder relations	8
CSR governance	9
Policies & management systems	10
External recognition	

PATIENT

Access to healthcare	13
Innovation	26
Patient safety	30

ETHICS

Ethics in R&D	38
Business ethics	43
Human rights	50

PEOPLE

55

Health and safety in the workplace	56
Diversity	61
Workforce development	66

PLANET

Energy and carbon footprint	71
Water management	78
Pharmaceuticals in the environment	81

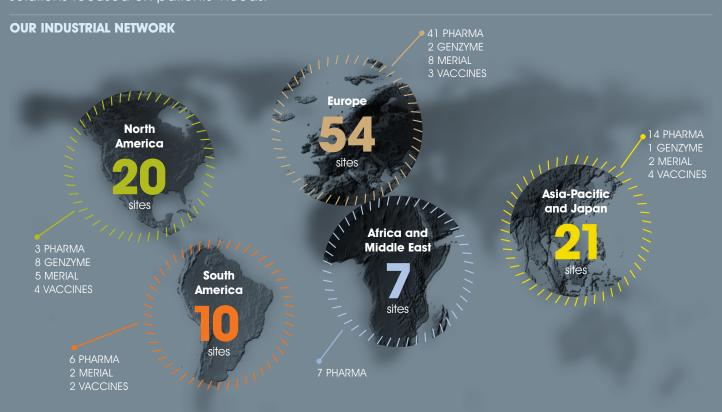
OUR CSR PERFORMANCE


86

Our indicators	87
Global Reporting Initiative	91
Reporting methodology	94
Statutory auditors' report	96

GROUP PROFILE

Sanofi, a global and integrated healthcare leader, discovers, develops and distributes therapeutic solutions focused on patients' needs.





¹ World excluding North America (USA, Canada), Western Europe (Austria, Belgium, Cyprus, Denmark, Finland, France, Germany, Greece, Iceland, Ireland, Italy, Luxembourg, Malta, Netherlands, Norway, Portugal, Spain, Sweden, Switzerland, UK), Japan, Australia and New Zealand.

SENIOR MANAGEMENT INTERVIEW



Christopher A. Viehbacher Chief Executive Officer

Gilles Lhernould Senior Vice President of Corporate Social Responsibility

You are, respectively, the CEO and the Senior Vice President of CSR at one of the world's leading healthcare companies. Please share your perspective on the key CSR challenges facing Sanofi.

C. Viehbacher: We operate in over 100 countries and in hundreds of thousands of communities. Societies place a huge amount of trust in us and our solutions and corporate social responsibility, as a result, is an integral part of our DNA. It is not an activity that is separate and stand alone. It is who we are.

We decided to focus on areas where we can make a real difference and have the most impact. For me, this is access to quality healthcare. Today, approximately one third of the population has no access to essential healthcare. That's over 2 billion people. The issues are many - lack of infrastructure, medical professionals to diagnose and treat, education and awareness of diseases, supply chain, transport/ storage and of course, funding.

As a result of our resources, our decades of experience and accumulated expertise, our size and geographic presence, we can go beyond donation of medications to really help develop multiple responses to these healthcare challenges.

As part of our response, we have a dedicated Access to Medicines Department which focuses on working with partners to assess the needs and find the response together. For example, we have been working in Neglected Tropical Diseases and in particular,

sleeping sickness since 2001. We have managed to screen nearly 200,000 people and reduce new cases from over 30,000 in 2001 to less than 7,200 in 2010. The key to success is that the programme goes way beyond drug donation. It consists of disease awareness, screening, diagnosis and then the complicated treatment. I visited one of the programmes in Chad last year. It was extremely impressive and very moving to see what we are accomplishing with our partners. We continue to work on improving the programme. Even though we are on track to eliminate the disease by 2020, we are currently working on an oral treatment. This will make a huge difference in people's lives as they will not have to travel the long distances to the hospital a number of times to receive long infusions. At the moment, it often means, the whole family travels for a number of days to the hospital and camps outside during the treatment phase.

Another example in terms of access is our programme in Russia. We realized that hospitals only had enough budget to treat some women for cancer with chemotherapy, but not all. So our team looked at what to do and decided that we could reduce the cost but then the savings may be spent elsewhere. So we came to an agreement with hospitals. If they agreed to treat all the women, we would provide half the medicine free of charge.

Of course CSR is also about helping all communities in which we operate. It is a natural reaction to what is happening around us. Through our Foundation, Sanofi Espoir and in all our

Our CSR Performance

SENIOR MANAGEMENT INTERVIEW

affiliates, we work on reducing health inequalities through both international and locally adapted programs and when needed, respond to unexpected disasters as they happen.

As a global healthcare leader, with over 110,000 people, I am convinced we have not only the ability, but also a responsibility to make a difference.

G. Lhernould: At the same time, we are humble enough to recognize that meeting our ambitious goal - to improve the health of all seven billion people on the Planet – is not something we can accomplish alone! We rely on the cooperation of many different stakeholders, whose know-how and abilities complement our own. This is why we've made an explicit commitment to act as solid partner to international institutions. NGOs and health professionals and authorities, and we work with patient associations across the globe.

Similarly, upholding our CSR commitments would not be possible without the talent of our workforce. Our employees are the real drivers of our performance, and one of our top CSR priorities is to ensure their health, safety and well-being. Our injury rate is below average for major pharmaceutical companies and went down by 14% from 2010 to 2012. We've also sought to constantly improve our workforce development processes, for example, by allowing employees to acquire new skills as we migrate research and industrial facilities to biotechnology. While we provide training opportunities in skills specific to pharmaceutical sector, we also want to empower our employees develop their professional potential.

I like to imagine of our multicultural workforce as a mirror: it reflects the broad diversity of the patients and consumers who use our products. Our diversity helps us understand our customers. Thanks to their insights and skills, we develop novel solutions for patients that fit their lifestyles and needs. For example, we've added QR codes on the packaging of certain insulin products in Israel. After scanning the code with a smartphone, patients can see a video presentation on how to inject insulin.

Can you cite some examples of accomplishments in 2012 that especially impressed you?

GL: The launch of AllStar™ insulin pen in India is an excellent example of how we develop innovative solutions for patients. The number of people living with diabetes is growing exponentially, and India is especially hard hit. The AllStar™ is the first re-usable insulin pen to be manufactured locally by a global company illustrating our commitment to build production plants located close to patients and their needs. This pen is technologically innovative, yet easy to use and even more affordable.

Another source of pride is the recognition the Group received by our new ranking on the Access to Medicine index - we moved up to third place, thanks to significant progress in our approach.

CV: One of our 2012 milestones was signing the London Declaration on neglected tropical diseases (NTDs) together with the Bill & Melinda Gates Foundation, other pharmaceutical companies, governments, the World Bank, representatives of NTD-endemic countries, and other stakeholders.

It is the largest coordinated effort to date to combat NTDs and ten diseases have been identified as priority. We are working on five of them (sleeping sickness, Buruli ulcer, Chagas, Leishmaniasis and Lymphatic Filariasis) and have committed to sustain and expand drug donation programmes in addition to sharing expertise and compounds to accelerate R&D to reach the goals set out. As part of this agreement, we initiated a new partnership with Eisai and the Bill & Melinda Gates Foundation to support the WHO's Global Program to Eliminate Lymphatic Filariasis by 2020. This consortium, the first of its kind, will donate 120 million tablets of DEC (diethylcarbamazine), allowing the WHO to provide treatment for 30 million people. By the end of 2012, we had already delivered 60 million tablets.

This is just one part of our ongoing collaboration with the WHO to combat NTDs, which we started in 2001 and have renewed through to 2016. For Sanofi, it represents an investment of approximately US \$75 million, or \$5 million annually, over 15 years.

Where do you plan to concentrate your energies in the future?

CV: We will continue to work on the five Neglected Tropical Diseases we agreed under the London Declaration. We have also identified a number of key programmes through the Sanofi Espoir Foundation. One of which, is a partnership with the Stand up for African Mothers campaign. The objective is to achieve a 25% reduction in maternal mortality by 2015, by training 15,000 midwives in 15 countries.

The fight against counterfeit medicines is another area we will concentrate on. Fake medicines are a genuine danger to health and can cause life and death. Our central anti-counterfeit laboratory cooperates with police and other enforcement authorities and we have initiated training programmes with them. We will continue to work with police officers, customs officials, health authorities and other pharma companies to seize potentially harmful medicines and shut down illegal websites that sell counterfeit drugs.

Introduction Patient Ethics People Planet

Our CSR Performance

SENIOR MANAGEMENT INTERVIEW

Another area that we can have a real impact is in chronic disease. The steady rise in chronic diseases like type 2 diabetes and cancer is one of the greatest health challenges of the future. No longer diseases of the west, prevalence is increasing at an alarming pace in the developing world. We have huge experience in chronic disease and we can be part of the solution. We want to work with countries and stakeholders to help establish healthcare systems that will help prevent these diseases, rather than adapt the archaic healthcare systems of the Western world today. The developing economies have an opportunity to learn from our mistakes and prepare for a better healthcare future.

GL: In addition, we'll build on our recent success and remained focused on further limiting the environmental impact of our business by optimizing energy consumption and reducing our carbon footprint in all our production and distribution activities.

We are aware the climate change is a fundamental issue for the healthcare of the world's population. As more CO₂ and other greenhouse gases are released into the atmosphere, global warming levels will increase, leading to the proliferation of many fatal diseases including ones that Sanofi currently combats, such as malaria and dengue fever.

When it comes to CO₂ emissions, our objective is to achieve a 20% reduction by 2020 at our industrial and R&D sites. To reach this goal, we recently signed a collaboration agreement with Schneider Electric to improve the energy performance of our manufacturing sites worldwide. As a leader in energy management, Schneider Electric will help us become more energy efficient through practical support measures – such as forecasting, performance monitoring, on-site diagnostics and efficiency improvement plans.

We also continue to improve our knowledge of and monitoring of pharmaceuticals in the environment while promoting take-back programs for the collection of unused medicines.

I think it is important to keep in mind that all these CSR initiatives and progress are anchored in our determination to act ethically and responsibly in every aspect of our business – for the Planet in the examples above, but ultimately for patients and healthcare professionals, our shareholders, our employees, and many other stakeholders.

We provide medicines and vaccines to consumers and patients all over the world, and our conduct must be above reproach. Ethics is one of the four pillars in our CSR approach because it is essential to all aspects of our business: clinical trials, relations with patient organizations, transparency about our marketing and lobbying activities, etc.

Going forward, we aspire to build on our accomplishments and do even better.

ABOUT CSR AT SANOFI

Sanofi's ambition is to improve the health of the seven billion people around the world.

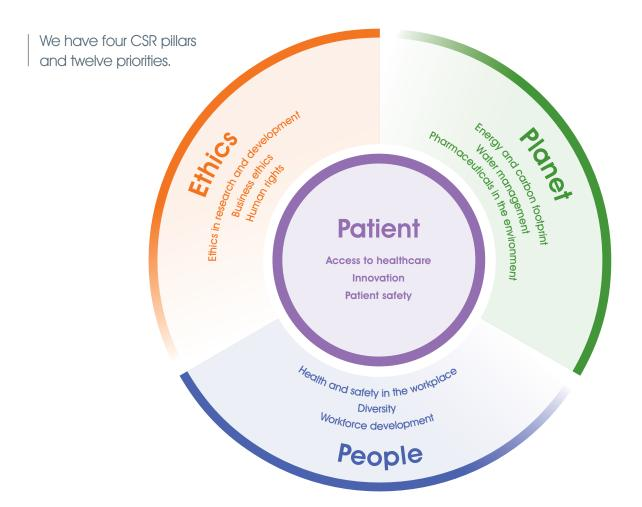
A majority of the world's population continues to have little or no access to the most basic medicines and vaccines. We believe that improving access to healthcare for as many people as possible, regardless of where they live or their ability to pay for medicines is a critical global challenge where we can make a difference. We have the expertise and the resources to do so, and our vast range of initiatives in this field speaks for itself.

We cannot meet our CSR goals alone. We work closely, every day, with a broad range of stakeholders: patients, healthcare professionals, NGOs, public health authorities, employees, investors, and many others.

In addition to improving access to healthcare, the value of our CSR-based strategy in addressing the challenges before us is manifested, for example, in how we devise innovative solutions for patients, respect ethics in clinical trials and the promotion of our

medicines, and monitor our suppliers' human rights performance. We protect our employees' health and safety while supporting their professional development, and we promote diversity among our workforce as a driver of our business performance. Preserving the Planet is essential to protect the health of people everywhere, which is why we limit our carbon footprint and use energy responsibly, and we monitor pharmaceuticals in the environment.

Each time we respond to a challenge, we also try to seize a business opportunity and mitigate risks to ultimately find solutions that improve our overall performance as a responsible corporate citizen. This approach brings benefits for us, for patients, and for many other stakeholders. As we develop pragmatic and innovative responses to the CSR challenges facing us – very often through teamwork and pooling valuable expertise within the Group – we are convinced that we also improve our business.



OUR MATERIAL ISSUES

Sanofi is committed to addressing numerous CSR challenges with a particular focus on the 12 key priorities across our pillars for action: Patient, Ethics, People, and Planet.

Determining critical CSR issues: the materiality review

To align our CSR strategy with meeting our business goals and the expectations of stakeholders, we regularly review the issues that are most material to us. Material issues are those that may have a critical impact on the business if they are not actively managed, or those that our stakeholders consider to be of utmost importance. To help us identify such issues and focus our efforts, we rely on the materiality test. The CSR Report describes the principal CSR challenges facing us today. For issues that are less material, more information may be found online in the documents located in the Download Center (http://csr.sanofi.com/downloadcenter).

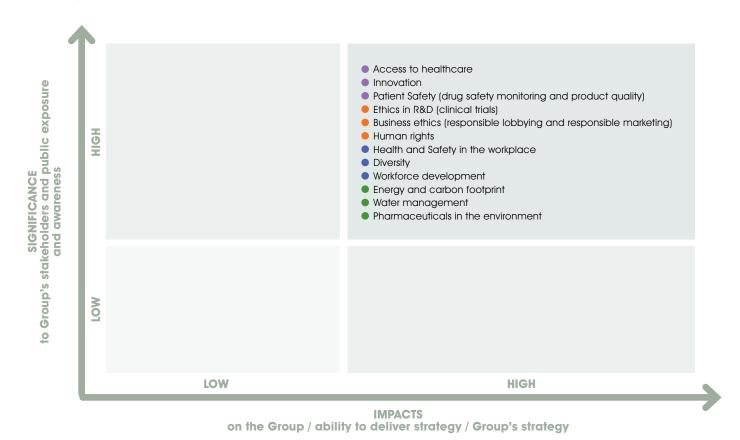
Thanks to this approach, as we organize initiatives and allocate resources, we concentrate on the issues that have the potential to impact Sanofi's business and reputation, either positively or negatively. At the same time, they provide an opportunity to create value and drive innovation, and it is up to us to successfully tap this potential.

Patient

In 2010, we undertook an in-depth materiality test, assessing CSR challenges based on their level of importance for stakeholders and their relevance to Sanofi's overall strategy. This careful analytical review allowed us to establish 12 key priorities for action over the next three years.

Since then, we have updated the materiality review each year by consulting our stakeholders, benchmarking CSR practices among international groups, and analyzing external questionnaires from non-financial rating agencies, investors, etc. We follow the method recommended by the Global Reporting Initiative Guidelines (GRI G3) and the AccountAbility Principles standard (AA1000).

Working with our stakeholders during this exercise allows us to realign our priorities as needed, to ensure they match stakeholders' expectations as closely as possible. Furthermore, their feedback enables us to identify new and increasingly important CSR issues that we must pay attention to.



People

Planet

Ethics

STAKEHOLDER RELATIONS

Engaging our stakeholders

We are committed to responding to the needs and expectations of a wide range of stakeholders, particularly those in the healthcare field. Each day representatives from all areas of Sanofi's business interact with stakeholders from many different walks of life. Our R&D and industrial activities, corporate functions, and marketing teams engage them for myriad projects through dedicated Sanofi organizations.

Very often, they ask us to provide appropriate information about the proper use of medicines as well as factual data, such as financial and extra-financial information. For example, we work with them to form collaborations in the healthcare industry and in academia, to support patient associations, and to provide humanitarian assistance. They also participate in formal discussion groups and advisory bodies: CSR committees, environmental protection groups, and local communities. We strive to constantly listen to our stakeholders, and this mutually beneficial interaction provides us with a great deal of knowledge and learning.

Stakeholder dialogue within our affiliates worldwide

Many Sanofi affiliates around the world organize their own stakeholder consultation initiatives, which provide valuable insights from different perspectives and geographical locations. They contribute to shaping a global, concerted vision of our CSR challenges. For example, with our affiliates in Algeria, Brazil, Russia and Turkey, Sanofi recently organized the analysis of materiality reviews so that we may adapt our global CSR strategy to local realities.

Stakeholder Panel in France

CSR Stakeholder Panel was set up in France in late 2011. Two meetings were held in 2012. The first aimed to identify external stakeholders' expectations regarding the CSR issues to be addressed, while the second focused on discussing the solutions implemented by Sanofi in connection with selected issues identified by the Committee.*

The Stakeholder Panel will continue to meet on a regular basis in 2013.

Related content online

<u>Download center</u>

· Our Stakeholder Engagement

^{*} This statement was reviewed by our Statutory Auditors, who expressed an assurance specifically concerning these data as part as their review of the Document de Reference, which addresses the French Grenelle II law requirement. Their assurance statement, describing the work they performed as well as their comments and conclusions, is available at the end of this report.

CSR GOVERNANCE

CSR Governance and management

The CSR Direction is responsible for managing and integrating our CSR approach at every level of the Group - locally, regionally, and globally. It coordinates major initiatives in connection with Sanofi's economic, social, and environmental responsibility across all our entities.

As a source of expertise, the CSR Direction proposes Sanofi's CSR strategy to the CEO. We organize initiatives, implement CSR practices worldwide, and promote awareness of key CSR issues both inside and outside of our business. We engage in ongoing dialogue with our stakeholders and develop action plans to address Sanofi's CSR challenges.

Two CSR networks, 100 correspondents worldwide

We rely on two distinct and complementary networks to reach all Sanofi entities and affiliates worldwide. Together, the regional and functional networks cascade our approach and gather feedback from our sites.

- · The CSR Functional Network represents all functions, including Industrial Affairs, R&D, commercial operations, HSE, Compliance, Human Resources, the Legal Department, etc. It coordinates the integration of our global CSR strategy across all Sanofi's business activities.
- The CSR Regional Network is made up of 60 correspondents from regions and countries where we operate. It implements, adapts and develops our global strategy locally and regionally.

Awareness among our workforce

To embed CSR understanding among our employees, we rely on in-house communication tools, training, and rewards and recognition. We also develop the CSR blog, our annual CSR brochure, videos, and the Sanofi CSR intranet to reach all employees. A specially designed e-learning tool allows them to master the fundamentals of CSR at their own pace.

In 2012, the CSR Direction organized the CSR Awards to recognize the most innovative projects, which were submitted from every level of our organization worldwide. High-ranking company leaders lend their support to this innovative project, which provides tangible examples of how CSR is lived out each day by our teams, and illustrates the very real benefits it brings to Sanofi and to our stakeholders. We received over 100 entries for the inaugural 2012 CSR Awards, and preparations are already underway for the 2014 event.

We organized our second convention for the CSR correspondents in June 2012. This annual meeting has rapidly become a tradition. Not only does it strengthen our CSR networks, but it also provides a forum where regional and functional correspondents can exchange information and learn from one another.



2012 CSR AWARDS

9 WINNING PROJECTS

2 WINNING TEAMS PER CSR PILLAR: PATIENT. ETHICS, PEOPLE, PLANET

1 GRAND PRIX



Related content online

Download center

· 2012 Internal Sanofi CSR Awards factsheet

Patient

Ethics

People Planet

Our CSR Performance

POLICIES & MANAGEMENT SYSTEMS

Our CSR approach relies on internal policies and tailored management systems that make it possible to integrate the approach across all Sanofi entities.

Policies

Sanofi has developed codes, charters, directives, and guidelines to support and structure our work. While they integrate external standards and legislation that apply to our activities, they are often designed to exceed compliance with regulatory and other requirements by setting even higher standards for ourselves.

As an essential component of our CSR approach, transparency contributes to building trust with our stakeholders, and most importantly, with patients. Our Transparency Policy, introduced in late 2011 and rolled out worldwide in 2012, covers the disclosure of payments to healthcare professionals and organizations, the disclosure of donations to patient associations in specific regions, and access to our clinical trials and publications data. It is one of several transparency initiatives within Sanofi.

Related content online

Download center

- · Code of Ethics
- · Sanofi Anti-Bribery Policy
- · Health Safety and Environmental Management System factsheet
- Quality Management System factsheet
- · Compliance factsheet
- · Internal Audit & Control factsheet
- · Risk Management factsheet
- · Positions on CSR Topics factsheet

Management systems

We adopt specific procedures to ensure that all Sanofi employees uphold the policies we have committed to follow. We rely on solid management systems to establish a framework for monitoring the full integration of policies and standards at every level of the Group.

Because managing risks to our reputation is also essential to the viability of our business activity, we have created a dedicated team to address this need. The Sanofi Risk Management team reports to the Senior Vice President of CSR, who is also co-chairman of the Group Risk Committee. Its role is to assist Sanofi's Executive Committee in fulfilling its responsibility with respect to risk management and implementing an enterprise risk management framework.

THE SANOFI CODE OF ETHICS HAS BEEN TRANSLATED INTO

MORE THAN **85,000** EMPLOYEES IN OVER **80** COUNTRIES HAD RECEIVED TRAINING ON OUR CODE OF ETHICS.

Our CSR-related management systems govern six areas that are critical to the viability of our business.

Management system	Role
Quality	Protect patient safety by implementing a quality management system designed to guarantee the quality of all Sanofi products and oversee compliance with pharmaceutical regulatory requirements across all R&D programs and for our affiliates' promotional activities
HSE	Protect health and safety of each employee, develop and utilize safe industrial processes, and limit the environmental impact of the Group's activities
Compliance	Develop processes to instill ethical values and clear standards of compliant behavior
Drug safety monitoring (Pharmacovigilance)	Ensure patient safety by constantly evaluating and monitoring risks associated with the use of our products and seeking to optimize the benefit/risk profile of our medicines and vaccines during their entire life cycle
Internal audit & control	Provide reasonable assurance to Sanofi's senior management on the level of control over operations, seeking to optimize operational efficiency and compliance with internal and external standards and requirements
Risk	Identify, assess and proactively manage risks in our activities

Introduction Patient Ethics People Planet

Our CSR Performance

EXTERNAL RECOGNITION

External recognition for Sanofi's performance

In recognition of our CSR and sustainability performance, we were included on the most recognized global CSR indices in 2012.



Sanofi was listed on the DJSI (Dow Jones Sustainability World Index) for the 6th consecutive year.





We have been listed on the FTSE4Good and Ethibel Sustainability Excellence Indices for several years.





We have been included on the newly launched Vigeo Europe 120 and Vigeo France 20 indices.



We are one of the top 3 companies listed by the 2012 Access to Medicine Index.

www.accesstomedicineindex.org



Sanofi reached a 93B score (93/100 for disclosure and B (A-E) for performance.

Sanofi is listed in the France SBF250 Carbon Disclosure Leadership Index.

In addition to these global listings, Sanofi received 25 awards in 15 countries from local organizations. The list of these awards is available in the Download center.

Related content online

Download center

- · 2012 External CSR Awards Received factsheet
- · Memberships and Collaborations factsheet

12

Introduction Patient Ethics People Planet Our CSR Performance

IN THIS SECTION Access to healthcare

> Innovation 26 30 Patient safety

SANOFI'S CONTRIBUTION TO WHO PARTNERSHIP TO FIGHT NEGLECTED TROPICAL DISEASES:

MILLION FROM 2001 TO 2016

MILLION INVESTED IN R&D TO FIGHT MALARIA, TUBERCULOSIS AND LEISHMANIASIS IN 2012

OVER

ACCESS TO HEALTHCARE PROGRAMS BENEFITTED

MILLION PEOPLE WORLDWIDE IN 2012

Marco, Patient, Venezuela.

As we seek to improve the health of all seven billion people around the world, we focus on patients and their needs. We rely on innovation to increase access to healthcare, ensure patient safety and anticipate tomorrow's challenges.

CHALLENGE

Ensuring healthcare for all is one of the most pressing challenges facing society today, especially considering that approximately one-third of the global population does not have access to essential medicines and vaccines.

Yet access to healthcare is a complex issue, one the pharmaceutical industry cannot tackle alone, which requires the participation and cooperation of numerous and diverse stakeholders with complementary responsibilities and capabilities.

Facilitating access to healthcare involves addressing many challenges

In most situations where access to healthcare is insufficient, the primary barriers are inadequate distribution channels, a lack of healthcare personnel, insufficient diagnostic capabilities, and a general lack of public health infrastructure. The role the pharmaceutical industry can play in such situations often consists of long-term development aid programs, campaigns to raise awareness, and training for healthcare professionals.

When access to healthcare is limited by the cost of treatment or the lack of available appropriate treatments, then pharmaceutical companies can be more directly involved by:

- · Developing solutions that are better suited to patients' needs
- · Adapting the company's commercial offerings to economic conditions
- Supporting the production of generic versions of its own products, including by manufacturing them
- · Contributing to innovative strategies and programs that improve health outcomes beyond access to medicines, such as access to prevention, diagnosis and follow-up, especially when it comes to chronic diseases (e.g., cancer, diabetes, mental illnesses).



STRATEGIC APPROACH

Sanofi believes that enabling individuals to assert their right to health means facilitating access to quality medicines and vaccines to benefit as many patients as possible, whether they live in developing, emerging or developed countries.

We consider that access to healthcare is not only a matter of the patient having access to affordable medicines and vaccines, but of having the opportunity to benefit from disease prevention and to receive comprehensive care, from diagnosis to treatment.

Our perspective

We are committed to doing everything in our power to support governments and other stakeholders' efforts to reduce the barriers to access to healthcare for all. For this reason, we design initiatives to address major public health priorities, while supporting an economically viable business model that places patients and their needs at the center of our concerns.

In response to today's challenges, we develop three types of programs:

- R&D and innovation
- Product solutions
- Capability building

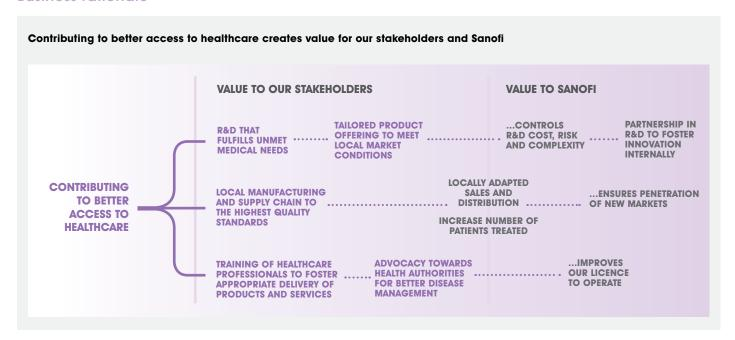
Our three types of programs Engage in to patients' needs Ensuring appropriate product registration, improving supply chain Ensuring that quality medicines and vaccines are affordable for all (differentiated pricing, generics, etc) Promotion of proper usage PABILITY-Access to care, Technology encompassing prevention, transfer diagnosis and treatment Contributing to disease awareness, healthcare professional training, education, prevention

Related content online

Download center

- · Access to Healthcare and Innovation Position Paper
- · Collaborative Efforts to Promote Access to Healthcare factsheet

Business rationale





Visit by C. Viehbacher to Chad. April, 2012. Care of sleeping sickness.



The most effective way we, in the healthcare industry, can have an impact is by finding means to achieve the combined goals of improving access to medicines and improving access to quality healthcare. At the same time, we need to build a sustainable business to be able to invest in delivering innovative solutions for those in need."

Christopher A. Viehbacher, CEO

Our response

We resolutely believe that when it comes to ensuring access to healthcare, one size does not fit all, which is why our response to this challenge takes many forms.

For the most disadvantaged patients



A dedicated Access to Medicines department

To promote access to healthcare for the neediest patients in resource-poor countries, Sanofi has created a dedicated department called Access to Medicines (ATM). ATM focuses on disease areas where we have decades

of experience based on our portfolio of medicines: malaria, tuberculosis, Neglected Tropical Diseases (sleeping sickness, leishmaniasis, Chagas disease, Buruli ulcer), epilepsy and mental disorders.

Our ATM department has developed a holistic approach to disease management that encompasses:

- Tiered pricing to help ensure medicines are affordable for all. Medicines are sold at market prices in developed countries and to the private sector in developing countries. For the public sector and non-governmental organizations, they are sold using tiered pricing schemes, which may reach "no profit - no loss" levels.
- Information and education programs for all links in the health chain. We provide tools to help train healthcare professionals, inform communities and educate patients on prevention, diagnosis and treatment. Through our partnerships, these tools are available to governments and organizations that are active in the field.
- R&D designed to meet future needs. Sanofi R&D's dedicated infectious diseases unit conducts research on multi-resistant bacterial infections as well as on malaria, tuberculosis and Neglected Tropical Diseases.
- Partnerships and collaborations for success in the field. To respond to public health challenges in developing countries, we increase our chances of success by soliciting valuable expertise to complement our own.



The Sanofi Espoir Foundation

The Sanofi Espoir Foundation was created in 2010 with the ambition of bolstering Sanofi's commitment to international solidarity, and bringing it to the fore as an integral part of our CSR strategy. With a budget of €33.7

million over five years, the Foundation has a clear-cut agenda aimed at reducing healthcare inequalities among the world's poorest communities by building sustainable partnerships and collaborations to meet the basic needs of prevention, training and access to care in three key areas:

- · The fight against childhood cancer
- · The fight against maternal and neonatal mortality
- Facilitating access to healthcare to the most vulnerable patients

Related content online

Download center

- · Access to Medicines Brochure
- · Malaria factsheet
- Tropical Diseases factsheet
- · Tuberculosis factsheet
- · Epilepsy and Mental Illness factsheet
- · List of Access to Medicines Direction Programs 2012 factsheet
- · Employee Volunteering factsheet Sanofi Espoir Foundation Website

Sanofi Espoir activity Reports





Mother waiting to have her child vaccinated by a health worker - Ethiopia.

Providing solutions for patients



Sanofi's approach to chronic diseases and conditions

Based on the health needs of each country, Sanofi's diversified portfolio includes over 400 products to address infectious and chronic diseases

Diabetes, cancer and heart disease are on their way to becoming the leading causes of death and disability worldwide due to multiple factors: the aging of the population, increased urbanization, and globalization of the Western lifestyle. In light of this trend, Sanofi considers access to healthcare for chronic diseases and conditions a key priority today. This is because, first, patients' needs in this area are growing, and second, because chronic diseases may represent an even greater obstacle to global development than do infectious diseases. Patients who live with a chronic condition must receive treatment for their entire lifetime, and they require sustainable access to healthcare, from prevention to treatment.

Through Sanofi's specialized business units devoted to oncology, diabetes, cardiovascular diseases and multiple sclerosis, we organize a number of initiatives to address a broad range of access to healthcare issues in the field of chronic diseases and conditions. We seek to provide solutions for both general and specific needs at the global, regional and local level.

We believe that appropriate intellectual property protection is critical for innovation and does not represent a major obstacle to access to our products. Indeed, only about 10% of our products are protected by patent rights which, if effectively enforced, would prevent other companies from manufacturing, using and/or selling generic version of these products.

Our chronic disease initiatives focus on:

- R&D programs designed to provide effective and adapted solutions for all patients
- Information and education programs to help train healthcare professionals, inform communities and educate patients, from prevention to treatment
- Adapted pricing schemes and access programs in partnership with local healthcare communities and authorities
- Innovative programs to improve health outcomes

Related content online

Download center

· List of Access to Healthcare Programs developed by our Affiliates factsheet

Related content online



Worldwide, more than 366 million people are currently living with diabetes. Building upon its century-long history in this field, Sanofi is committed to improving global diabetes management through its integrated offering of treatments, medical devices and services.



Access to our vaccines

Vaccines save millions of lives each year. However, at least two million children under age five still each year die due to diseases that vaccines can prevent.* The vision of Sanofi Pasteur, our vaccines branch, is a world in which no one suffers or dies from a vaccine-preventable disease. We play a

critical role in improving public health by contributing to making vaccines accessible to as many people as possible.

Sanofi Pasteur takes a comprehensive approach encompassing:

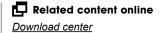
- Participation in one of the most ambitious public health projects. Sanofi Pasteur is a longstanding corporate partner of the Global Polio Eradication Initiative (GPEI), launched in 1988 and spearheaded by the WHO, UNICEF, Rotary International and the US Centers for Disease Control and Prevention.
- A differentiated pricing policy for vaccines. Sanofi Pasteur has been a partner in the Global Alliance for Vaccination and Immunization (GAVI) since it was launched in 2000 by the Bill & Melinda Gates Foundation, the World Bank, the WHO, UNICEF and vaccine manufacturers.
- Training and information adapted to all stakeholders in the healthcare pyramid. We promote vaccination specifically targeting the needs of the poorest populations through the development of immunization-capacity building at local level.
- Ongoing research to develop vaccines that are suited to patients' needs.



Expanding our offer of quality and affordable products via generics Generic drugs are a vital part of establishing a balance in healthcare systems, from a financial standpoint and to promote access to care. For several years, Sanofi has adopted an approach based on the development of our generic portfolio (including auto-generics) and strategic acquisitions

to reinforce our presence in the generics market as we continuously expand our activity through targeted regional approaches.

- We have further strengthened our European platform under the Zentiva affiliate, which conducts Sanofi's generics activity for France, Germany, Italy, Switzerland, Portugal and the UK, as well as Russia and Turkey.
- Sanofi has registered and launched many generics in various markets through the Zentiva affiliate.
- In May 2012, we entered into an agreement with Medreich India Ltd., under which Sanofi is to acquire the rights to a line of that company's generic products. Medreich products are well established and will allow Sanofi to expand in Nigeria and other sub-Saharan countries our portfolio of quality generic products at affordable prices in key therapeutic areas such as anti-infectives, pain and antiinflammatory, anti-malarial and vitamin products.
- In October 2012, Sanofi signed an agreement to acquire Genfar S.A., a Colombian pharmaceutical company that is a major player in Colombia and other countries in Latin America. Genfar is the second-largest generics manufacturer in Colombia by sales, and the leader by volumes sold. Together with the previous acquisition of Medley, a leading generics company in Brazil, this reinforces our position in Latin America.



Access to Vaccines factsheet



Polio vaccination in Africa.



Genzyme: specialized in rare diseases

Through Genzyme, a Sanofi company, we are able to address the unique needs of patients living with rare diseases in both developed and developing countries. Rare diseases are increasingly recognized by health authorities as a public health concern given the lack of awareness and

treatment options. They are often very serious, chronic, and in many instances may be life threatening. Nearly 7,000 such diseases have been reported worldwide, and new ones are reported on a regular basis. Some 80% of these are inherited diseases.*

Rare diseases can have a devastating effect on patients and families alike. The medicines used to treat such diseases are known as orphan drugs. They are a critical part of the Sanofi portfolio for both existing products and new product development.

Genzyme focuses its approach on:

- · Educating physicians, payers, and other stakeholders on rare diseases to help accelerate the proper diagnosis and encourage early treatment
- Providing treatment to patients who meet serious medical criteria where coverage is not available
- Helping countries establish sustainable health care systems
- · Working with national health services and private insurers to establish coverage for products

Partnering with patient associations, supporting patients and their families One of the ways that Sanofi translates this commitment towards access to healthcare into reality is by partnering with patient associations all over the world on mutual priorities that benefit patients. We are committed to foster an open dialogue, to listen, to learn and to act to meet patients' needs in order to:

· Find better healthcare solutions for patients

- Take into account and respond to the broader needs of patients and their families/loved ones throughout the patient's journey
- Help advocates work together and voice their opinions to ensure patients' interests and appropriate access remain at the forefront of our healthcare systems



Maryze, Patient, Netherlands.

Related content online

Download center

- · Discovering and Treating Rare Diseases factsheet
- · Partnering with Patient Associations factsheet
- · List of Patient Associations Supported by Sanofi factsheet

ACHIEVEMENTS

Over 230 access to healthcare programs in 2012

Sanofi conducted more than 230 Access to Healthcare programs worldwide in 2012. Including international programs that are vast in scope as well as modest initiatives designed to meet very specific local needs. Across our organization, we take an adaptable, highly integrated approach to improving access to healthcare.

Breakdown of our programs:

43% were developed by our dedicated Access to Medicines department, the Sanofi Espoir Foundation, and Sanofi corporate teams including Sanofi Pasteur (1)

57% were developed at country level by our affiliates (2)

Our programs were organized in more than 65 countries across the globe, primarily in developing countries but also in developed countries, where all communities do not have access to healthcare.

Related content online

Download center

- (1) List of Access to Medicines Direction Programs factsheet
- (1) Collaborative Efforts to Promote Access to Healthcare factsheet
- (1) Access to Vaccines factsheet
- (2) List of Access to Healthcare Programs developed by our Affiliates factsheet
- (1) Sanofi Espoir Foundation Website

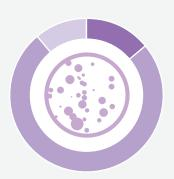
AN ESTIMATED PEOPLE BENEFITTED **FROM OVER PROGRAMS**

ABOUT PROFESSIONALS received training

OVER MILLION PATIENTS received treatment or disease selfmanagement training

OVFR MILLION INDIVIDUALS were targeted by awareness campaigns

Distribution of our programs



By type of disease

19%

INFECTIOUS

66%

CHRONIC DISEASES AND CONDITIONS

15%

OTHER

(including both infectious and chronic, and child and maternal health)



By type of program

R&D AND PRODUCT SOLUTIONS

75%

CAPABILITY BUILDING

■ 11% COMBINED



By geographic location

16%

EUROPE & NORTH AMERICA (US and Canada)

84%

OTHER REGIONS (Asign-Pacific, Latin America, Africa, Middle East, Japan)

Our CSR Performance

ACCESS TO HEALTHCARE



INVESTED IN RESEARCH AND DEVELOPMENT TO FIGHT MALARIA, TUBERCULOSIS AND LEISHMANIASIS

Investments and major partnerships

In 2012, as in 2011, about €6 million were invested in programs coordinated by our dedicated ATM department.

Thanks to our tiered pricing policy, through which our antimalarial drug Coarsucam / Artesunate-Amodiaquine Winthrop (ASAQ Winthrop®) is made available in malaria endemic countries at differentiated prices, 73 million units of ASAQ were sold in 2012, over 95% on a "no profit – no loss" basis (compared to 51.4 million units in 2011).

MILLION MALARIA ATTACKS

An interactive diabetes training program for African healthcare professionals

In 2012, more than 1,500 African healthcare professionals in 23 countries were trained each month in primary care for diabetic patients thanks to the e-Diabete program, which aims to improve diabetes diagnosis and treatment in Africa. Participants watch monthly interactive courses taught in French and English by international diabetes experts, and they can download free courses via the website www.e-diabete.org.



Our partnerships and collaborations

In 2011 we renewed our partnership with the WHO to fight NTDs. For the period 2001-2016, we committed to invest U.S.\$75 million, or U.S.\$5 million annually.

On January 30, 2012, we signed the London Declaration on NTDs alongside public and private partners with the explicit goal of eliminating 10 NTDs by 2020. We also joined a partnership to help eliminate lymphatic filariasis, committing to provide 120 million Sanofi-produced DEC (diethylcarbamazine citrate) tablets to the WHO free of charge over a two-year period through 2014, which represents treatment for 30 million people.

Since we launched our collaboration with the WHO in 2001 to combat sleeping sickness, over 20 million people have undergone screening and over 170,000 patients have been treated for this disease, which is fatal if untreated. Reported new cases fell from 30,000 in 2001 to under 7,200 in 2010.

Sanofi is one of the founding members of the WIPO Re:Search (World Intellectual Property Organization) alongside partners in the private and public sectors. In its first year of existence, the consortium's membership more than doubled, going from 30 to 61. Already it has led to 11 research collaborations, with many others in the works. Through these partnerships we share valuable intellectual property and expertise to enable faster development of more effective treatments in NTDs.

Our CEO, Christopher A. Viehbacher, is the **Co-Chairman** of the Gates CEO Round Table, and the Chairman of the CEO Round Table on Cancer. Sanofi is a member of the Healthy Living Charter of the World Economic Forum (http://www.weforum.org/issues/healthy-living) and a supporter of the NCD alliance (http://www.ncdalliance.org/)

TO TREAT **30 MILLION** PEOPLE, HELPING TO ELIMINATE LYMPHATIC FILARIASIS

Related content online

Download center

Collaborative Efforts to Promote Access to Healthcare factsheet

Sanofi Espoir Foundation

€33.7 million over five years allocated to responding to humanitarian emergencies and to developing more long-term access to healthcare programs

In 2012, the Foundation helped coordinate 60 development aid programs in 40 beneficiary countries. In addition, humanitarian emergency actions were implemented in eight countries (Haiti, Syria, Chad, Niger, Mali, Cameroon, Senegal and Burkina Faso).

Related content online

Download center

· Employee Volunteering factsheet



Fighting leishmaniasis in Brazil with the Oswaldo Cruz Foundation

Donations

212,000 boxes of drugs and more than 645,000 doses of vaccine were donated in 2012, for an estimated value of €12 million. These donations have supported the medical care of 2.2 million people in 31 countries, including 26 emerging or developing countries. In addition, in 2012, a total of 66,400 boxes of drugs were donated through Genzyme programs on rare diseases, for an estimated value of €59.3 million.

FOR THE FUTURE

- · Continue to include more beneficiaries in our many and diverse Access to Healthcare programs
- · Enhance the country coverage of our programs worldwide
- Strengthen our presence in emerging markets by responding to local health needs through sales of our products

HIGHLIGHTS

Mental health programs

Epilepsy and mental disorders affect the same proportion of people in industrialized countries and in resource-poor countries*. Although effective and affordable drugs exist, most patients in developing countries do not receive appropriate healthcare, due largely to stigmatization and prejudices that prevent them from seeking appropriate assistance. Sanofi's ATM Department has developed programs designed to inform primary healthcare providers about epilepsy and mental disorders, fight stigma through community organizations, and facilitate access to adapted and affordable medicines.

Improving access to mental healthcare in Mauritania

In Mauritania, a 2005 study in the capital city of Nouakchott revealed that 34% of the population had at least one mental disorder. However, in this country of three million inhabitants, very few mental health clinics are available. In October 2008, Sanofi launched a pilot program focusing on schizophrenia in Nouadhibou, the economic capital of the country. Since then, 37 healthcare professionals have been trained, and outpatient facilities have opened in seven centers. We have also implemented a differentiated pricing policy in an effort to help make affordable antipsychotics available to patients. Since the start of this program, 452 patients with schizophrenia (of a total estimated population of 1,000 patients with schizophrenia in Nouadhibou) have taken part in the program. The treatment gap (i.e., the number of people who need treatment but do not receive it) has gone from 93% in May 2009 to 48% in December 2012 - an improvement of 48% in 3.5 years. Following these results, the program was extended to other provinces of Mauritania and now includes other major mental disorders and epilepsy, in addition to schizophrenia.



Santé mentale : (WHO source, media center fact sheet no 220, September 2010 - Epilepsie (WHO source, media center fact sheet no 999, October 2012

AllStar™: a state-of-the-art insulin pen for patients in emerging markets



To meet the needs of patients in emerging markets and improve access to innovative yet affordable devices, in 2012 Sanofi India Limited launched the first re-usable insulin pen manufactured at one of our manufacturing sites in India.

The AllStar™ re-usable pen is indicated for patients already using products in Sanofi's insulin portfolio as well as those who are starting to take insulin for the first time. It supports physicians in early initiation of insulin therapy for better glycemic control and enhanced therapeutic outcomes. Featuring a sleek design and easy-to-use yet sophisticated technology, AllStar™ combines convenience and affordability. It conforms to the International Organization for Standardization (ISO) standards and is equipped with new features.

Close to 63 million people in India have diabetes. This made-in-India re-usable insulin pen is the result of three years of exemplary teamwork to develop a device to match needs in India as well as other emerging markets where we plan to make AllStar™ available.

Sanofi has long been at the forefront of diabetes research and development. The AllStar™ pen demonstrates our focus on innovation in diabetes and our commitment to help provide access to healthcare in emerging markets by taking a regionalized approach to finding solutions that are adapted to local market needs.

The Alcance program in Brazil

The Alcance Program aims to provide educational services and expand access to diabetes treatment primarily for the middle/low tier of patients, which make up 29.3% and 14% of Brazil's population, respectively. The initiative was developed to address a situation where access to medicines is directly tied to purchasing power, since Brazil is an out-ofpocket market and patients have to cover their own treatment expenses.

Through an in-depth analysis of the local diabetes market, we determined that a one-off discount on our products does not increase patients' access, as the total cost of diabetes treatment would still remain too high to bear individually. Patients require more than just insulin; their medical expenses may also include monitoring devices, strips, needles, anti-diabetic oral drugs and other medicines to control cholesterol and hypertension. Designed to meet this challenge, Alcance addresses the full range of products and services for diabetes therapy.

The Alcance Program was developed through collaboration between Sanofi and a chain of accredited pharmacies and other companies, which offer special conditions for a broad range of products and services. This program was launched nationwide in November 2010 and currently has more than 12,500 active patients enrolled, representing almost 50% of all new patients starting on Lantus in 2012.

Much more than a tiered pricing program, Alcance illustrates the importance of taking into account the full treatment environment and establishing solid relationships with multiple stakeholders to help provide sustainable and long-term access to healthcare for patients.



"Giving Life a Chance" program for breast cancer patients in Russia



RUSSIA

"GIVING LIFE A CHANCE" RECOGNIZED AS THE **BEST SOCIAL PROJECT** IN RUSSIA

Of all cancers affecting women in Russia, breast cancer has the highest mortality rate. The survival rate of women with breast cancer is far below that observed in other developed countries. Only a limited number of patients receive appropriate treatment, due to a lack of financing, among other reasons.

Sanofi Russia takes part in awareness campaigns and support programs for breast cancer patients in cooperation with leading Russian cancer institutes and clinics. Traditional communication channels and social media are used to spread the word, with high-impact messages such as "Each day in Russia, 47 children lose their mothers to breast cancer."

Sanofi is a member of a non-profit partnership that cooperates with Avon's charity walk. At the "Together Against Breast Cancer" event in May 2012, 700 women were screened and 120 were identified as requiring further examinations. Also in 2012, over 3,000 breast cancer patients from 67 Russian cities gained access to quality treatment meeting international standards. The project's goal for 2013 is to increase the number of newlytreated patients to 3,500.

In December 2012, the "Giving Life a Chance" campaign was recognized as the best social project in Russia by two Russian ministries and several international organizations.



Sanofi Patient Connection™ in the US

Sanofi US has embarked on a cutting edge program that includes not only reimbursement support and patient assistance, but also provides patients with access to additional services and resources. An integration of several once separate programs, Sanofi Patient Connection™ was launched in January 2012 to provide tailored access solutions to patients. It also gives patients the ability to find alternative resources to help them better deal with their illnesses. In 2012 the new platform assisted over 203,000 patients and supported over 71,000 healthcare providers.

Sanofi Patient Connection™ provides three main types of patient support:

Reimbursement Connection - helps patients to determine if they qualify for a benefit with reimbursement services.

Patient Assistance Connection – through company product donations to the Sanofi Foundation for North America, provides free prescription drugs to patients who meet established eligibility criteria

Resource Connection – helping patients to identify additional resources and support such as co-pay assistance, support groups, transportation, etc.

Sanofi Patient Connection™ currently supports over 25 products across all Sanofi businesses in the US.

OVER THE SANOFI PATIENT CONNECTION™ **PROGRAM**

Related content online



In this video, Sue describes how she benefitted from the U.S. Patient Connection program.



CHALLENGE

The pharmaceutical industry is one of the business sectors most impacted by rapid changes in an ever more global world – with new demographic trends, growing healthcare reforms, and increasing demands for a strong discovery and R&D platform. Sanofi relies on innovation as the best way to address these many areas of change while continuing to develop safe and effective medicines designed to improve the lives of patients everywhere.

STRATEGIC APPROACH

Innovation is a powerful way to reach our goal of providing patients with solutions for unmet therapeutic needs. In addition to driving drug discovery and development, it brings numerous benefits to Sanofi so that we can:

- · Take advantage of recent advances in medical and scientific research through collaborations between our own R&D teams, top-notch scientists and cutting-edge research organizations
- · Optimize skills within networks of scientific excellence
- Develop new solutions for patients for example, to improve adherence to treatment regimens
- Seize opportunities to promote health awareness and educate the public about diseases and conditions
- · Adjust to new reimbursement policies that impact the affordability of medicines for patients

At the same time, innovation is essential to other aspects of Sanofi's business, such as finding ways to continuously improve our manufacturing processes, adapt to the needs of emerging markets, and better serve an aging population of individuals who are living longer and healthier lives. We seek to address the needs of our customers in emerging countries as well as more mature markets.

Organizing innovation

To channel the impetus provided by innovation into an organized approach, we have dedicated management structures within R&D, Industrial Affairs and our commercial operations. Across all our management structures, our goal is to provide solutions for patients with a benefit demonstrated through outcomes and to go beyond simply delivering products.

In R&D, our "open innovation" strategy is based on business decentralization. Our drivers are medical value, operational effectiveness and top-quality science as we concentrate on:

- Creating an efficient global R&D organization by maximizing synergies and convergence around a hub model, leveraging economies of scale, and improving our R&D cost structure
- Focusing on high-value projects, including through early-stage portfolio prioritization based on medical value and translational medicine, which aims to match compounds to the patients they will benefit most by putting human disease at the forefront of drug discovery

· Establishing new models of innovation outside the company by optimizing external opportunities and partnerships while developing creative and adapted models with collaborators across the healthcare ecosystem

Sanofi's Industrial Development and Innovation Department acts as interface between R&D and industrial processes to improve the dynamics of product life cycle management thanks to process and technology innovations for medicines and medical devices.

Our patient-centered solution network designs initiatives that encourage the development of solutions to improve patients' day-to-day lives and the care they receive.

ACHIEVEMENTS

In R&D

In our portfolio

64 New Molecular Entity (NME) projects and vaccine candidates

in clinical development

17 NME projects or vaccine candidates are in Phase III studies or have been submitted to the health authorities for potential marketing approval

31 NME projects are being developed in collaborations

SANOFI'S EXPENSES IN R&D AMOUNTED TO

4,922 MILLION IN 2012 THE R&D/SALES RATIO WAS 14.1% IN 2012

Key regulatory achievements in the last 12 months as of February 2013

Six new drugs and vaccines submitted
Aubagio® (EU)
Lyxumia® (U.S.)²
Lemtrada™ (U.S. and EU)
Fluzone® Quadrivalent IM (U.S.)
Hexavalent paediatric vaccine (EU)

^{1.} Zaltrap® was approved in EU on Feb 1, 2013

^{2.} Lyxumia® was approved in EU on Feb 1, 2013 and FDA file acceptance is expected in Q1 2013

^{3.} Kynamro™ was approved in the U.S. on Jan 29, 2013

In industrial affairs

Fostering a culture of innovation

Sanofi's Industrial Affairs Innovation Awards celebrate our most promising projects each year. In 2012, the industrial activities of Genzyme and Merial joined the competition alongside Sanofi and Sanofi Pasteur. A total of 396 applications were received from teams in 36 countries. The jury selected the 30 best projects and one award winner was chosen in each of six categories: enhancing patient centricity, accurate industrial performance, improving our industrial efficiency, high-tech challenges, replicating good ideas, and entrepreneurship. Some examples of winning ideas included a project focused on reducing production time and boosting industrial agility; one aimed at optimizing the manufacturing processes of Lovenox®; and using dronedarone (Multaq® active ingredient) to tackle leishmaniasis. During the awards ceremony, posters were presented featuring the 30 shortlisted projects. As a follow-up to the awards, Sanofi is organizing road shows in many countries, starting with Brazil, the US, and China in 2012. These events provide a forum to share good ideas and strengthen our industrial performance.

Science and Technology Prize

Sanofi received the Pierre Potier Science and Technology Prize in 2012 in the sustainability category. This award recognizes an innovative artemisinin production process that helps to preserve biodiversity. Artemisinin is an active ingredient in a Sanofi malaria drug.

Related content online

Download center

· Malaria factsheet

FOR THE FUTURE

- Pursue our "open innovation" strategy in R&D with an emphasis on translational medicine and constantly seeking new sources of innovation
- Continue to focus on developing innovative industrial processes designed to benefit both the patient and our economic performance
- Motivate all our teams to adopt an innovation mindset to devise new solutions aimed at facilitating the everyday lives of patients and their families

Innovative solutions for the patient

Sanofi's wide range of solutions for the patient has been designed to meet different needs:

- Educating patients to better understand their disease, such as a website for teenagers with type 1 diabetes, www.t1dstars.com.
- Raising awareness about the importance of treatment and prevention, such as an easy to use web-based solution assisting healthcare providers in improving vaccine compliance in the United States.
- Increasing patient benefit through improved compliance and helping to ensure the proper use of medicines, such as an application for smartphones and computers developed to support the proper use of Multaq®.
- Bringing comfort and assurance to patients' daily lives, such as AllStar™, a state-of-the-art reusable insulin pen that combines ease of use and affordability. AllStar™ was launched in October 2012 in India, and by the end of the year more than 8,000 patients had initiated insulin treatment with this device.
- Developing sustainable collaborations with healthcare professionals, such as the Care Companion for patients with breast, prostate and colorectal cancer. This personalized online tool empowers patient/physician interactions by streamlining communication and information between hospital teams, physicians and patients.

Related content online

Download center

· Innovative Solutions Developed at Sanofi factsheet

HIGHLIGHTS

An example of translational medicine: Anti-PCSK9 monoclonal antibody in development

The discovery of PCSK9 protein's involvement in hypercholesterolemia (an excess of cholesterol in the blood) perfectly illustrates the transfer of knowledge from the patient's bedside to the lab bench, leading to the development of a new treatment.

In 2003, a patient at Necker Hospital in Paris was diagnosed with severe hypercholesterolemia, and a genetic analysis revealed he had a hyperactive PCSK9 gene. The same year, in Dallas, Texas (US), a genetic study of 300 patients with very low serum cholesterol levels showed a PCSK9 protein deficiency. PCSK9 was thus identified as a novel pathway to potentially achieve lower cholesterol levels.

Keeping cholesterol levels under control is one of the keys to preventing heart attacks and lowering the risk of cardiovascular disease, a leading cause of death worldwide.

Sanofi's anti-PCSK9 antibody, Alirocumab, may address an unmet medical need among certain people with high cholesterol since, despite available therapies, many patients are still not able to reduce their cholesterol to target levels. The anti-PCSK9 monoclonal antibody under development, which utilizes Regeneron's VelocImmune® innovative technology, is a novel, fully human, subcutaneously administered monoclonal antibody. Sanofi has set up a Phase 3 clinical program called ODYSSEY that has enrolled 22,000 patients receiving anti-PCSK9 antibody.

A doubly smart label added to insulin product packaging

Sanofi has added a label (QR code) on packaging of our Lantus® and Apidra® insulin products, which leads patients and caregivers to an educational video showing how to inject insulin using the Solostar® pen. After scanning the code via a smartphone (eliminating the need to type a URL into a computer or call a number), patients reach the video presentation of injection instructions. The video gives visual and audio, step-by-step instructions in Arabic, English, Hebrew, and Russian.

This high-tech solution, provided free of charge, enables patients to easily acquire knowledge designed to help them to use our product safely and confidently. We believe this new label may generate cost savings because we anticipate that fewer pens will be damaged due to inappropriate use, and patients will be more relaxed and confident about using our insulin Solostar® pen.

Connecting nurses and a new innovation award

Nurses today are the backbone of most health care systems and they are highly trained to provide the best possible care for their patients. In 2011, Sanofi joined the Connecting Nurses collaboration with four of the leading international nurse associations to provide a forum for nurses from around the world to share their ideas, advice and innovations. The platform allows nurses to access, download and adapt information about patient support, education and disease awareness and best practices. Since its inception, the website has grown in popularity, with over 40,000 connections by users in 130 countries.

Patients benefit from nurses' patient education skills and the time they devote to sharing knowledge about diseases and treatments. The Connecting Nurses community also shares useful education

web links with their patients through the "Information Shareapy" platform, a professional resource community coordinated in collaboration with nursing organizations.

Building on this success, Sanofi created the first Nurse Practice Innovation Award, receiving over 100 submissions in 2012. An independent jury of nurses selected the 20 most promising initiatives for patients and nurses. Some of the winning ideas included home care nursing, care for orphans with HIV in Africa, podcasts on disease awareness and tele-health programs for the elderly in Asia, programs on advanced nurse practice in Europe, and projects to support pregnant teenagers in the US. The Connecting Nurses project received the Sanofi CSR Patient Award in 2012.

PATIENT SAFETY - Drug safety monitoring

CHALLENGE

All medicines have potential risks as well as benefits. As a healthcare company, it is our responsibility to identify, evaluate and mitigate safety concerns as well as to guarantee that the overall benefits of our products outweigh the risks. In addition, Sanofi teams in charge of drug safety monitoring seek to optimize the benefit/risk profile of our medicines and vaccines during their entire life cycle.

STRATEGIC APPROACH

The Sanofi Global Pharmacovigilance & Epidemiology (GPE) Department is our center of medical and clinical expertise for drug safety monitoring. It detects, evaluates, and monitors risks related to the use of all products from Sanofi Pharma, Genzyme, Fovea and Sanofi Pasteur, as well as products from our generic medicines and consumer health (OTC) divisions. This responsibility never ceases for a product's full life cycle, from development to marketing. The GPE works closely with healthcare professionals, health authorities, and the patient community to reduce safety risks and prevent adverse events for patients. It also makes recommendations designed to ensure the safest possible use of medicines.

The GPE moreover coordinates the flow of drug safety information and facilitates decision making, from signal detection - regardless of the source - to risk prevention. This allows us to provide customer-oriented outputs and solutions.

Sanofi's drug safety monitoring approach is based on:

- Meeting the most demanding regulatory and legal requirements, as well as companywide standards
- Performing systematic and continuous medical analyses called "signal detection" for marketed products as well as products under development to optimize product safety
- Employee training and awareness initiatives in medical safety analysis and benefit/ risk optimization
- · A product alert management process, ensuring that any alert challenging the benefit/ risk of a medical product is taken into consideration and managed appropriately. If needed, a crisis management process is initiated under the leadership of the CEO.
- Performing in-house audits to monitor compliance with our operational standards and policies for all Sanofi employees, subcontractors and partners working in drug safety monitoring

31

Introduction Patient Ethics People Planet

Our CSR Performance

PATIENT SAFETY – Drug safety monitoring

The purpose of drug safety monitoring is threefold:

These efforts make it possible to:

Optimize the risk/benefit ratio of drug, Determine for a specific physicians about potential risks with a product Propose adequate conditions for

ACHIEVEMENTS

2012 milestones

Continuous enhancement of ongoing benefit/risk analysis of company products with the introduction of new periodic safety reports that, in addition to summarizing safety data, provide a critical analysis of the benefit/risk profile of a medicinal product.

Finalization of the integration of safety data for Zentiva and Fovea in Sanofi's global safety database; data for Sanofi Pasteur and Genzyme will be fully integrated in 2013.

Successful launch of the yearly global pharmacovigilance awareness campaign across all affiliates: currently, 45 of 84 affiliates have finalized materials for use at local level.

Enhancement of our processes for the integration of safety data: in line with Sanofi's increased presence in the social media, we strengthened processes designed to recognize safety data from social media, transmit it to the Pharmacovigilance Department, and integrate it into our safety surveillance systems.

Introduction Patient Ethics People Planet Our CSR Performance

PATIENT SAFETY – Drug safety monitoring

HIGHLIGHTS

Alignment with new European pharmaceutical legislation

The new European pharmaceutical legislation defines the benefit/risk balance of a medicinal product as the evaluation of the product's positive therapeutic effects in relation to any risk relating to its quality, safety, or efficacy as regards patients' health or public health.

To meet the deliverables imposed by the new legislation and translate the requirements into smart and sustainable processes within our organization, Sanofi set up a cross functional expert task force to perform an in-depth review of all drug safety related processes (pharmacovigilance, regulatory, medical affairs, and quality). This task force implemented the integration of the main outcomes of the new legislation, including:

- · The development of sound risk management strategies during the entire life cycle of all products
- · An enhanced safety governance model
- Improved interactions with the Pharmacovigilance Risk Assessment Committee of European Medicines Agency

Developing drug monitoring capacity in malaria-endemic countries

Drug safety and efficacy monitoring systems are limited in most African countries. In close collaboration with national ministries of health, Sanofi and the Drugs for Neglected Diseases initiative (DNDi) have set up a field-monitoring program to gather quality information about the safety and efficacy of our antimalarial combination, ASAQ Winthrop. This innovative program, supported by Medicines for Malaria Venture, was formalized as a risk management plan and submitted to the World Health Organization. With more than 20,000 malaria treatment episodes expected to be recorded in more than 12 countries, this is the most ambitious drug monitoring program ever launched in Africa. Through the involvement of numerous partners, the program will not only provide high-quality information, but it will also contribute to developing local expertise on pharmacovigilance in line with the needs and resources of African countries.

Protecting patients: A harmonized process for managing product alerts

Ensuring the safety of those who use our products is an absolute priority for Sanofi. As part of meeting this priority, the Group may issue a product alert whenever a medical, safety, quality, or regulatory issue related to a Sanofi product poses a substantial risk, or even a potential risk, to patients, consumers, or clinical trial participants.

The Group recently introduced an improved product alert system based on enhanced coordination and transparency. Today a single, standardized process is followed to manage any product alert, regardless of its nature or cause. From start to closure, a dedicated operational team with relevant experience and expertise is in charge of overseeing each alert.

A Global Quality Directive outlining the process that all product alerts must follow is applied across all Sanofi entities, for all personnel and products. The product alert system is managed at the corporate level by a coordination team and a decision-making committee. Sanofi's Chief Quality Officer and Chief Medical Officer introduced this standardized process to simplify and facilitate the management of all product alerts, with the goal of continuously improving patient safety.



Our CSR Performance

PATIENT SAFETY - Product quality

CHALLENGE

As we seek to satisfy global demand for Sanofi's medicines and vaccines, we never lose sight of the need to ensure patients' safety by guaranteeing the quality of our products.

To meet this challenge, we rely on our drug safety monitoring and quality teams and we comply with the industry standards. In addition, we take steps to maintain business continuity designed to help our supply chain continue to deliver our medicines and vaccines to the market at all times, without interruption. To reduce the risk of fraud and combat the phenomenon of counterfeit drugs, we make use of cutting-edge technology designed to safeguard the integrity and traceability of our products.

STRATEGIC APPROACH

Sanofi is committed to providing safe and effective products worldwide that are developed, manufactured, distributed and marketed in compliance with statutory and regulatory requirements and our corporate values. To ensure patients' safety and satisfy stakeholders' expectations, we uphold the same standards of quality across the globe.

Our commitment to patient safety and product quality appears in Sanofi's Global Quality Policy, which has been translated into 11 languages and distributed to employees in all countries where we operate. We implement guidelines designed to ensure quality, safety, and continuous improvement at each phase of the product life cycle – from development to marketing – as well as for the services associated with our products.

Our quality systems are organized to encompass all processes related to the development, manufacturing, and distribution of our products, including third parties. From the earliest phases of research, our quality systems are followed in compliance with our internal rules of Good Research Practices.

This approach applies to our entire product portfolio: prescription medicines, over-the-counter products, animal health products, vaccines, and generics.

To keep pace with the pharmaceutical industry's increasingly regulated environment, Sanofi complies with Good Manufacturing Practices and Good Distribution Practices. Each of our divisions monitors the effectiveness of our quality systems by setting objectives and developing performance indicators. Reviews are carried out on a regular basis, with the participation of senior management and internal partners. They serve a dual purpose: ensuring continuous improvement of our processes and the prevention of potential incidents.

Quality audits and preparedness for inspections by regulatory authorities

Sanofi created a Global Quality Audit Program for periodic self-assessments by all our internal and external pharmaceutical sites. Our goal is to instill a sustainable compliance culture and adherence to all regulatory requirements. Preparedness for inspections by regulatory authorities is one of the pillars of our quality system.

Related content online

Download center

- · Continuity of Activities and Supplies factsheet
- · Fighting Corruption factsheet
- · Global Quality Policy factsheet



Injectables production at Suzano's production site - Brazil.

Introduction Patient Ethics People Planet

Our CSR Performance

PATIENT SAFETY - Product quality

Quality risk management

Quality risk management contributes to Sanofi's business continuity by ensuring proactive management of any quality-related risks. In 2012, Sanofi initiated a companywide process to manage alerts related to product quality or safety. In-house teams with extensive experience and expertise oversee each alert. Starting in 2013, a dedicated team will coordinate the management of emerging risks related to quality. Our quality risk management organization facilitates better decision-making and contributes to increase public authorities' confidence in our ability to address potential issues.

Quality compliance among our suppliers

The quality of Sanofi's products is determined not only by the final link in the chain, but also by the quality of the raw materials and products manufactured by our suppliers, as well as the services provided by third parties. All materials, equipment and services (including transport) that may have an impact on product quality are purchased from approved sources according to predefined criteria, and they are further tested upon reception at our plants as appropriate. We also perform audits of our suppliers on a regular basis.

The quality system makes it possible to ensure strict application worldwide of the Good Manufacturing Practices set forth by legislation and with Sanofi quality assurance directives, and to ensure that subcontractors meet equivalent levels of quality.

Implementation of the quality system involves the following steps:

- For each product batch, quality controls are performed and documented at every step of production, prior to release;
- Each year, product quality reviews are conducted for each product on the market in order to assess the validity of the manufacturing process and ensure continuous improvement;
- A system for monitoring product quality defects reported by patients and healthcare professionals allows for a quick analysis of complaints and the implementation of corrective and preventive actions;
- An audit strategy has been developed and put in place for operations involved in the production of Group products, related systems and any subcontractors that may be involved in these types of operations.*

This statement was reviewed by our Statutory Auditors, who expressed an assurance specifically concerning these data as part as their review of the Document de Reference, which addresses the French Grenelle II law requirement. Their assurance statement, describing the work they performed as well as their comments and conclusions, is available at the end of this report.

PATIENT SAFETY - Product quality

ACHIEVEMENTS

Key quality figures

In 2012, Sanofi continued to strengthen our manufacturing operations and quality systems in line with health authority requirements. As part of our goal to continuously instill a sustainable compliance culture in line with regulatory requirements and to prepare for regulatory inspections, we performed 238 internal audits.

In addition, over 460 external audits were conducted to monitor the quality of ingredients manufactured by our suppliers and services provided by subcontractors at every step of the supply chain.

	2012
Number of regulatory inspections	262
Pharmacovigilance	11
Clinical research (Good Clinical Practices)	77
Pre-clinical research (Good Laboratory Practices)	3
Manufacturing and distribution sites (Good Manufacturing Practices / Good Development Practices)	171
Number of inspections resulting in regulatory action from health authorities	4 ²
Number of audits of manufacturers or suppliers	466
Suppliers of active pharmaceutical ingredients (API)	242 ³
Contract Manufacturing Organization (CMO)	1974
Contract Research Organization (CRO) & Clinical Medical Quality Operations (CMQO)	275
Number of internal audits	238
Number of class 1 recalls ⁷	16
Number of class 2 recalls ⁸	21
% of customer complaints treated in due time (45 calendar days maximum to close a complaint)°:	63.6%

- 1 Nearly 50% of inspections took place in Europe and 30% in Asia Pacific-Japan
- 2 On July 12, 2012, Sanofi Pasteur received a warning letter from the FDA following routine inspections conducted during 2012 at its facilities in Toronto (Canada) and Marcy l'Etoile (France). The warning letter contains observations about products intended for the U.S. market, and the premises in which they are produced. Sanofi Pasteur takes these observations extremely seriously, and is working actively with the FDA to implement a series of immediate and ongoing measures to address the issues raised in the warning letter and to further strengthen its production tools and quality systems.

A global Quality Enhancement Program (QEP) was established to ensure a systematic approach to developing remediation and to align efforts by Sanofi Pasteur to achieve sustainable compliance and quality systems improvement. The QEP is managed as a global transversal initiative.

- 3 Including 120 audits in Asia Pacific-Japan and 96 audits in Europe, where most of our active pharmaceutical ingredient (API) suppliers are located
- 4 Including 121 audits in Europe, where most of our CMO are located
- 5 10 audits in Asia-Pacific-Japan, 10 audits in North America, 6 audits in Europe and 1 audit in the Africa Middle East region*

- 6 In June 2012, Sanofi Pasteur voluntarily recalled the Bacille Calmette-Guérin (BCG) vaccine produced in its Canadian facility due to manufacturing issues. This withdrawal is expected to last several months while the renovation of the building is completed.
- 7 Class 1 recall: Defects that are potentially life threatening or could cause risk to health - EMA definition
- 8 Class 2 recall: Defects that could cause illness or mistreatment, but are not Class 1 - EMA definition
- 9 On the scope of Sanofi Pharma and Genzyme.
- * Definition of regions

Europe: Austria, Belarus, Belgium, Bosnia and Herzegovina, Bulgaria, Croatia, Cyprus, Czech Republic, Denmark, Estonia, Finland, France, Germany, Greece, Hungary, Iceland, Ireland, Italy, Kazakhstan, Latvia, Lithuania, Luxembourg, Malta, Netherlands, Norway, Poland, Portugal, Romania, Russia, Serbia, Slovakia, Slovenia, Spain, Sweden, Switzerland, Turkey, Ukraine, United Kingdom, Republic of Moldova.

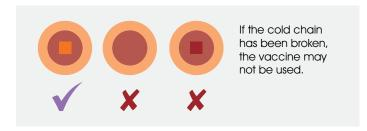
North America: United States, Canada, Puerto Rico, Bermuda.

PATIENT SAFETY - Product quality

HIGHLIGHTS

Temperature monitor helps to guarantee the quality of vaccines

The HEATmarker® project was developed by Sanofi's South African affiliate to provide enhanced security for customers in the private vaccine market. Biological vaccines, such as the flu vaccine, are heat-sensitive; from the time of manufacture to the moment they are used, they must constantly be stored and handled at temperatures of 2 to 8°C.



The HEATmarker® is a miniaturized, self-adhesive temperature indicator affixed to vaccine packaging at the time of manufacture. It provides an easy tool to identify whether a vaccine has been exposed to heat damage. Without such a system, consumers have no means of ascertaining whether the vaccine they will receive has been properly stored and handled before it is administered.

The cold chain must be respected at all times to preserve the quality of biological vaccines. If it is broken, the HEATmarker® indicator changes color, becoming darker.

This monitoring tool is particularly valuable in remote areas and other settings where the cold chain is most vulnerable.

As a leading vaccine manufacturer at the cutting edge of vaccine quality and safety, Sanofi Pasteur is currently working on the deployment of the HEATmarker® to other vaccines to build trust among customers who are increasingly safety conscious.

Related content online

Download center

• Quality Management Systems factsheet


Data Matrix code: a cutting-edge tool designed to ensure traceability and product quality

In compliance with French legislation, all Sanofi products marketed in France are equipped with a Data Matrix identification system, a two-dimensional barcode printed on each box that contains traceability information: product code (CIP code), batch number, and expiration date. According to the EU Directive on falsified medicines, the code is designed to contain a unique serial number on each box (2017). Data Matrix codes will be read when drugs are dispensed. Not only are they extremely valuable to ensure traceability, they also enable the automatic detection of falsified or expired products and facilitate batch recalls.

Sanofi actively supports the project from the European Federation of Pharmaceutical Industries and Associations (EFPIA) to create a harmonized codification and verification system for medicines based on the use of Data Matrix, mass serialization, and systematic controls at the time of dispensing by pharmacies and hospitals.

In Turkey, Sanofi has used a Data Matrix code on all secondary packaging since January 2010, in line with Turkish laws. In addition, an aggregation process of all logistic units (packs, bundles, cases, and pallets) has been implemented in Sanofi Turkish's production and distribution sites to allow additional product verification and traceability by wholesalers.

In 2013, Sanofi will continue to expand its policy of identifying our medicines based on Data Matrix technology and industry-recommended international standards, in compliance with applicable national legislation and regulation in the countries where we operate.



We are committed to acting ethically and responsibly in all our activities, from R&D to production and marketing. Respecting the rules of ethics in relation to Sanofi employees, patients, customers, suppliers and other stakeholders is one of the pillars of our CSR approach.

CHALLENGE

Respect for ethics in clinical trials, one of Sanofi's primary focuses, is based on providing solid and reliable data, ensuring the welfare of trial participants, and helping build trust in the pharmaceutical industry.

We are committed to conducting exemplary clinical trials worldwide by applying the most stringent quality standards and making a particular effort to protect trial subjects who may be vulnerable for any reason.

STRATEGIC APPROACH

Clinical trials are essential to ensure that new treatments are effective and well tolerated by patients. Health authorities require such studies as a mandatory part of the approval process for any new drug or medicinal product. They also may be carried out after the marketing of drugs, in particular for the development of new indications.

Guaranteeing ethics in clinical trials

Independent ethics committee review

Information about a clinical trial is submitted on an ongoing basis to local health authorities and an independent ethics committee (at least one per country where the trial is conducted), which carefully examines the trial protocol and procedures. Sanofi will only initiate clinical trials that have received a favorable assessment by the ethics committee and by health authorities. The ethics committee monitors the trial on a regular basis to ensure that participants' safety and welfare are protected. In addition, this committee, trial investigators and participants are kept informed of any significant study-related event or issues that arise during the course of the trial. In countries without ethics committees, a French committee that includes stakeholders from the country in question must review the trial protocol and procedures before Sanofi initiates the trial.

Free and informed consent

Regardless of a trial's objective, it must be designed to protect the safety of participating subjects and guarantee that they give their consent based on clear, complete information that is written in an understandable, non-technical style. Sanofi assures that all subjects (or their legal representatives) enrolled in any clinical trial we conduct have given their free and informed consent to participate in the trial. Such consent must be obtained prior to any procedure or change in the procedure required by the study protocol and before any data is collected.

Related content online

Download center

- · Laboratory Animals factsheet
- · Biodiversity and Biopiracy factsheet
- Frequent Questions Asked About Clinical Trials factsheet
- · Clinical Trials factsheet

Compliance with international standards

Our worldwide approach to clinical research helps make it possible for us to address a wide variety of medical conditions. All our clinical trials are conducted with the aim of collecting relevant and reliable data according to strict international standards and local legislation. Everywhere in the world, we are subject to inspections by the health authorities, and we perform internal audits of trials to ensure compliance with rules of ethics and legislation. Employees working on clinical trials receive training on a regular basis about adhering to international standards and regulations.

Internal audits

Also on a worldwide basis, we conduct internal audits of our clinical trials, associated systems and subcontractors to ensure continuous improvement and compliance with our quality standards. Another factor in our audit strategy is readiness in the event of an inspection by health authorities. We determine our audit program based on an evaluation of potential risks associated with clinical research activities.

Within the scope of worldwide trials, we may outsource clinical operations to clinical research organizations (CRO), whose compliance with Good Clinical Practices is overseen and monitored by our own teams. In the event of non-compliance, we rapidly notify the relevant managers, regulatory authorities and ethics committees, as appropriate, and we participate in related risk mitigation plans when necessary.

Clinical trials in resource-poor settings

When we conduct clinical trials in resource-poor settings, we assess the vulnerability of subjects prior to their enrollment, paying particular attention to ethical issues. Regardless of the country where studies are conducted, Sanofi provides training to local healthcare professionals in international standards and regulations, new technology, the use of new medicines, etc. We seek to ensure that infrastructure established for a clinical study will bring lasting benefits to all members of the patient and healthcare community, whether or not they take part in the trial.

Addressing the risk of clinical investigator misconduct

To limit the risk of potential misconduct by a clinical investigator, we utilize central data surveillance and on-site trial site monitoring, which allow early detection of signals that indicate potential deviations so that we can take prompt corrective and preventive actions. As a result, we have set up systems to detect, prioritize, assess and mitigate potential risks caused by deviations.

In the event of a serious deviation (e.g., data fabrication, scientific misconduct or serious non-compliance at investigator sites), various steps may be taken, depending on the severity of the situation. They may include an in-depth investigation by a crossdisciplinary panel or termination of the trial for that particular investigator site, and notification of the ethics committees and the health authorities.

Transparency

We believe that patients, healthcare professionals and other stakeholders have a legitimate interest in clinical trials sponsored by Sanofi. We are committed to publicly disclosing appropriate information about our clinical study protocols and results (http://clinicaltrials.gov).

SANOFI BIOETHICS COMMITTEE

The Sanofi Bioethics Committee. which was created in 2010, studies emerging ethical issues brought about by advances in biology and medicine. The committee develops our position on bioethics, which lay the foundation for our research strategy.



Sanofi assures that all subjects (or their legal representatives) enrolled in any clinical trial we conduct have given their free and informed consent to participate in the trial.

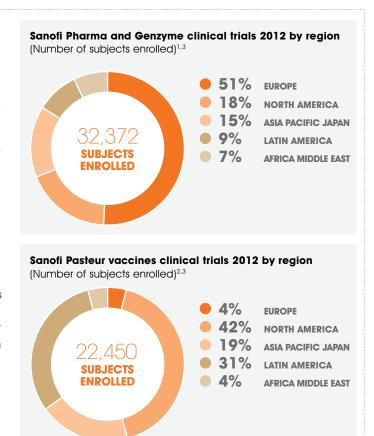
ACHIEVEMENTS

Overview of 2012 clinical trials

In 2012, we obtained the following approvals: Aubagio®, monotherapy for multiple sclerosis in the US and Australia; Zaltrap® (collaboration agreement with Regeneron), second line treatment for metastatic colorectal cancer in the US; Jevtana®, hormonal refractory treatment for metastatic cancer in South Africa, Trinidad, Tobago and Ecuador.

As part of the development of our dengue fever vaccine, many participants were enrolled in South America (31.5%) and Asia (19.2%). The number of participants in clinical studies has significantly increased within the scope of this program.

In the US, the proportion of participants (42%) may be explained by the flu immunization program conducted by Sanofi Pasteur at the request of the American government. Patients were also recruited for the Clostridium difficile toxoid vaccine research program, as healthcare associated infections are becoming pandemic in the US (as is true in many other countries). In Europe, vaccine campaigns are organized under the leadership of Sanofi Pasteur MSD, a joint venture between Merck and Sanofi.



Monitoring clinical trial investigators for potential misconduct

For Sanofi-sponsored clinical trials in 2012:

- 28 situations required in-depth investigations, of which 6 stemmed from allegations of scientific misconduct and/or malpractice
- 22 of 28 cases were related to potential serious non-compliance
- 5 of 28 cases led to agency notifications (fewer than in prior years)
- 2 cases prompted involvement by the Sanofi's global risk management committee; corrective and preventive actions were taken rapidly to avoid critical impact



- 1 Geographic breakdown of subjects enrolled in clinical trials in 2012 for Sanofi Pharma and Genzyme: Phase I, II, III and Life Cycle Management trials to develop pharmaceuticals
- 2 Sanofi Pasteur (Vaccines): Phase I, II, III, IV and epidemiology exploratory trials to develop vaccines.

3 Definition of regions

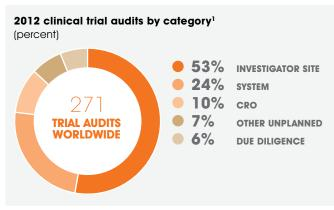
Europe: Austria, Belarus, Belgium, Bosnia and Herzegovina, Bulgaria, Croatia, Cyprus, Czech Republic, Denmark, Estonia, Finland, France, Germany, Greece, Hungary, Iceland, Ireland, Italy, Kazakhstan, Latvia, Lithuania, Luxembourg, Malta, Netherlands, Norway, Poland, Portugal, Romania, Russia, Serbia, Slovakia, Slovenia, Spain, Sweden, Switzerland, Turkey, Ukraine, United Kingdom, Republic of Moldova.

North America: United States, Canada, Puerto Rico, Bermuda.

Overview of 2012 clinical trial audits

In 2012. Sanofi conducted 271 audits for our clinical trial activities and related systems and suppliers. The proportion of system and process audits (e.g., audits of country affiliate operations, research units or local and global pharmacovigilance units) remained stable at 24% compared to 2011, reflecting a strong focus on global quality standards and systems. A significant portion of audit resources (10%) was also devoted to oversight of sub-contractors (CRO: Clinical Research Organizations).

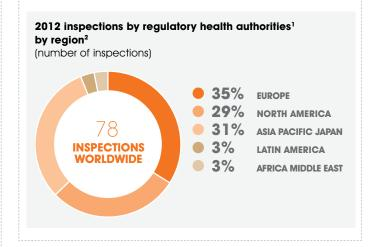
In 2012, Sanofi conducted 145 investigator site audits. Approximately 25% took place in developing countries or emerging markets. This is in line with the geographic distribution of our clinical trials.





Inspections¹

On the perimeter of R&D/Pharma, Genzyme and Fovea (excluding Sanofi Pasteur), none of the inspections in 2012 had critical outcomes resulting in regulatory action from health authorities (such as a warning letter, significant disruption of product supply or registration submission, or impact on marketing authorization approval status).



FOR THE FUTURE

- Continue to ensure that we meet the highest ethical standards of conduct in our clinical trials
- Participate in international debate on ethics in clinical trials and put forward suggestions and recommendations for ongoing progress and improved practices

1 Sanofi Pharma and Genzyme, excluding Sanofi Pasteur.

2 Definition of regions

Europe: Austria, Belarus, Belgium, Bosnia and Herzegovina, Bulgaria, Croatia, Cyprus, Czech Republic, Denmark, Estonia, Finland, France, Germany, Greece, Hungary, Iceland, Ireland, Italy, Kazakhstan, Latvia, Lithuania, Luxembourg, Malta, Netherlands, Norway, Poland, Portugal, Romania, Russia, Serbia, Slovakia, Slovenia, Spain, Sweden, Switzerland, Turkey, Ukraine, United Kingdom, Republic of Moldova.

North America: United States, Canada, Puerto Rico, Bermuda.

HIGHLIGHTS

Helping people decide whether to take part in a clinical trial - initiatives in France and Brazil

Clinical research trials of a drug or medical device require that participation be voluntary and based on informed consent. For volunteers, making this decision is not always easy.

As part of our ongoing efforts to develop more effective ways of communicating with patients, Sanofi's French Affiliate recently contributed to the production of a film for people who are considering whether to take part in a clinical trial.

This film provides information and support by explaining the rules of informed consent, trial-related information delivered orally, and the documents that must be delivered to patients. It looks at special cases (such as pediatric clinical trials), choices, restrictions, risks, and the importance of taking one's time to decide.

The film may be seen on a dedicated website created by the French National Center for the Management of Trials on Healthcare Products (Centre national de gestion des essais de santé). The www.notre-recherche-clinique.fr website was designed to inform and educate the public about clinical research.

In Brazil, using a comic book format to explain free and informed consent

Based on the worldwide initiative to make consent terms more informative and better adapted to the needs of the participants, Sanofi's Brazilian affiliate has developed a document about free and informed consent using a comic book format. By presenting information visually, this format is designed to help people understand what clinical studies involve, and to decide whether or not they wish to participate. The document was approved in 2012 by the Brazilian Ethics Authorities (Institutional Ethics Committee) and the National Committee of Ethics in Research (CONEP) and will be distributed to health centers in 2013.

Related content online

Learn more about informed consent in medical research, see the film (in French) "I consent, but to what?".





In Brazil, Sanofi has developed a comic book about free and informed consent.

Our CSR Performance

BUSINESS ETHICS - Responsible lobbying

CHALLENGE

Lobbying practices are the focus of much debate in today's business and political world, with demands from the public for greater transparency. The public wants multinational companies like Sanofi to show that we take a responsible approach to lobbying. Concerns have been voiced about the pharmaceutical industry's ties with politicians, health authorities, medical experts and other decision makers, feeding a growing climate of mistrust.

Sanofi participates in lobbying activities that aim to help protect the interests of patients and communities while preserving our reputation and the interests of our shareholders. In light of current events and public perception, we must be even more strongly committed to transparency and continue to implement strict rules to avoid corruption and conflicts of interest in our relations with third parties.

STRATEGIC APPROACH

Because our business model is highly dependent on regulations and decisions by administrative and government authorities, Sanofi wishes to be involved in policy debate about public health issues that will affect our business, to the extent appropriate and consistent with applicable law.

The Group aims to establish sustainable interactions with legislators and other stakeholders to work towards the common goal of improving access to the best medicines and healthcare products while preserving incentives for research and innovation.

We lay the framework to interact responsibly and ethically with such stakeholders by establishing clear rules to avoid conflicts of interest, and ensuring they are enforced across our organization.

Sanofi's lobbying activities are conducted in compliance with the Group's Code of Ethics as well as lobbying and advocacy laws and regulations where we do business. We seek to act conservatively within the scope of legal requirements by additionally complying with the OECD's Ten Principles for Transparency and Integrity in Lobbying. Our recently adopted Responsible Lobbying Directive reflects our commitment to the UN Global Compact, which addresses responsible lobbying as a key component in the fight against corruption (Principle N° 10).

To prevent corruption, we have established mandatory policies and training programs for employees.

The corruption prevention program at Sanofi is based on two reference texts: the Code of Ethics, on which more than 85,000 employees have received training, and Sanofi's anti-corruption policy, which can be accessed by all employees via Sanofi's intranet, and sets out the Group's expectations regarding the prevention of and fight against corruption.*

Related content online

Download center

- · Fighting Corruption factsheet
- · Prevention Conflicts of Interest factsheet
- · Anti-Competitive Behaviour factsheet
- · Sanofi Anti-Bribery Policy

Related content in this report p50 Human Rights p44 Code of Ethics

This statement was reviewed by our Statutory Auditors, who expressed an assurance specifically concerning these data as part as their review of the Document de Reference, which addresses the French Grenelle II law requirement. Their assurance statement, describing the work they performed as well as their comments and conclusions, is available at the end of this report.

Our CSR Performance

BUSINESS ETHICS – Responsible lobbying

Only personnel who are registered lobbyists or who have received prior approval from our management may engage in lobbying activities on behalf of Sanofi. We ensure that employees who may be involved in lobbying have a sound understanding of the conduct to adopt by communicating about responsible lobbying, providing training, and maintaining an alert system. Our International Public Affairs Coordination (IPAC) also supports this goal.


To supplement the Responsible Lobbying Directive and Sanofi Code of Ethics, we have additional in-house standards that structure and set clear compliance rules for our interactions with key experts, health authorities, public officials, and other stakeholders who may potentially be involved in legislation and decision making in the health field.

To increase vigilance about compliance with internal practices in the Group's Code of Ethics, in 2006, a warning system was established to facilitate reporting for internal controls in the areas of finance, accounting, banking, and fighting corruption and anti-competitive practices.*

Related content online

Download center

- · Positions on CSR Topics factsheet
- · Code of Ethics



The Sanofi Code of Ethics is available in more than 30 languages.

ACHIEVEMENTS

Hospitality rules updated in 2012

Our internal rules on hospitality (i.e., travel and lodging) for healthcare professionals, which have been in force for several years, were updated in 2012. They comply with all international healthcare industry standards and codes (EFPIA, IFPMA, etc.).

Third parties with whom Sanofi does business or interacts must also be able to make objective and fair decisions. It is important that business courtesies never compromise, or even appear to compromise, this ability. For this reason, in 2012 our senior management approved a policy concerning invitations to third parties. It provides a framework for all employees worldwide by setting clear limits on invitations, especially regarding public or government officials.

Taking part in drafting an industry guide to responsible lobbying

At Sanofi's impetus, the French Pharmaceutical Companies Association (LEEM) created a working group to develop a Responsible Lobbying Guide in 2013, marking the first time an initiative of this type has been undertaken within the pharma industry.

A new policy on grants, donations and charitable contributions

In 2012, our policy on grants, donations and charitable contributions was endorsed by the Executive Compliance Committee. This policy establishes rules concerning any form of contribution to charitable or non-profit organizations on behalf of Sanofi. No grant, donation, or charitable contribution may be made for the benefit of individuals, whether directly or indirectly.

This statement was reviewed by our Statutory Auditors, who expressed an assurance specifically concerning these data as part as their review of the Document de Reference, which addresses the French Grenelle II law requirement. Their assurance statement, describing the work they performed as well as their comments and conclusions, is available at the end of this report.

BUSINESS ETHICS - Responsible lobbying

Sanofi's International Public Affairs **Coordination (IPAC)**

IPAC's role is to build a strong, pro-active network to provide clear messages in today's turbulent international business environment. It enables the Group to speak with one voice. IPAC facilitates communication between Sanofi's offices and divisions, ensures alignment between local messaging and global activities, and contributes to promoting good practices. Its work also supports decision-making by senior management.

IPAC's achievements in 2012:

- · Contributing to the development of our Responsible Lobbying Policy
- · Providing guidance to employees who participate in lobbying activities
- Interfacing with Sanofi's Global Compliance Organization to ensure ethical compliance
- Optimizing interactions among all Sanofi public affairs offices worldwide and bringing together our different entities with a focus on key issues in business ethics

FOR THE FUTURE

- Implement the communications strategy and develop employee training materials about the Responsible Lobbying Directive and related internal rules; make use of various tools such as e-training via the Group's intranet, Q&A, net meetings, etc.
- Continue to build in-house awareness about responsible lobbying best practices through Public Affairs representatives, Sanofi executives, and affiliates' communications teams



HIGHLIGHTS

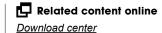
Sanofi's 2012 Responsible Lobbying Directive

In 2012, the Sanofi Responsible Lobbying Directive was endorsed by our Executive Compliance Committee on behalf of the CEO. Designed to provide a global framework for all the Group's lobbying activities at the international, regional, federal, national and local levels, this directive complements the Sanofi Code of Ethics and our Anti-Bribery Policy. Together, these three documents constitute the foundation for ethical business conduct across the Group.

In addition to a foundation of compliance with lobbying and advocacy laws and applicable regulations where Sanofi operates, the key principles of the directive include, but are not limited to, standards of quality in information communicated by Sanofi and support for initiatives that aim to increase transparency in public and business life.

As a direct consequence of the new directive, we launched training sessions at a meeting of Sanofi Public Affairs-Europe held in Brussels in September 2012 and we organized regional campaigns to build awareness about Responsible Lobbying across the Group.

In line with our commitment to transparency and our responsible lobbying approach, Sanofi discloses information about major financial contributions to organizations.



· Responsible Lobbying factsheet

BUSINESS ETHICS - Responsible marketing

CHALLENGE

We strongly believe that fair competition and transparent, ethical conduct are an essential part of patients' access to healthcare. We know that the promotional practices of our industry are increasingly in the public eye, with concerns being expressed about the completeness, fairness and reliability of the information that pharmaceutical firms provide to healthcare professionals and organizations. Concerns also have been expressed that medical sales representatives may seek to influence prescribers for the sole benefit of drug companies, to the detriment of patients and their safety.

We are committed to respecting the highest ethical standards in the promotion of our products. We also believe it is important to respond to calls from patient organizations and consumer advocacy groups for concerted action by pharmaceutical companies, governments and institutions to work together to ensure that the development of promotional materials, the distribution of samples and the organization of conferences and physicians' meetings are all conducted in compliance with ethical standards.

STRATEGIC APPROACH

As a global company, Sanofi adheres to the codes governing our industry in Europe (EFPIA), the United States (PhRMA), and worldwide (IFPMA). Sanofi's internal codes designed to oversee our promotional activities are based on these guidelines and refer to them explicitly. In some cases, however, it is important to take into account specific cultural environments as well as medical care standards, legislation, and regulations that may vary from one country to another.

In addition, the Sanofi Global Medical Affairs Department has established procedures and directives that comply with international standards:

- For promotional materials: the principles of Good Promotional Practices, guidelines concerning gifts and promotional items of medical use, procedures for the review of promotional materials, etc.
- For websites: Sanofi publishes many different kinds of information on numerous websites. Our Internet Committee has established a validation procedure for all websites developed by the Group.



A pharmacy in Buenos Aires, Argentina.

BUSINESS ETHICS – Responsible marketing

To uphold ethical standards in all our marketing practices, we are committed to:

- · Providing ongoing training for medical sales representatives and evaluating pharmaceutical sales visit presentations
- · Applying the highest ethical standards to promotional materials
- Providing up-to-date, accurate, objective and scientific information so that our sales representatives are knowledgeable in their interactions with healthcare professionals and consistent with applicable legal requirements and standards
- Distributing materials that allow the proper assessment of the quality of a product and its proper use
- Ensuring that all promotional materials and product information are based on scientifically proven results
- Meeting stakeholders' expectations regarding the transparency of relationships between Sanofi and healthcare professionals, patient groups, suppliers and customers
- Conducting internal audits to ensure affiliates' compliance with the approval procedures for promotional materials, as well as adherence to Sanofi codes and applicable law concerning authorized promotional material content

When evaluating pharmaceutical sales visit presentations, Sanofi is responsible for ensuring that the message conveyed by medical sales representatives is scientific, balanced, accurate, and not misleading in any way (including information about the proper use of the product and related tolerance data). The information provided by representatives must be fair and ethical, and it must comply with applicable statutory and regulatory requirements and in-house conduct standards concerning the promotion of medicines. As part of ongoing training, Sanofi consistently evaluates practices during pharmaceutical sales visits and the approaches taken by our medical sales representatives, including when they are assigned new products.

FOR THE FUTURE

- Initiate implementation of improved medical information system for handling medical inquiries
- Launch the new IS tool for review and approval of promotional materials
- Revise operational quality standards on hospitality rules for healthcare professionals to include a global Quality document concerning the organization of scientific events



We are committed to ensuring that all promotional materials and product information are based on scientifically proven results.

ACHIEVEMENTS

Responsible marketing 2012 milestones

- · Our internal directive on good practices with respect to scientific information and marketing was updated in line with the revised IFPMA Code of Practice (2012). The revised directive also takes into account the specific requirements of consumer healthcare promotion.
- As a consequence of the updated directive, new standard operating procedures were published for corporate-level approval of promotional materials and for the management of complaints in connection with Sanofi's promotional activities.
- Employee training initiatives included face-to-face sessions, such as a joint workshop medical information compliance/medical for diabetes teams, as well as the release of e-learning materials about educational and promotional items.
- A new policy and process for the management and validation of scientific publications was introduced to ensure a single, streamlined process across Sanofi's different entities.
- Since July 5, 2011, the scientific information activity of Sanofi in France has voluntarily sought and received ISO 9001 certification for the "dissemination of quality scientific information in response to healthcare professional requests."
- We also updated procedures to clarify the definition and requirements of Patient Support Programs and further describe how pharmacovigilance (PV) data is to be reported
- For the management of medical inquiries, in 2012 Sanofi established a new medical information services model to be implemented in the coming years by all Group entities, including Sanofi-Pasteur, Genzyme, etc. It will enhance the consistency of our responses to medical inquiries all over the world.

Promotional materials: number of reviews prior to use in 2012

Promotional / non-promotional materials	1,492
Digital projects	156 (161 in 2011)
Communication materials	178
Scientific events reviewed	19 scientific congresses and 8 events

Audits of affiliates

In 2012. Sanofi conducted 23 internal audits of our affiliates' compliance with the approval procedures for promotional materials (PM). Audit result analysis shows a downward trend in the number of observations related to promotional material management compared to the two past years. In 2012, there were no critical findings and 20% of findings were rated as major. Our primary action plans have focused on:

- PM review and approval process documentation
- Local quality documents explaining the PM management process
- · Management of company websites

Evaluating pharmaceutical sales visit presentations

In France, a total of 1,113 oral presentations by medical sales representatives were evaluated in 2012 (compared to 1,090 in 2011), with the following results:

- · Compliant as is: 768, representing 69% of the presentations evaluated
- Compliant with revisions: 345, representing 31% of the presentations evaluated

Since the Group began validating presentations in 2006 in France, no presentations have received a "non-compliant" rating.

BUSINESS ETHICS – Responsible marketing

Monitoring promotional activities

In 2012, as part of an internal productivity enhancement program, the Group introduced an optimized review and approval process worldwide that will be supported by a new IS tool, currently under development. All materials produced by any affiliate, worldwide, are and have been approved by the appropriate personnel at the affiliate prior to use.

Interaction with healthcare professionals

In 2012, our rules about hospitality to healthcare professionals were updated in line with our Transparency Policy. They establish limits for the organization of international events and set maximum cost levels. In our interactions with external experts, we adopted a new methodology and established fee grids. We also endorsed a new policy covering grants, and partnerships with healthcare organizations and medical or scientific associations.

HIGHLIGHTS

Updated rules for compensation of external experts

Sanofi engages healthcare professionals for a variety of reasons – from leading training programs to providing expertise about how our products will be received by patients. In our dealings with healthcare professionals, we comply with applicable laws and regulations, including but not limited to anti-corruption laws.

Sanofi recently updated our hospitality rules governing interactions with healthcare professionals and developed a new Quality document defining Sanofi's standards for engagement with external experts. These improvements are designed to ensure consistency across the Group in how we select and compensate healthcare professionals for their expertise and the service rendered.

Specifically with regard to compensation, and in anticipation of public disclosure of our financial interactions with healthcare professionals, the Group has adopted a harmonized methodology to be used by each country to determine local fee grids, which are available on the Sanofi intranet. The fee grids are designed to ensure that compensation is based on fair market value in the country where experts practice. Sanofi's hospitality rules also set limits on travel and lodging when healthcare professionals attend international events.

CHALLENGE

Pharmaceutical companies must address the human rights issues facing all businesses, such as labor conditions, fair compensation, employee safety and the abolition of forced labor and child labor. At the same time, they must speak to issues that are specific to the pharmaceutical industry, such as improving access to healthcare, respecting rules of ethics during clinical trials, and monitoring the impact of pharmaceuticals in the environment.

For Sanofi, it is essential to ensure that respect for human rights is integrated into our business activity everywhere we operate, including in countries considered to be at risk of human rights violations.

STRATEGIC APPROACH

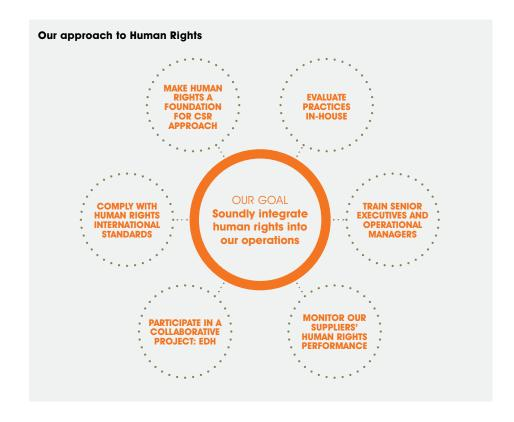
We are convinced that the principles of human rights apply to people, to nations and, by extension, to businesses, and this is why ensuring respect for human rights is one of the cornerstones of our CSR strategy.

We furthermore wish to respond to the expectations of stakeholders, who expect companies to comply with international standards and provide transparent information about their human rights practices.

Our approach to human rights complies with the Guiding Principles on Business and Human Rights endorsed by the United Nations (UN) in 2011. In addition, in keeping with our commitment to the UN Global Compact, which we joined in 2003, each year Sanofi issues a "Communication on Progress" signed by our CEO, Christopher A. Viehbacher. This report to the UN Secretary-General outlines our human rights progress in the areas of human rights, labor rights, environmental protection and fighting corruption.



Sanofi is a member of the UN Global Compact.



Related content online

Download center

- · Human Rights factsheet
- · Protection of Personal Data factsheet
- · Code of Ethics
- · Suppliers Code of Conduct
- · Social Charter

Related content in this report

p13 Access to healthcare

p38 Ethics in clinical trials

p81 Pharmaceuticals in the environment

Three of our most fundamental references – Sanofi's Code of Ethics, Suppliers' Code of Conduct, and Social Charter – are designed to uphold the human rights principles defined in international standards. In our Code of Ethics, we support each person's right to health, as defined in the International Covenant on Economic, Social and Cultural Rights.

Sanofi's commitment to incorporating human rights principles into all our activities is part of a long-term learning process that creates value for the Group. In addition, it motivates employees, contributes to building the public's trust, and makes us an attractive employer on the job market. Thanks to our participation in the debate on human rights and our proactive initiatives to raise employee awareness, Sanofi is one of the leaders in this field.

We have adopted an ambitious and holistic approach based on initiatives to progress towards a single goal: to ensure that human rights are soundly integrated throughout all the Group's operations.

Self-assessment of internal practices

We encourage and enable the Group's different functions to evaluate the impact of their own activities, with a particular focus on identifying any potential human rights concerns.

At the corporate level, we use an internationally recognized matrix, developed by the Business Leaders Initiative for Human Rights, to establish an inventory of Group practices and identify areas for improvement.

At the local level, self-assessments are organized in countries considered to be at risk of human rights violations, using an assessment tool created specifically for pharmaceutical companies by the Danish Institute for Human Rights.

Self-assessments cover human rights issues including the abolition of child labor and forced labor, non-discrimination, freedom of association, access to healthcare, the respect of ethics rules during clinical trials, patient safety, etc.

Human rights training

Senior executives from a range of functions and countries participate in training sessions tailored specifically to the pharmaceutical industry, based on materials developed with Entreprises pour les Droits de l'Homme.

In-house human rights training sessions are organized with the support of outside experts. These experts help prepare the training program, which includes "case study" workshops relating to the human rights issues that Sanofi addresses. The training sessions also provide an opportunity to regularly discuss and share best practices.

In order to bring human rights issues to the attention of as many employees as possible, in 2012 Sanofi began developing a guide containing specific examples of best practices implemented by the Group.*



Sanofi's operations in India were the first part of the Group to perform the human rights self-assessment and are currently implementing the resulting action plan.

ENTREPRISES POUR LES DROITS DE L'HOMME (EDH)

Sanofi is proud to be a founding member of EDH, alongside 7 other French international groups and CAC 40 companies, which together represent over 1 million employees. This initiative aims to unite highly motivated businesses that seek to improve respect for human rights through their activities.

This statement was reviewed by our Statutory Auditors, who expressed an assurance specifically concerning these data as part as their review of the Document de Reference, which addresses the French Grenelle II law requirement. Their assurance statement, describing the work they performed as well as their comments and conclusions, is available at the end of this report.

Monitoring our suppliers' human rights performance

Sanofi is committed to applying CSR principles in our procurement activities by selecting goods and services that are produced and provided in compliance with high environmental, social and ethical standards. We work closely with our suppliers to promote social responsibility in the sourcing and use of materials and services.

The Suppliers' Code of Conduct was developed to ensure that all suppliers are aware of the Group's CSR principles. Based on the Global Compact, International Labor Organization conventions and our own Code of Ethics, it sets out the standards to apply with respect to human rights and labor practices, health and safety, the environment, and ethics.

In 2012, we designed a specific risk methodology to identify suppliers that should receive priority attention for CSR evaluation and monitoring. We analyze CSR risk factors through risk mapping by procurement category (looking at environmental, social and ethical risks and highlighting 34 categories considered to present the greatest risk) and risk exposure mapping by country.

In late 2011, Sanofi overhauled its policy in an effort to enhance its analytical capacity and further integrate its policy into the Group's procurement risk management model and processes.

Rolled out over the course of 2012, the policy aims to satisfy the Group's requirements, and implement a process of continuous improvement. With our suppliers, the new approach is based on a comprehensive, multi-criteria CSR risk analysis (procurement strategies, types of goods and services, and countries of operation) and the recognized expertise of an external partner that has developed a collaborative platform for evaluating and analyzing the CSR performance of Sanofi's supplier base.*

FOR THE FUTURE

- Complete and distribute to employees the Sanofi in-house guide to human rights, with examples of best practices
- Meet target of 150 buyers to be trained on the Responsible Procurement Platform

Related content online

Download center

- · Human Rights factsheet
- · Responsible Procurement factsheet

This statement was reviewed by our Statutory Auditors, who expressed an assurance specifically concerning these data as part as their review of the Document de Reference, which addresses the French Grenelle II law requirement. Their assurance statement, describing the work they performed as well as their comments and conclusions, is available at the end of this report.

ACHIEVEMENTS

Training indicators

Since the launch of the Human Rights annual program, a total of 76 employees representing more than 25 functions have received one full day of training.

India was the first country to perform the human rights self-assessment and is currently implementing the resulting action plan. In this context, 17 Indian employees were trained (out of 76 Sanofi employees receiving training).



By region (percent)

26% ASIA PACIFIC

19% LATIN AMERICA

SOUTHERN EUROPE

23% EASTERN

17% AFRICA

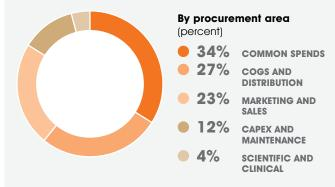
12% OTHER

3%

Supplier evaluations in 2012

In 2012, over 350 suppliers were selected to undergo CSR evaluations. Sanofi's purchases from these suppliers account for over 20% of our total expenditure for the 34 procurement categories identified as having the highest CSR risk.

Distribution of suppliers enrolled in the 2012 supplier evaluation campaign





Consulting, HR and Insurance Cost of Goods Sold (COGS) and Distribution: Raw Materials, Packaging & Devices,

Common Spends: Fleet & Travels, Energy & Waste, IT, Real Estate & Site services,

Subcontracting, Licenses and Supply Chain Marketing and Sales: Communication agencies, Events & Media, Market Research,

Manufacturing Capital Expenditure (CAPEX) and Maintenance: Civil Works, Manufacturing equipment, Spare Parts & Industrial Maintenance

Promotional Items

Scientific and Clinical: Clinical, Laboratory equipment, Research materials & Subcontracting

Eastern: Belarus, Bulgaria, Iran, Kazakhstan, Lebanon, Romania, Russia, Saudi Arabia,

Ukraine

Latin America: Argentina, Brazil, Columbia, Dominican Republic, Ecuador, Guatemala, Mexico, Panama, Paraguay, Peru, Venezuela

Africa: Algeria, Egypt, Maroc, Senegal, Tunisia Southern Europe: Bosnia, Serbia, Greece

Key Performance Indicators measures	2012
Number of people having access to the Responsible Procurement Platform	150
Number of buyers involved in the new methodology and suppliers selection process (awareness)	200
Number of countries where implementation of the Responsible Procurement Platform is mandatory	36
Number of suppliers identified in 2012 to undergo CSR evaluation	354
Number of supplier evaluations completed	161
 Number of suppliers evaluated that met our CSR requirements 	96
 Number of suppliers that must initiate corrective action plans in 2013 	65
Number of suppliers for which evaluation is ongoing	193

HIGHLIGHTS

Supplier evaluations

The Procurement Function has set up a sourcing program for educational items and aids for the patient (i.e., nurse demo caddy, injection dome), as well promotional materials such as pens and USB flash drives in areas where such items may be distributed consistent with applicable law and standards. This initiative is important for several reasons. It contributes to:

- · Avoiding human rights violations with respect to working conditions and wages, since labor conditions may be extremely poor for the manufacturing of this type of product (due to component toxicity, poor safety controls, illegal overtime, etc.)
- · Avoiding the use of 'in between' suppliers (i.e., producers, resellers, wholesalers), thereby helping to safeguard our supply chain management
- Endeavoring to guarantee that sourcing origins comply with our CSR standards and allow us to trace production while preserving product quality and safety
- Standardizing the materials we use



On-site audits were conducted in the local language to monitor our suppliers' compliance with labor, social and environmental requirements, with the support of an independent, specialized third party on behalf of Sanofi. They included visits to factories, workshops, dormitory buildings and other facilities, as well as face-to-face interviews with employees. In 2012, seven suppliers underwent on-site audits: five in China and two in Russia.

Due diligence

As member of Entreprises pour les Droits de l'Homme (EDH), in 2012 Sanofi participated in the development of a tool to help managers understand human rights due diligence, set out in the United Nations Guiding Principles by John Ruggie, UN Special Representative on Business and Human Rights.



Corporate Social Responsibility • 2012 Report • www.sanofi.com 55 Patient Ethics People Planet Our CSR Performance Introduction IN THIS SECTION Health and safety in the workplace Diversity 61 Workforce development 66 **WOMEN REPRESENT** OF OUR TOTAL WORKFORCE 430,000 HOURS OF HEALTH, SAFETY AND ENVIRONMENT **TRAINING** 11,874 NEW HIRES IN 2012 Alex, Research Investigator at Sanofi, United States.

Sanofi's highly diverse workforce is the real driver of our performance. We are committed to ensuring our employees' health, safety and well-being while promoting their professional development.

CHALLENGE

Employees are the real drivers of business performance. Sanofi is acutely aware of our responsibilities to our employees and contractors, and we are committed to protecting their health, safety and well-being.

STRATEGIC APPROACH

Our HSE management system provides the foundation on which Sanofi has built the Group's approach to health and safety in the workplace.

Safety in the workplace

To maintain a safe working environment for all employees, Sanofi aims to reduce workplace accidents to the lowest possible level. Our safety approach includes:

- Conducting risk assessments as of the initial phases of our activities
- · Applying risk minimization methods in all situations, for all processes and projects
- Using the hazard vetting method each time manufacturing or equipment is scaled up
- Focusing on organizational and human factors in safety management
- · Providing continuous employee awareness and training about prevention and protection systems

Promoting a culture of safety is a priority for us, and the Group organizes various initiatives to reduce the occurrence of workplace injuries by providing support for managers and taking steps to ensure the safety of independent contractors. We also seek to make constant progress on our road safety record and to develop initiatives to improve employees' security, such as training sessions about security during business travel.

Health in the workplace

Sanofi is committed to endeavoring to safeguard the physical and mental health of each employee by minimizing exposure to chemical, biological, and physical factors and taking measures to ensure their well-being at work. We seek ways to enhance occupational hygiene assessments and use engineering technologies to help protect employees.

Our actions take many forms, such as setting up health programs and sharing best practices among our key medical doctors, who provide leadership for the network of occupational physicians working at Sanofi sites around the globe.

Where appropriate, biomonitoring technologies are used to check for occupational exposure and improve knowledge of chemical agents and their effects. Training sessions organized for employees and managers are designed to enhance their wellbeing at work. We also rely on the guidance of two important in-house expert groups:

- The COVALIS committee, in charge of providing information about handling of hazardous substances
- The TRIBIO committee, responsible for assessing exposure to biological agents

Related content online

Download center

- · Health Safety and Environmental Management System factsheet
- Occupational Health and Safety factsheet
- · Sanofi HSE Policy

ACHIEVEMENTS

Safety

Sanofi's lost time injury frequency rate (LTIR) is below average for major pharmaceutical companies and went down by 14% from 2010 to 2012.

Severity rate trend

Our severity rate remained stable in 2011-2012 and decreased from 2006 to 2011. In 2012, external auditors conducted an in-depth review of this indicator as required by the French Grenelle II Law.

Sanofi LTIR total



2010 2011 2012	2010	2011	2012
----------------	------	------	------

Lost Time Injury Frequency rate by functions (LTIR FR) ¹	2010	2011	2012	2010– 2012
Research and Development	1.5	0.9	1.5	0 %
Industrial Affairs	2.1	1.6	1.3	- 38 %
Merial	-	2.6	2.3	-
Genzyme	-	-	2.5	-
Global Operations	2.2	2.1	2.1	- 5 %
Vaccines	2.3	1.2	1.6	- 30%
Support Functions	1.9	1.7	1.5	- 21 %
Sanofi total	2.1	1.8	1.8	- 14%
Temporary employees	2.3	2.0	2.1	- 13%

¹ Number of occupational related lost time injuries per one million hours worked. These data are consolidated for all Group companies.

Motor vehicle accidents (MVA) for medical sales representatives:

While the number of motor vehicle accidents decreased for the period 2010-2012, the number of lost time automobile and motorcycle injuries increased. This occurred primarily in two countries. Following these observations, Sanofi has set up training programs in these two countries to teach safe driving habits.

Since 2009, the medical sales representatives' motor vehicle accident rate has remained at around 22-23%. By 2015, our objective is to reduce this rate by 15% compared to 2010 through a series of actions including the implementation of road safety eLearning, teaching eco-driving techniques, follow-up of practical training on a 2-3 year cycle, the publication of regular newsletters, and the organization of Road Safety Awards.

Motor vehicle accident rate Motor vehicle-related lost (percent) time injury frequency rate³ -5.8% 2/18 23.9 22.5 1.3 1.3 2010 2011 2012 2010 2011 2012

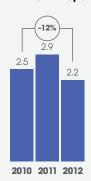
Motor vehicle accidents (MVA)	2010	2011	2012	2010– 2012
Number of motor vehicle accidents ²	6,721	6,283	5,722	-14.9%
Total Number of medical sales representatives vehicles including: - Total number of motorcycles	28,063	25,335 2,756	25,467 3,259	-9.2% 20.7%
Motor vehicle accident rate in percentage	23.9	24.8	22.5	-5.8%
Motor vehicle- related lost time injury frequency rate ³	1.3	1.3	1.6	23%
Fatalities	0	0	0	-

- 2 2010-2012 figures have been adjusted to include motorcycle accidents
- 3 Number of occupational related lost time injuries per one million hours worked

Contractors

The lost time injury frequency rate for independent contractors decreased by 12% between 2010 and 2012. Although this rate has improved, two fatal accidents involving contractors occurred at the end of 2012, a reminder that the risk of a fatal injury can never be ruled out, and that safety must be a constant concern. Sanofi has implemented action plans for 2013 to further improve contractors' safety.

LTIR for independent contractors



Number of occupational-related lost time injuries per one million hours worked. These data are consolidated for all Group companies.

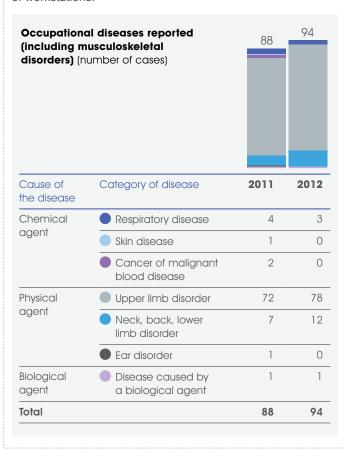
Frequency rates have been adjusted in 2012 based on the following factors: eliminating injuries dismissed by regulatory authorities, including injuries reported late, and changes in the scope of reporting.

FOR THE FUTURE

- 2010-2015: 30% reduction in the lost time injury frequency rate (LTIR)
- 2010-2015: 15% reduction in the motor vehicle accidents rate.
- 2011-2016: 15% reduction of musculo-skeletal disorders (absolute value)

Health

In 2012, musculoskeletal disorders (MSD) represented 96% of all reported diseases. A 14% increase in musculoskeletal disorders (upper limb disorders and neck, back and lower limb disorders) was observed in 2012 compared to 2011. This is due primarily to improved identification of such diseases and improved reporting from our vaccines division (where a majority of MSD occurs). To reach our goal of a 15% reduction in MSD by 2016 compared to 2011, our approach is based on ergonomics training and optimal design of workstations.



HIGHLIGHTS

Safety: A new program to train safety management teams

A new training program has been launched at Sanofi's industrial activities and R&D sites in France, to focus more strongly on the human aspects of safety management. By taking into account factors such as working conditions, individual differences and how closely employees follow recommendations, the Human Organizational Management for Safety (HOMS) program gives management teams an innovative approach to help transmit a safety culture.



Yaseen, head of a production lab, puts on a safety gown.

In 2012, members of management committees received two days of training. At the Vitry, Le Trait and Toulouse-Merial sites in France, local managers took part in co-development groups taught by HSE site directors, who also received training. These groups provide support for teaching good safety practices on a daily basis. HOMS is a company-wide program that will be expanded throughout France and other countries in 2013.

The program for site management teams promotes a culture that takes into account the organizational and human factors in safety management systems. This essentially involves taking into consideration working conditions, organization, actual and prescribed operating methods, and individual variability.*

* This statement was reviewed by our Statutory Auditors, who expressed an assurance specifically concerning these data as part as their review of the Document de Reference, which addresses the French Grenelle II law requirement. Their assurance statement. describing the work they performed as well as their comments and conclusions, is available at the end of this report.

Safety: Training the trainers: road safety in India and Mexico

India has the highest rate of road traffic fatalities of any country in the world, with one traffic-related death occurring every four minutes. In 2012, Sanofi provided road safety training for drivers of motorcycles (the primary means of individual transportation in India) among our sales force. In Bombay, Hyderabad and New Delhi, over 30% of regional directors took part in these sessions. Moreover, 100% of the trainers received training in order to cascade this module among all our sales forces throughout India. Sessions are planned for medical sales reps and regional directors in 2013.

A similar program has been developed for automobile drivers in Mexico, where training the trainers sessions were organized for the team that will roll out the program to the Mexican sales force in 2013.

In 2012, the Group provided a total of 42,750 hours of road safety training to employees worldwide.

Safety: Encouraging results for a pilot eco-driving program in Ukraine

At Sanofi's Ukrainian affiliate, medical sales representatives and regional directors took part in an eco-driving pilot program in 2012. Adopting a smarter and more defensive driving style brings many benefits, including lower fuel costs. Six months after the pilot was launched, preliminary findings revealed:

- · Drivers reported less fatigue with a more defensive and calmer driving style
- The accident rate was reduced four-fold

The overall decrease in fuel consumption was 12.9% for the duration of the pilot program. In the month immediately following the training session, record fuel savings of 16.6% were reported. These initial results are encouraging and portend well for the future. Sanofi plans to expand the program to a number of other affiliates starting in 2013.

Health: A program to promote employee wellness and prevent disease

According to the World Economic Forum, workplace health and wellness programs based on lifestyle changes can help prevent up to 40% of cardiovascular diseases, cancer, lung disorders and other chronic diseases.

Sanofi's Employee Wellness and Prevention program seeks to promote a healthy lifestyle among employees by focusing on three pillars: healthy nutrition, regular physical activity, and prevention management. Participants receive tips and information about each pillar to promote good habits and help prevent or delay the onset of disease. They can also take advantage of the program's other offerings, such as an individual health risk evaluation, tailored educational and lifestyle management suggestions, and preventive services.

For Sanofi sites in North and South America, India, China and Europe where initiatives are already in place, the Employee Wellness and Prevention program aims to re-focus existing projects around these three pillars. At the same time, an experimental program will be introduced at two Paris sites in 2013 before being launched at other Sanofi locations.



The fitness center at Sanofi's headquarters in Paris, France.

Health: Stress management

We continue to organize initiatives at all our French sites to promote psychosocial risk prevention, coordinated by the Workplace Health Committee created in 2010. The Stress Observatory is now up and running at 92% of our sites in France. In June 2012, representatives from Human Resources and HSE, occupational physicians and members of the Committee for hygiene, safety and working conditions (CHSW) attended a national meeting where the Stress Observatory's findings were presented at the corporate level. Local results were also presented to the CHSW at each site. Specific actions plans were drafted and implemented on the basis of these findings.

We have developed a guide for all Sanofi sites in France about the prevention of psychosocial risks and the promotion of wellbeing in the workplace.

The guide is designed to present three types of preventive actions according to the prevention levels defined by the WHO: primary, secondary and tertiary.

Numerous initiatives are organized all year long at our various sites in line with specific characteristics and ongoing initiatives that have been in place for a number of years.

Examples include:

- · Presenting the psychosocial risk prevention approach to different committees (management committees, employee representative bodies, etc.)
- · A stress management training module for new employees
- · Manager training that includes well-being in the workplace and the prevention of psychosocial risks
- · Practical workshops on managerial and professional practices based on interpersonal relations
- Considering the impact on human and personal factors when supporting change
- · Taking into account ergonomics
- Individual discussions between management and employees about their work

Quarterly analysis of selected indicators (HR and safety) is performed using a scorecard to orient psychosocial risk prevention initiatives and to monitor their impact over time.

CHALLENGE

The world we live and work in is characterized by broad diversity, which is reflected in the highly diverse needs of patients and consumers. As a global healthcare company operating in more than 100 countries with more than 110,000 employees, Sanofi benefits from the wide-ranging talents of our multicultural workforce. Thanks to them, we are equipped to develop solutions designed to meet the needs and expectations of all our customers and other stakeholders. The Group embraces diversity as an opportunity.

STRATEGIC APPROACH

Sanofi believes that facilitating diversity is essential for business, for the communities we serve and, naturally, for all employees. Supporting diversity helps individuals feel confident and empowers them to fulfill their professional potential. We are convinced that the rich diversity of our workforce makes us more innovative, effective and competitive.

We prohibit all forms of unlawful discrimination and comply with international standards and applicable national and local laws and regulations in the area of human rights and labor law. We created a dedicated Diversity Department in 2007, which reports to the Senior Vice-President of CSR.

Our recently adopted Diversity Policy is designed to promote diversity in the broadest sense possible. It outlines the framework and principles governing non-discrimination, equal opportunity and respect for individuals. The Diversity Policy is based on:

- · Non-discrimination, which is integrated into our Human Resources processes
- Equal treatment and equal opportunity for all
- Awareness and training for all employees adapted to local environments
- Follow-up and updates of the policy's orientations and priorities on a yearly basis
- An established procedure for employees to report complaints
- · A network of diversity delegates, active in over 78 countries

Related content online

Download center

· Sanofi Code of Ethics



Supporting diversity helps individuals feel confident and empowers them to fulfill their professional potential.

ACHIEVEMENTS

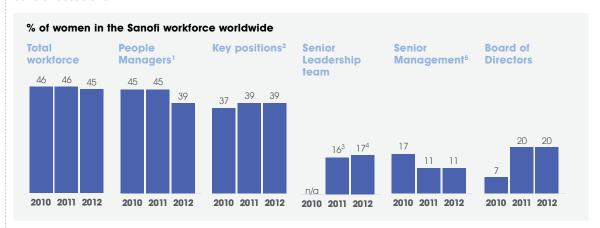
Employee awareness

We have sought to improve employee awareness through communication campaigns such as International Women's Day, the French week to raise awareness about the employment of disabled persons, and other occasions throughout our affiliates. Several training initiatives were organized in 2012, in line with local needs:

- Affiliates in 18 countries organized diversity training for 2,189 employees
- · In the United States, all employees took part in Diversity and Inclusion Awareness e-learning.
- In France, 33 employees in Human Resources took diversity and non-discrimination e-training (216 employees total since 2008), and 74 employees received training about disability

Gender balance

Promoting gender balance continued to be a key component of our business strategy. Our CEO, Christopher A. Viehbacher, has expressed his strong commitment to this issue on several occasions.



- 1 The definition of "manager" changed in 2012, from a hierarchical definition to one that indicates direct reports, which explains the discrepancy in the 2011 and 2012 figures
- 2 Positions of high responsibility considered to be essential to Sanofi's strategic objectives
- 3 Composed of 250 senior managers in 2011
- 4 Composed of 272 senior managers in 2012
- 5 Executive Committee and Global Leadership Team

Gender balance

Our Women's Leadership Council monitored progress across the globe and promoted best practices and innovative initiatives aimed at enhancing gender balance. The Council, which was created at the impetus of our CEO, Christopher A. Viehbacher, brings together members of our Executive Committee, Group Leadership Team and senior management to sponsor working groups entrusted with proposing initiatives, collecting feedback from women's networks, assessing proposals, acting as advocates and soliciting support for new programs, and championing the issue of gender balance to the Executive Committee.

2012 milestones in gender balance

External events

- Attendance at the Women's Forum for the Economy and Society in France: 29 Sanofi participants from several countries (30 in 2011)
- Attendance at the First Women's Forum in Brazil: 20 Sanofi participants

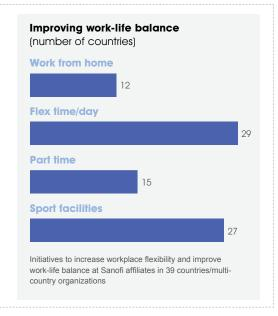
- Presentation of Sanofi Turkey's equal opportunity model project at the 56th session of the UN Commission in New York
- · Presentation of our diversity initiatives at a dialogue session of the European Parliament
- Sponsorship of the "Trajectoires HEC au féminin" Prize (HEC Business School Women Excelling in their Career) for the sixth consecutive year
- · Acceptance of the "E-Quality" Award by Sanofi Germany for commitment to equal opportunity and family-friendly policies

Internal programs

- Growth of women's networks worldwide: WoMen in Sanofi Pasteur, the European Sanofi Women's network, the Australia/New Zealand network (Swanz), and others
- Development of the Catalyzer Mentoring Program for future women leaders: 24 Sanofi participants
- Organization of "speed networking" meetings with senior managers: 210 participants

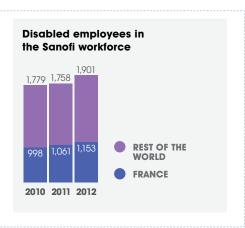
Work-life balance

Managing work accountabilities and career aspirations while respecting personal responsibilities and the diversity of lifestyle choices opens the door to initiatives promoting work-life integration. To help employees successfully juggle the demands of their professional and personal lives, Sanofi affiliates in 39 countries organized initiatives designed to increase workplace flexibility and improve work-life balance. Today, our employees in 10 countries have a range of teleworking options. In France, we entered into an agreement in June 2012 with employee representative organizations about working from home.



Disability

In 2008, Sanofi extended an agreement to promote integration and job retention of disabled persons in France for the period 2009-2012. Thanks to improved awareness, numerous disabled employees (300 in three years) have declared their disabilities to the Group so that specific measures could be taken as needed to accommodate their needs. In 2012 we renewed the agreement for the third time, for the period 2013-2016.



Interns and apprentices

Sanofi welcomes less-experienced people through our internship programs worldwide, which allow them to acquire know-how and experience in the business world. In 2012, a total of 1,222 interns took part in work-study programs at our French sites, and we welcomed 468 apprentices in Germany.

Related content online Sanofi.com Careers page

FOR THE FUTURE

- Continue to uphold Sanofi's commitment to promoting diversity
- · Roll out our Diversity Policy to all Sanofi affiliates
- Meet the goals set by the Disability Agreement in France

HIGHLIGHTS

Future professionals

In Germany, a total of 468 apprentices in 16 different jobs areas were working at our sites by November. We launched two programs in 2012 to support apprenticeships:

- A "New Work Abroad" program that enabled 64 apprentices to travel to the UK for three weeks, where they lived with families and worked in local stores and industry
- A program open to young people regardless of their academic record. Through nine months of training, ten participants became familiar with professions in the pharmaceutical industry so that by the end of the program they were prepared to begin an apprenticeship.

Integration and job retention of employees with disability

Recruiting individuals with disability to join our workforce and facilitating their retention has been a Sanofi priority for over 15 years. In 2012, we renewed an agreement in France to promote the integration and job retention of disabled employees. This is the third time we have extended the agreement, which will now cover the period 2013-2016.

The measures it contains apply to all employees, regardless of their disability, and encourage work-study contracts. We are committed to providing suitable working conditions to facilitate job retention among disabled employees. Last but not least, we make an ongoing effort to improve accessibility, especially to information.

Sanofi is committed to programs focusing on the employment of disabled persons, and we organize initiatives to raise awareness about living with disability among our entire workforce.



Takuma and his supervisor, Akita. Takuma is an employee of Sanofi Japan at "The House Service Center", a service specifically adapted for people with mental health problems.

Diversity Council

In 2012, Sanofi affiliates in the United States and Australia/New Zealand created Diversity Councils to champion diversity among the workforce and integrate this important issue into every area of the business. Council members represent various functions and management levels.

The Australia/New Zealand Diversity Council, which has 12 members, seeks to facilitate a diverse population in their workforce. Thanks to the Council's efforts, the affiliate has:

- · Strengthened the commitment to flexible work arrangements
- Introduced the "Working Parents Toolkit"
- Identified and tracked the advancement of women's talent
- Initiated a mentoring program with a focus on women in Sanofi
- Started preparing a 2013 survey to identify future initiatives

In the United States, the Diversity and Inclusion Council has 21 members.

It has already met several times to ensure that diversity and gender balance are fully integrated into the Group's business strategy. The Council has identified three main focus areas: the commitment of leaders, the diversity of candidate pools, and widespread employee involvement.*

This statement was reviewed by our Statutory Auditors, who expressed an assurance specifically concerning these data as part as their review of the Document de Reference, which addresses the French Grenelle II law requirement. Their assurance statement, describing the work they performed as well as their comments and conclusions, is available at the end of this report.

WORKFORCE DEVELOPMENT

CHALLENGE

To accomplish our company's ambition of improving healthcare worldwide, we rely on a wide range of talents. Developing the skills and cultivating the potential of our workforce is essential to employees' motivation and helps them lead fulfilling careers. In addition, workforce development prepares each individual to adjust to ongoing changes in our industry.

STRATEGIC APPROACH

We began a far-reaching transformation process across all our entities in 2009. To keep pace with our changing business model and increasingly develop Sanofi's outreach, in particular for research collaborations, we have adapted and improved many of our workforce skill development processes.

Shifting our focus

The impact of the Group's transformation is reflected in new programs for our employees, for example in line with Sanofi's growing focus on consumer healthcare. In some areas of the globe - emerging markets in particular -we have increased our headcount to satisfy the demands of evolving demographics and improved access to care. At the same time, in certain mature markets, we have made adjustments to the sales force and provided retraining options to employees.

Because the pharma sector relies on technological progress to assist in providing tomorrow's medicines, we organize training programs for employees to acquire new technical skills as we migrate some of our research and industrial facilities to biotechnology activities.

Personalized training and development

Our approach is based on an annual review process for all employees and myriad types of training. Each employee is expected to meet with their manager at least once a year to discuss short to medium-term actions, identify needs, and determine professional development goals. Together they should devise an action plan on the basis of this discussion, outlining the core and technical competencies to be enhanced, priorities, and a timetable for the completion of development activities, which may include new assignments, training, etc.

We are committed to the development of our human capital, and our various training programs are one of the ways we meet this goal. Sanofi offers many options as part of a strategy to anticipate future developments in the healthcare sector. Programs aim to match, as closely as possible, specific local and regional needs while supporting the transformation of our organization.

Related content online

Download center

- Compensation and Employee Benefits factsheet
- Employee Representation and Information factsheet
- · Working with Schools and Universities factsheet



Olatunde, Chris and Claire at a Sanofi seminar.

Introduction Patient Ethics People Planet

Our CSR Performance

WORKFORCE DEVELOPMENT

Management training

To improve management training and interaction between corporate teams and regional teams, we have introduced a global framework known as the Leadership Development Offer.

The HR function introduced additional initiatives in 2012 to better adapt training efforts to focus on building the skills required for the Group's development.*

Sanofi's international training programs bring together our managers from diverse geographic horizons and all our functions, allowing them to adopt common managerial practices both as individuals and within teams.

Skills specific to the pharmaceutical sector

The Group organizes training to maintain and develop employee skills for regulated activities. Within Industrial Affairs, employees receive training on Good Manufacturing Practices and Good Distribution Practices. Designed to ensure compliance with regulations, this type of employee training is mandatory for relevant personnel and is subject to inspections by health authorities. R&D training programs, particularly for Good Clinical Practices and Good Laboratory Practices, are also subject to inspections.

More generally, at each stage of our value chain activities, very specific knowledge and technical skills are required of our employees, and therefore need to be taught and developed. For example, cutting-edge scientific knowledge is required of our researchers, while employees working on development of our products need medical, biological, and statistical skills. Up-to-date operational proficiency is essential for those working at our production plants, and medical as well as regulatory expertise is indispensable for our affiliates worldwide.

Support function training

For the smooth convergence of all these activities, we rely on the Sanofi support functions, which are increasingly looked to as a source of expertise and advice. In 2011, we created the Support Function Academies to help prepare each function to fulfill its role as an essential strategic partner. Training enables employees in these areas to develop a new approach to their jobs, with a strong emphasis on helping forge business relationships.

To date, six support function academies have been set up. Each academy is sponsored by the global head of the relevant function: Legal, HSE, Communications, Human Resources, Finance, and Procurement. In 2012, the academies designed 21 programs and organized 84 sessions.

Related content online

Download center

· Employee Development factsheet

Related content in this report

p56 For additional information about the HSE academy training, please refer to the Health & Safety section in this report





Developing the skills and cultivating the potential of our workforce is essential to employees' motivation and helps them lead fulfilling careers.

This statement was reviewed by our Statutory Auditors, who expressed an assurance specifically concerning these data as part as their review of the Document de Reference, which addresses the French Grenelle II law requirement. Their assurance statement, describing the work they performed as well as their comments and conclusions, is available at the end of this report.

WORKFORCE DEVELOPMENT

ACHIEVEMENTS

2012 training programs in France, Germany, the US and Brazil

In 2012, we continued to invest extensively in employee training across the entire company, both in terms of budget and number of people trained. For example, the following figures were reported in the four countries where our workforce is largest:

UNITED STATES OVER \$8 MILLION

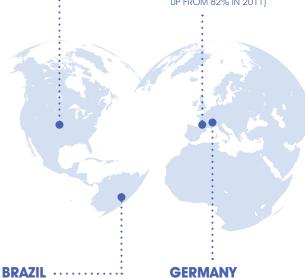
TRAINING BUDGET OVER 8,500 **EMPLOYEES TRAINED**

FRANCE

670,862 HOURS OF TRAINING

24,146

EMPLOYEES TRAINED (86% OF FRENCH WORKFORCE, UP FROM 82% IN 2011)



OVER €8.6 MILLION TRAINING BUDGET

4,760 **EMPLOYEES TRAINED** (94% OF BRAZILIAN WORKFORCE)

GERMANY

OVER €5.3 MILLION TRAINING BUDGET

37,000 Hours OF NON-TECHNICAL **TRAINING**

 $136,000\,\mathrm{Hours}$ OF QUALITY AND HSE TRAINING

3,686 EMPLOYEES RECEIVED NON-TECHNICAL **TRAINING**

6,549 employees RECEIVED QUALITY AND HSF TRAINING

Specialized pharmaceutical training

At each Sanofi industrial and R&D site, employees received training about new developments and regulatory requirements impacting their jobs.

- In Germany, 6,549 employees received 136,267 hours of training on regulatory topics (good practices, HSE, etc.), representing an annual average of 20 hours per person.
- In France, at Vitry-sur-Seine, 218 employees received specialized biotech training.

Related content online



Discover testimonies from Sanofi employees from all over the world.

FOR THE FUTURE

- Training indicators: Initiate worldwide consolidation of meaningful indicators on training initiatives to better pilot workforce development across the company
- Corporate development programs: Focus on project management skills, which are critical to monitor the integration of new businesses and to coordinate crossfunctional projects
- Support function academies: Launch the academies in Latin America as we continue to implement existing learning offers in the US and France

WORKFORCE DEVELOPMENT

HIGHLIGHTS

International programs promote global talent development

Sanofi's international job rotation programs are designed to attract, engage and help retain talented individuals by providing exposure to different business contexts and cultures. These global programs, coordinated at the corporate level, are open to all activities and functions. They contribute to building sustainable leadership for Sanofi.

Sanofi Early Executive Development (SEED)

This new program is open to graduates of leading schools and universities with five years' professional experience. Participants are selected internally or recruited externally, and benefit from on-the-job development through four assignments in different countries over a two-year period. They also receive support from senior mentors throughout the program.

Targeted number of participants in 2013: 10

Short Term Work Assignment (SWAP)

Intended for less experienced Sanofi employees, this new program is based on job rotation between emerging and mature markets. Each mission lasts six months and is designed to help prepare participants to reach the next step in their career as managers.

Targeted number of participants in 2013: 40

International corporate volunteer program (V.I.E.)¹

Sanofi and Sanofi Pasteur continue to offer 12 to 24 month assignments abroad with our affiliates all over the world through the V.I.E. program, which is open to candidates from the European Union. Each year, Sanofi hires 15 to 20 young people who have taken part in this program. We are the largest V.I.E. recruiter in the healthcare industry.

Targeted number of participants in 2013: 120

Measuring employee engagement

We recently introduced a methodology for employee engagement surveys. Several areas within the organization decided to implement this approach. and in 2012 approximately 25,000 employees took part in the survey. Their insights are being used to help establish priorities and develop local action plans with the aim of more solidly embedding our culture and our ambitions across the workforce.

"Actor of your Employability"

A new workforce planning initiative has been introduced for employees in the US, France and Europe. "Actor of your Employability" aims to strike a balance between the kind of job employees wish to have and what Sanofi is able to offer them. It is designed to match individual competencies to the right job and to facilitate employees' active engagement in their career development. In Europe, this project has been implemented for the commercial operations workforce and we plan to expand it to other functions in the near future.

Modernization of Sanofi's employer brand

As a global company employing 110,000 people worldwide, Sanofi wishes to have a powerful employer brand. In 2012, we renewed our brand to build on the strong image and reputation of our growth platforms. As an employer, Sanofi is now able to speak with one voice, allowing us to develop our brand recognition among top tier talent globally. It helps us attract skilled individuals in high-growth emerging markets while sustaining our presence and visibility as an employer in more mature markets.

To accompany our updated employer brand, new graphic elements and messages are already being used in Russia, Brazil, France and Germany. In line with our renewed branding and messages, we organized an employee storytelling project. Via video testimonials, ten employees from around the globe share their experience of working at Sanofi, offering diverse insights. A film entitled "We are Sanofi," which features excerpts from the videos, was distributed internally and externally in 2012, and the videos will be available in 2013.

Corporate Social Responsibility • 2012 Report • www.sanofi.com 70 Introduction Patient Ethics People Planet Our CSR Performance IN THIS SECTION Energy and carbon footprint 78 Water management Pharmaceuticals in the environment 14% REDUCTION IN SANOFI'S **OVERALL WATER** CONSUMPTION **SINCE 2010** 12% DROP IN CO2 EMISSIONS FOR OUR MEDICAL SALES FLEET SINCE 2010 80% OF OUR PRODUCTS MOVING BETWEEN **CONTINENTS WERE** TRANSPORTED BY SEA Daopithak, Patient, Thailand.

PLANE

To safeguard the health of communities everywhere, we continually seek to limit the environmental impact of our activities for the entire life cycle of our products, from development through marketing and monitoring pharmaceuticals in the environment.

ENERGY AND CARBON FOOTPRINT

CHALLENGE

Two issues of growing importance threaten to jeopardize the future of our Planet: greenhouse gas emissions leading to climate change, and a limited supply of fossil fuels.

Climate change can trigger natural disasters, lead to the migration of populations, and cause a shift in the geographical distribution of diseases. Energy shortages result in volatile and rising energy prices.

Although the pharmaceutical industry as a whole is regarded as a minor contributor to greenhouse gas emissions when compared to other sectors, Sanofi believes that reducing our carbon footprint and using energy responsibly are part of our mission to help protect life on the Planet.

STRATEGIC APPROACH

Sanofi is committed to optimizing our energy consumption and energy security for all our business activities. We require energy primarily for:

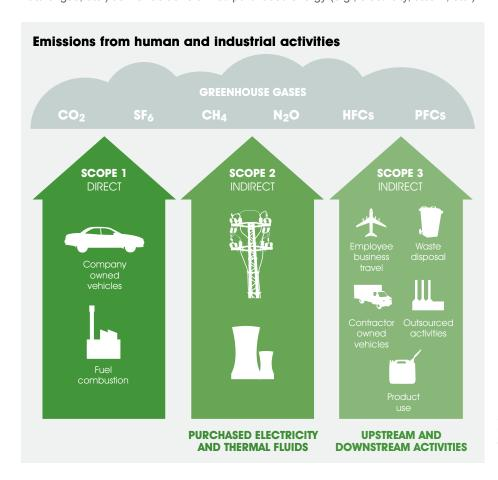
- · Production of active ingredients
- Formulation, filling and packaging of pharmaceuticals
- Heating and air conditioning for pharmaceutical plants
- Transporting medicines
- Business travel by sales representatives and other employees

For all these activities, we consume ready-to-use sources of energy (e.g., petrol for cars, natural gas, etc.) as well as transformed purchased energy (e.g., electricity, steam, etc.).

Related content online

Download center

- HSE policy
- · Health Safety and Environmental Management System factsheet
- CO₂ Emissions Scope 3 factsheet
- · Energy and Carbon Footprint factsheet
- · Protection of the Atmosphere factsheet
- · Transport of Medicines factsheet



Source: New Zealand Business Council for Sustainable Development: $\underline{\text{http://www.wri.org/chart/operational-boundaries-ghg-emissions}}$

We base our approach to responsible energy use on the Sanofi Health, Safety & Environment (HSE) Policy. Our energy strategy is defined through close cooperation among our HSE Department, Purchasing Department, and energy management specialists from various operational units (Industrial affairs, R&D, etc.). It focuses on the three pillars of the energy/climate challenge, expressed by the E3 model:

- · Energy usage
- Energy spending
- Emissions of greenhouse gases

Consuming less energy and reducing CO₂ emissions

We have developed a three-fold strategy designed to reduce our carbon footprint and limit our energy consumption, which consists of:

- Extensive measuring of the relevant indicators for the three pillars described above
- Initiatives to consume less energy (energy efficiency)
- Initiatives to consume differently (changing the energy mix)

Our initiatives focus on:

- Improving the energy efficiency and yields of equipment and facilities
- Relying on alternative sources of energy
- Making our buildings and facilities more environmentally-friendly
- Limiting CO₂ emissions due to the transport of medicines by increasingly using maritime and railway shipment instead of air freight and road transportation
- Reducing the environmental impact of business travel and employee commuting by encouraging the use of eco-friendly means of transportation, developing a car policy, and promoting less resource-intensive meetings

This comprehensive approach is designed to enable us to effectively implement our strategy to increase energy savings and reduce CO₂ emissions through the work of:

- The Sanofi Climate Change Committee, created in 2005, which is composed of representatives of all our functions and business units, including CSR, HSE and procurement. This committee implements our strategy and coordinates energy optimization across the company.
- The Sanofi Energy Network, which covers all our industrial and R&D sites and business functions and is in charge of addressing technical issues and monitoring progress. Energy Network task forces include energy managers and other specialists.

In addition, during site visits, technical experts from the Group's insurers issue recommendations for dealing with extreme weather conditions, in particular those that generate a flood risk requiring the implementation of an emergency plan.*



Sanofi is committed to optimizing our energy consumption and energy security for all our business activities utilities network area of Sanofi Pasteur, Toluca, Mexico.

This statement was reviewed by our Statutory Auditors, who expressed an assurance specifically concerning these data as part as their review of the Document de Reference, which addresses the French Grenelle II law requirement. Their assurance statement, describing the work they performed as well as their comments and conclusions, is available at the end of this report.

ACHIEVEMENTS

Recognition for Sanofi's energy management programs

Sanofi was included in the Carbon Disclosure Leadership Index SBF250 with a 93-B score. This distinction was conferred for the way we manage energy demand and greenhouse gas emissions at our sites and globally. In addition, the energy management system we adopted at our entities in Frankfurt, Germany, received ISO 50 001 certification.

The Genzyme energy program

In 2012, the Genzyme Energy Program led to 5% savings on an initial U.S.\$27 million energy budget. This was the result of many different initiatives, including the completion of 35 energy projects, which generated U.S.\$4 million in savings over five years and 11 months payback. Together these projects reduced CO₂ emissions by an estimated 18,000 tons (the equivalent of planting 420,000 trees).

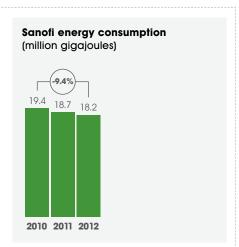
Energy consumption

In 2012, Sanofi's overall energy consumption decreased by 9.4% compared to 2010. This was made possible by our energy efficiency program, the reorganization of our R&D activities, and the conversion of chemical plants to biotechnology.

The overall consumption of renewable energies including renewable fuels, electricity which production is based on renewable sources of energy, and heating fluids produced using renewable sources (e.g., geothermal energy) reached 687,370 GJ in 2012. This represents 3.8% of our energy consumption.

Including the renewable part of electricity purchased on electricity grid (e-grid), renewable energy consumption represents 7.7% of our total energy consumption.

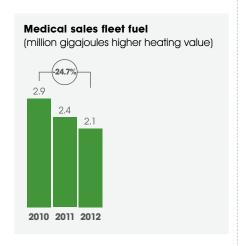
1,864,284	1,736,266	1,679,915	-9.9%
0	0	7,009	/
888,366	836,960	854,780	-3.8%
0	0	0	/
7,272,385	7,214,812	6,940,957	-9.5%
9,374,601	8,877,661	8,721,345	-7.0%
2010	2011	2012	2010-2012
	9,374,601 7,272,385 0 888,366	9,374,601 8,877,661 7,272,385 7,214,812 0 0 888,366 836,960	9,374,601 8,877,661 8,721,345 7,272,385 7,214,812 6,940,957 0 0 0 888,366 836,960 854,780



- Renewable fuels are only relevant for biomass, biofuel. hydrogen, and other renewable fuels purchased and
- 2. These figures do not include energy used by cars.

Estimation of total fuel consumed by the medical sales fleet

Three categories of fuel (liquefied petroleum gas, diesel, gasoline) are included in the medical sales fleet's fuel consumption. In 2012, our medical sales vehicles' fuel consumption decreased by almost 25% compared to 2010.



2010-2012

-6.6%

-7.7%

-23.8%

2012

501,222

635,807

144,342

2011

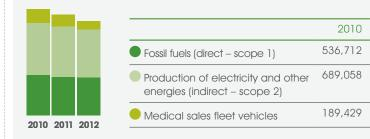
507,973

666,966

160,945

CO₂ emissions

CO₂ emissions (Tons of CO₂ equivalent TCO₂e)



At the end of 2012, we were ahead of schedule to reach our 2020 target for reducing the combined scope 1 and scope 2 CO₂ emissions by 20% for industrial and R&D sites. In 2012, the combined reduction of scope 1 and scope 2 emissions reached 7.2%.

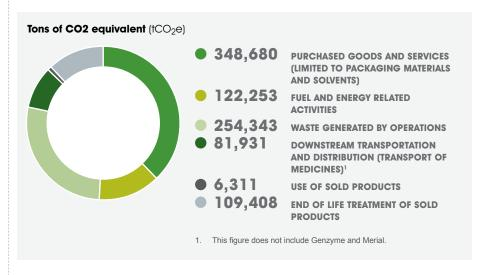
Promoting "Green" Building

Genzyme, a Sanofi company, obtained LEED® Silver (Leadership in Energy & Environmental Design) certification in the New Construction category for its new bioproduction site in Lyon, awarded by the US Green Building Council (USGBC). This Genzyme site is the first new industrial site in France to receive LEED® Silver in the New Construction category.



Partial and estimated Scope 3 CO₂ emissions

For the first time in 2012, we were able to provide partial scope 3 CO₂ emissions data based on the Greenhouse Gas Protocol recommendations. We selected categories by focusing on the most relevant and simple to address emissions and by using a phased approach. This partial scope 3 CO₂ emission covers 6 categories:



These figures do not include administrative buildings.

Related content online

Download center

· CO₂ Emissions Scope 3 factsheet

A 12% drop in CO₂ emissions for our medical sales fleet

From 2010 to 2012, CO₂ emissions generated by medical sales vehicles (per km traveled) were reduced by 12.1%. This represents overall CO2 emissions of medical sales vehicles divided by their total mileage (in km).

CO₂ emissions from transporting medicines

CO₂ emissions from the transport of medicines are part of scope 3 emissions and are therefore reported in the scope 3 table in the "downstream transportation and distribution" category. The variation in scope 3 CO₂ emissions from transport of medicines is shown below.

Roughly 50% of the increase in CO2 emissions between 2010 and 2012 is due to the increase of the activity (shipped weight), and the other 50% to emergency air shipments in the US in 2011, which continued in 2012. These emergencies were largely caused by inventory and production management difficulties at two of our European sites, following building transformation projects. It should also be noted that since the last quarter of 2012, new countries (Vietnam, Indonesia, Cambodia) have been included in reporting, which has increased the volume of shipments to monitor.

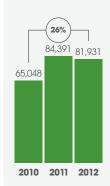
In 2012, over 80% of intercontinental product flows were transported by sea.

In five years on the 2006-2010 period, CO₂ emissions per transported pallet (resulting from the calculation of total ${\rm CO}_2$ emitted divided by the total transported pallet, for European and intercontinental transports) have been reduced by 33%. Our Supply Chain teams received a Sanofi HSE award in 2012 in recognition of this impressive reduction.

In 2011 and 2012, CO₂ emissions per pallet reached respectively 157.7 kg and 141 kg of CO₂ per transported pallet. This 2011 increase is due to many pressures on stocks needs, which has required emergency air shipments. 2012 saw a beginning of return to values closer to 2010.

For more information on the detailed CO₂ emissions per pallet in 2010, 2011 and 2012 for European and Intercontinental transports, please refer to the Transport of Medicines factsheet in the download center.

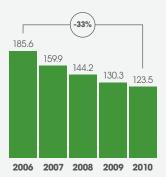
Variation in CO₂ emissions related to the transport of medicines in tons of CO₂ equivalent



Represents CO₂ emissions due to the transport of our products from manufacturing sites to distribution centers, wholesalers, third party customers, etc.

These figures do not include Merial and Genzyme





FOR THE FUTURE

Objectives

- 2010-2020: 20% reduction on the combined scope 1 and scope 2 CO₂ emissions for industrial and R&D sites
- 2013: publication of Sanofi partial scope 3 emissions
- 2012-2015: 10% reduction in car fleet fuel consumption

HIGHLIGHTS

Measuring energy use month by month

At the corporate level, the reporting and consolidation of energy-related figures (such as consumption, CO₂ emissions, spending) at our industrial sites will now be made on a monthly basis instead of a quarterly basis. More frequent monitoring of these figures will enable us to better analyze how we use energy and the factors that contribute to variations in consumption, and hence greenhouse gas emissions. We will also be able to react more rapidly to significant variations from one month to the next.

Choosing sources with lower CO₂ emissions

The key initiatives we launched at various sites in 2012 largely concern the shift to fuels with lower carbon emissions. Our operations in Pirbright (UK) and Ocoyoacac (Mexico) went from using light fuel oil to produce steam to using natural gas, which led to a 675-ton decrease in CO₂ equivalent emissions. This approach will be continued in 2013. Our Swiftwater, Pennsylvania (US) site has launched the construction of a 15-mile long natural gas pipeline. Using natural gas instead of light fuel oil is anticipated to lead to an annual decrease in CO2e emissions of 10,000 tons at the site, beginning in 2013.



Accelerating our energy program in Europe

We plan to enhance the Sanofi energy program thanks to a master service agreement we entered into with COFELY GDF SUEZ in 2012. This agreement focuses on the implementation of cogeneration units, biomass boilers, and other high efficiency energy systems at our major European sites.

Using renewable energies



Sanofi strongly supports the use of renewable energies. In India, we undertook a study to better understand the challenges of the local renewable energy market and to attempt to identify opportunities in a country where the reliability of energy supplies is a genuine concern. A similar study was started at the end of 2012 in China, where the government provides incentives to encourage the use of renewable energies. This information helps us to develop action plans and select the best energy options.

Among renewable energy projects at our sites, we have invested in particular in geothermal and "green" energy projects. At our site in Veresegyhaz (Hungary), we shifted 40% of natural gas consumption to hot water produced using geothermal techniques. This project was carried out in close cooperation with the local town government and is expected to decrease CO₂ emissions by an estimated 800 tons for our site and 2,000 tons for the town.

Since 2011, 25% of the electricity purchased by 19 Sanofi sites in France is based on renewable sources of energy. This represents 661,061 GJ of our total energy consumption, and enables to save 8,339 tons of CO₂ emissions.

WATER MANAGEMENT

CHALLENGE

Water scarcity is a key challenge for the global community, given that available fresh water constitutes only about 1% of the water on the planet and that competing demands could lead to an estimated 40% global water supply shortage by 2030 according to the European Commission.

Sanofi uses water in many of our industrial processes – in cooling systems during manufacturing, for fermentation and vaccine manufacturing, and in cleaning processes.

As a global healthcare leader, we are especially aware that safe drinking water is critical to the health of individuals and communities. We are committed to responsibly manage this vital resource in the interest of future generations and their continued access to water for years to come.

STRATEGIC APPROACH

We take many steps to promote sustainable water management. Our policy focuses primarily on improving discharge treatment systems and implementing systematic quality controls for effluents, which are designed to help preserve the availability of surface water and to prevent sub-soil and groundwater contamination. The management of wastewater effluents is covered by the Group's HSE policy and falls within the scope of our HSE management system.

Sanofi also undertakes systematic assessments of any areas where water can potentially be saved. We make investment decisions accordingly and implement measures to reduce our consumption.

In addition to overseeing the responsible use of water in manufacturing processes for our medicines and vaccines, we carefully manage wastewater discharge at all Group sites. Industrial wastewater discharge comes from liquid effluents at:

- Sites that manufacture active ingredients
- Sites that produce medicines and vaccines
- · R&D laboratories and pilot plants

Industrial effluent wastewater is treated either on site at our factories or at treatment plants in nearby cities and communities through agreements with operators. Each site designs its own wastewater effluent management program. These site-specific programs are based on environmental impact assessments and applicable statutory and regulatory requirements. They include:

- Characterization of potential principal pollutants and sources of wastewater effluents
- Wastewater effluent treatment using appropriate technologies
- Effluent water pollution monitoring, control and reporting

Related content online

Download center

- HSE Policy
- · Soil & Groundwater Protection factsheet
- · Health Safety and Environmental Management System factsheet

Related content in this report

p81 Traces of pharmaceuticals that may be found in water supplies due to patients' use of medicines are addressed in this Report under Pharmaceuticals in the Environment



Sanofi uses water in many of our industrial processes - in cooling systems during manufacturing, for fermentation and vaccine manufacturing, and in cleaning processes.

WATER MANAGEMENT

ACHIEVEMENTS

The Global Water Tool

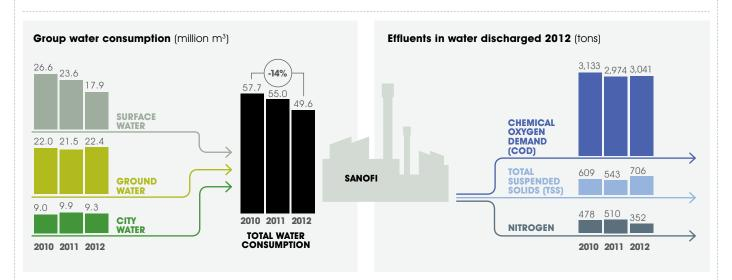
Since 2010, we have been using the World Business Council for Sustainable Development (WBCSD) Global Water Tool to determine which of our sites are located in areas of water scarcity and to develop specific action plans. We determined that:

- 42% of our sites are located in areas of water scarcity and water stress
- The percentage of water consumed by our sites located in such areas represents 65% of our global water consumption

Based on this observation, we are working to define specific objectives to reduce water consumption for sites located in these areas. We will be able to communicate these objectives in the next 2013 CSR Report.

Related content in this report

p86 A full review of our performance, all our data can be found in our CSR performance



Group water consumption

Water consumption decreased in 2012, primarily due to the conversion of one of our chemical plants to biotechnology production. The overall decrease over the years (a 25% reduction from 2005 to 2011) is the result of our strong commitment to reduce water consumption and related action plans developed at each site.

In addition, water consumption by our factories located in areas of water scarcity or water stress decreased by 26% in 2012 compared to 2010.

Effluents in water discharged

Almost all Sanofi sites discharge their water effluent to municipal wastewater treatment plants or treat their effluents on site before discharging to the environment. The chemical oxygen demand (COD), total suspended solids (TSS), and nitrogen figures concern final water pollutant content after various treatment steps. These figures are relatively low when compared to other industries. The sharp increase in TSS observed in 2012 is mainly due to the reorganization of production at Sanofi sites.

FOR THE FUTURE

The Group set the objective of reducing water consumption by 25% from 2010 to 2020. To help reach this objective, Group affiliates have committed to performing an assessment of their water consumption and have endorsed an action plan to be implemented during the 2014-2020 period.

WATER MANAGEMENT

HIGHLIGHTS

Evolution in the management of water and wastewater treatment solutions is part of an ongoing process designed to improve our sites. In addition to reducing water consumption and helping to preserve the environment, these initiatives generate significant cost savings for the Group.

VAL DE REUIL, FRANCE

REDUCTION IN TOTAL WATER **USAGE**

Installing a closed loop circuit

At the Sanofi Pasteur site in Val de Reuil, France, we installed a closed loop circuit for incubators used in manufacturing influenza vaccines. Not only has this improvement resulted in water recovery, but daily water consumption has decreased by 50 m³, leading to annual savings of up to 15,000 m3 (which represents a 6.5% specific reduction in total water usage).

Using treated wastewater on site

Sanofi's Goa, India, pharmaceuticals production plant has set up a program for wastewater that eliminates the need to send it off site for treatment. Effluents produced at the site are collected before being transferred to an aeration tank. Following a clarifier stage, treated water is filtered through sand and activated charcoal. This water is then stored and used to irrigate the site's grounds and gardens.

At Group facilities in France, such as the Aramon site and the Merial site in Toulouse, we have implemented new waste water treatment solutions aimed at reducing the quantities of effluent water sent to waste incineration plants.

Related content online

Download center

· Waste Management factsheet

Implementing an advanced water production system

Another important development at Sanofi sites concerns expanding the production of high quality pharmaceutical water for processes using two-step reverse osmosis instead of resin filtration. With this approach, the quantity of chemicals that would have been required to regenerate resins is reduced. A further benefit is that by-product water from this process may be used in certain utility processes.

This technique has been adopted or is under study in a number of our industrial facilities worldwide. The impact is clear: equipment installed at our Csanyikvolgy site in Hungary has led to an annual decrease in water consumption of up to 20,000 m³ (-12.6%) and furthermore avoids using 50 tons of chemicals per year. A similar project in Amilly, France, has cut water consumption by 5,000 m³ per year, i.e. around -7% of site's water usage.



AMILY, FRANCE

REDUCTION IN TOTAL

WATER USAGE

CSANYIKVOLGY, HUNGARY

REDUCTION IN TOTAL WATER USAGE

PHARMACEUTICALS IN THE ENVIRONMENT

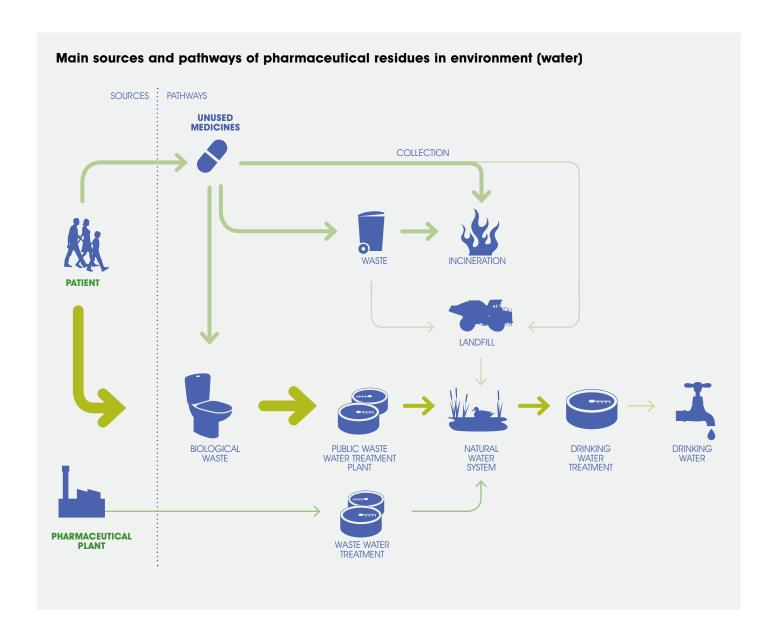
CHALLENGE

Pharmaceuticals found in the environment due to human activity – such as patients' use of medicines – are the focus of growing attention. Even in trace amounts, their presence represents a potential environmental concern, and a challenge that Sanofi takes seriously.

STRATEGIC APPROACH

After pharmaceuticals are absorbed or administered, they are excreted by patients in the same form or they are transformed by the body into metabolites, which may reach the environment through sewers and sewage treatment plants.

There are also other sources of discharge, such as emissions from drug production plants and discharge resulting from the inappropriate disposal of unused medicines (e.g., by an end-user directly discharging unused medicine into a sewage system).





Introduction Patient Ethics People Planet Our CSR Performance

PHARMACEUTICALS IN THE ENVIRONMENT

The improvement in analytical methods today has made it possible to detect the presence of an increasing number of pharmaceuticals in the environment. Depending on the substances and where they are found, they may be present in very low concentrations, measured in nanograms or micrograms per liter, even in drinking water.

According to the World Health Organization, current analyses of available data indicate a substantial margin of safety between the very low concentrations of pharmaceuticals that potentially could be consumed in drinking water and the minimum therapeutic doses, suggesting a very low risk to human health.1

There is nevertheless a need to improve our understanding of the potential long-term effects of such concentrations on the environment and human health, while considering certain classes of pharmaceutical products such as hormonal substances, cytotoxic drugs and antibiotics.

Since 2006 in Europe and since 1998 in the United States, environmental risk assessments are mandatory for the marketing authorization of new pharmaceuticals.

In anticipation of the potential enhancement of regulations and in response to limited knowledge and growing public concern about the issue of pharmaceuticals in the environment (PIE), Sanofi has developed a specific approach piloted by the Sanofi HSE Direction in line with the Group's HSE Policy and Requirements. Our approach encompasses several initiatives:

- Improving the Group's knowledge about the environmental fate and potential impact of our products by conducting both mandatory and voluntary environmental risk assessments on new and marketed products under the guidance of an internal group of experts, the ECOVAL committee
- Developing general knowledge about the issue of pharmaceuticals in the Environment (PIE), working in close collaboration with stakeholders (pharmaceutical trade groups, academia, etc.)
- Supporting take-back programs of unused medicines to promote their proper disposal and issuing recommendations for consumers about what to do with unused medicines

In addition, we provide all our affiliates with recommendations on how to implement local take-back programs to facilitate the proper disposal of unused medicines.

The Group has set up a system enabling commercial affiliates to share best practices regarding the worldwide implementation of take-back programs for unused medicines or local support for such initiatives.*

Related content online

Download center

- · HSE Policy
- · Health Safety and Environmental Management System Factsheet
- · Disposal of unused medicines factsheet

Related content in this report

p78 Read more about our efforts to reduce water pollutants, see the section on water management

THE ECOVAL COMMITTEE

Created by the HSE and CSR Direction in 2005, the ECOVAL Committee is in charge of addressing stakeholder concerns surrounding the potential impact of our products on the environment. Members include environmental experts and representatives of product stewardship, science and medical affairs, regulatory affairs, and other Sanofi departments. The role of the committee is to:

- · Help Sanofi to protect the environment through the best possible knowledge of our products' environmental impact
- · Address external requests, in particular those linked to regulatory requirements, and to prepare in anticipation of the evolution of such requirements

¹ World Health Organization, Pharmaceuticals in drinking-water information sheet. See http://www.who.int/water_sanitation_health/ emerging/info_sheet_pharmaceuticals/en/index.html

^{*} This statement was reviewed by our Statutory Auditors, who expressed an assurance specifically concerning these data as part as their review of the Document de Reference, which addresses the French Grenelle II law requirement. Their assurance statement, describing the work they performed as well as their comments and conclusions, is available at the end of this report.

PHARMACEUTICALS IN THE ENVIRONMENT

ACHIEVEMENTS

Meeting and exceeding regulatory requirements

Currently, an environmental risk assessment must be carried out for each new drug marketed in Europe and the United States. In addition to regulatory compliance, we are voluntarily assessing our products introduced to the market prior to these regulations as well. To date, 26 compounds have been subject to voluntary environmental risk assessment by Sanofi. These evaluations, which focus on pharmaceuticals in the environment following use by patients, have not shown any significant environmental risk at the expected environmental concentration.

A program to assess products with biological activity

Within the scope of this program, Sanofi developed an initial list (to be expanded in the future) of 30 compounds based on potential environmental hazard properties and annual production tonnage. We also factored in where these compounds are produced. Our Aramon laboratory determined specific analytical methods for these compounds to study effluents from production sites. In 2012, 30% of Sanofi chemical active pharmaceutical ingredient (API) plants worldwide were reviewed.

We are aiming to define target values to protect the environment for each compound and assessing new technologies to remove products that may have biological activity.

Our program also includes the implementation of practices and technologies for risk reduction and mitigation.

Collaborative projects

With academia

2008-2011: Collaboration within the scope of two French research programs, in Poitiers and Montpellier

2012-2013: Collaboration with the Israel NGO Peres Center for Peace along with Israeli and Palestinian scientific teams

With pharmaceutical companies' associations

- · PhRMA (United States)
- EFPIA (Europe)
- LEEM (France)
- LIF (Sweden)

Encouraging take-back programs for unused medicines

We supported the development of take-back programs for unused medicines by Sanofi affiliates in many countries. including Ecuador, Austria, Columbia, Mexico, Germany, Italy, France, Belgium, Brazil, and Greece.

FOR THE FUTURE

- By 2015: Implementation of an assessment plan concerning products with potential biological activity at 100% of our chemistry sites where selected active pharmaceutical ingredients are manufactured
- By 2015: Definition of environmental target values for 30 compounds

PHARMACEUTICALS IN THE ENVIRONMENT

HIGHLIGHTS

Two French research programs

Sanofi participates in scientific research to improve our understanding of pharmaceuticals in the environment. From 2008 to 2011, we took part in projects with two French universities:

- · Poitiers University analyzed the efficiency of various oxidative treatments (ozonation, H2O2/UV, chlorination) to remove pharmaceuticals from water. The results revealed differences in the efficiency of different oxidative treatments. For some compounds, an increase in toxicity was observed during and after treatment. These results confirm the need to assess other wastewater treatment technologies.
- Montpellier University studied the environmental fate of some pharmaceuticals in coastal waters, with a particular focus on bioaccumulation in mollusks, which are used in biomonitoring programs. Results showed different bioconcentration profiles depending on the compounds. Further research is needed to better understand these processes in mollusks.

Findings from both projects were published in scientific journals, and additional publications are currently in preparation.

A Palestinian-Israeli research program

We are also taking part in a 2012-2013 research project managed by the NGO Peres Center for Peace. This project brings together Israeli and Palestinian researchers and graduate students from the Technion Institute of Technology in Haifa and Al-Quds University near Jerusalem. It aims to assess the efficiency of biological treatments, adsorption and membrane treatments (reverse osmosis/nanofiltration) to remove APIs from wastewater from both domestic and industrial sources.

The teams have reported initial promising findings from this study, which may ultimately help contribute to improving the quality of drinking and irrigation water across the Middle East, an area of high water stress. If successful, these technologies could potentially be used for effluents from pharmaceutical sites, since the results will be published.

Controlling the environmental impact of our sites

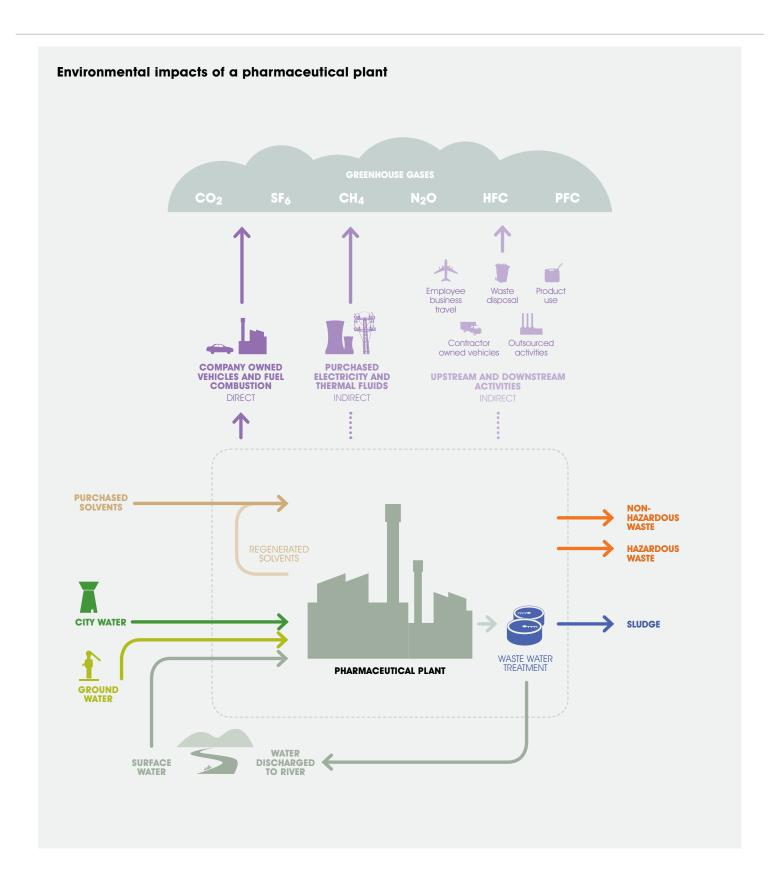
The Vertolaye site in France was the focus of media attention in 2011 after endocrine disruption was observed in some fish living in the Dore River. located near Vertolaye. Questions were raised about a potential connection to wastewater from the factory. Sanofi worked closely with the authorities, water agencies, ONEMA, INERIS, ecological associations, etc. to understand the cause of the observed effects. We developed a specific analytical method that has been implemented to monitor the potential presence of substances responsible for the effects observed in the fish. In cooperation with a leading water treatment company and following preliminary treatment studies, we further tested a dedicated technology based on active carbon adsorption with pilot equipment on site. Encouraging results suggest that this technology potentially could be considered for use on an industrial scale at the site.

Promoting the proper disposal of unused medicines in Greece

In Greece, Sanofi is the first and only healthcare company to support the collection and safe destruction of unused or expired medicines. Our "Xapi-End" initiative, launched in 2010, was developed under the auspices of the National Organization of Medicines, Ministry of Environment, the city of Athens, and the Athens Chamber of Commerce. In the Athens area, 22 collection and information points have been set up, making it possible to collect 1.5 tons of medicines. In addition, 100,000 people have received information about this environmental issue via a variety of communication tools.

In 2012, this project served as the basis for the development of an official state program in 12,000 Greek pharmacies.

The "Xapi-End" initiative received the special award for the best project across the four CSR pillars during the Sanofi CSR awards ceremony in 2012.



Introduction Patient Ethics People Planet Our CSR Performance

86

IN THIS SECTION

Our indicators	87
Global Reporting Initiative	91
Reporting methodology	94
Statutory auditors' report	96

OUR CSR PERFORMANCE

OUR INDICATORS

			Grenelle II			
	Description	GRI	(French law)	Unit	2011	2012
PATIENT						
Access to	Total number of "access to healthcare"			number	N/A	232
healthcare	ongoing programs (worldwide)					
	Estimated number of beneficiaries of			number	N/A	277,287,355
	above programs, which included:					
	 number of healthcare professionals trained 			number	N/A	398,354
	 number of individuals targeted by awareness campaigns 			number	N/A	199,118,787
	 number of patients receiving diagnosis, 			number	N/A	77,770,214
	vaccination or treatment					
Innovation	Research and development (in our portfolio)					
	Number of New Molecular Entities (NME)			number	N/A	64
	and vaccines candidates in clinical					
	development					
	Number of NME projects or vaccines			number	N/A	17
	candidates that are in Phase III studies					
	or have been submitted to the health					
	authorities for potential marketing					
	approval					0.3
	Number of NMEs that are being			number	N/A	31
B	developed in collaborations				N1/A	000
Product quality and safety	Number of internal audits			number	N/A	238
	Number of class 1 recall ¹			number	N/A	1
	Number of class 2 recall ²			number	N/A	21
	% of customer complaints treated in			%	N/A	63.6%
	due time (a maximum of 45 calendar					
	days to close a complaint) ³					
Fight against counterfeit drugs	Number of Seizures			number	2,400,000	3,750,000
	Number of websites shut down			number	13,500	18,000
	Number of people arrested			number	55	80
	Number of products analyzed by the		······	number	3,000	4,000
	Sanofi Central Anti-Counterfeit Laboratory					
	teams since 2008					
	Number of people Sanofi has trained about counterfeit drugs			number	5,380	10,000
	Number of employees			number	1,581	4,000
	Public health agents, customs officials			number	3,799	6,000
	and police officers from around the world			TIUITIDEI	3,179	0,000

	Description	GRI (Grenelle II French law)	Unit	2011	2012
ETHICS						
Human rights	Training indicators					
	Employees trained in human rights since 2010 ⁴		3.E	number	68	76
Supplier- related risks	Total number of suppliers identified in 2012 to undergo CSR evaluation		3.C, 3.E	number		354
	Number of supplier evaluations completed		3.C, 3.E	number		161
	 number of suppliers evaluated that met our CSR requirements 		3.C, 3.E	number		96
	number of suppliers that must initiate corrective action plans in 2013		3.C, 3.E	number	•	65
	Number of suppliers for which the evaluation is on-going	***************************************	3.C, 3.E	number		193
Corruption	Percentage of business units analyzed for risk of corruption	SO2	3.D	%	100%	100%
	Total number of people trained through e-learning courses ⁶	SO3	3.D	number	76,000 ⁵	85,000
	Percentage of employees trained in anti- corruption policies ⁶	SO3	3.D	%	67%	76%
Compliance	Total number of calls received on the Sanofi hotline	808	3D	number	388	533
	Number of calls investigated (meeting the definition of a potential violation)	SO8	3D	number	167	230
	leading to sanctions (from warning letters to contract termination)	SO8	3D	%	15%	25%
Clinical trials	Total number of clinical trials			number	N/A	403
	by Sanofi Pharma and Genzyme			number	N/A	268
	by Pasteur		•	number	N/A	135
	Number of subjects enrolled			number	N/A	54,822
	for Sanofi Pharma and Genzyme		-	number	N/A	32,372
	for Sanofi Pasteur (vaccines)			number	N/A	22,450

- 1. Class 1 recall: Defects that are potentially life threatening or could cause risk to health EMA definition.
- 2. Class 2 recall: Defects that could cause illness or mistreatment, but are not Class 1 EMA Definition.
- 3. Within scope of Sanofi Pharma and Genzyme.
- 4. Cumulative 2011–2012.
- 5. As of mid-February 2012.
- 6. Training to the Code of Ethics which includes sections about corruption.

Introduction

Patient Ethics People Planet

training)

Measuring employee Commitment

(number of employees taking part in

Our CSR Performance

	Description	GRI	Grenelle II (French law)	Unit	2011	2012
	Bosonphon		(110110111011)	01111	2011	2011
PEOPLE	F				110 710	111.65
Workforce	Employees under contract ⁷ Employees under contract include all	LA1	1.A	number	113,719	111,97
	employees who have a contract with					
	Sanofi, including interns and apprentices					
	Workforce by employment type	• • • • • • • • • • • • • • • • • • • •				
	Permanent contract (PC)	LA1	1.B	%	92.8%	91.19
	Fixed-term contract (FTC)	LA1	1.B	%	7.2%	8.99
	Permanent/fixed-term ratio	LA1	1.B	%	7.8%	9.89
	Part-time ⁸	LA1	1.B	number	4,516	4,65
	Temporary employees (full-time	LA1	1.B	number	5,736	5.28
	equivalent)	LAT	1.0	Humber	5,730	5,20
	Workforce by region					
	Europe	LA1	1.A	%	51%	509
	– France	LA1	1.A	%	25%	259
	North America	LA1	1.A	%	18%	179
	Other countries	LA1	1.A	%	31%	339
	– Pacific Asia	LA1	1.A	%	N/A	179
	– Latin America	LA1	1.A	%	N/A	99
	- Japan	LA1	1.A	%	N/A	39
	– Africa	LA1	1.A	%	N/A	39
	– Middle East/Central Asia	LA1	1.A	%	N/A	19
	Workforce by function	***************************************	•			
	Sales force	LA1		%	28.9%	28.89
	R&D	LA1		%	16.6%	15.29
	Production	LA1		%	39.0%	40.29
	Marketing and support functions	LA1		%	15.5%	15.79
	Workforce by activity	•		-	-	
	Pharmaceuticals	•		%	83.8%	83.19
	Vaccines worldwide	***************************************	•••••	%	11.3%	11.59
	Animal health worldwide	•	•	%	5.0%	5.49
	New hires/departures					
	Total number of new hires	LA2	1.A	number	8,659	11,874
	Total number of departures	IA2	1.A	number	11,354	12,947
	Resignations	IA2	1.A	%	N/A	279
	Terminations	LA2	1.A	%	N/A	319
			•			279
	End of fixed-term contracts	LA2	1.A	%	N/A	
	Retirement		1.A	%	N/A	89
Training	Average hours of training per year per employee, France	LA10	1.E		29.5	27.
	People training	•				
	France	***************************************		number	23,288	24,14
	Germany	•••••		number	N/A	10,23
	US	• • • • • • • • • • • • • • • • • • • •	•••••	number	N/A	8,50
	Brazil	***************************************		number	N/A	4,76
	Specialized training by type				<u>.</u>	
	HSE training (number of hours of training)		1.E	hours	N/A	430,00
	Road safe training (number of hours of	•	1.E	hours	N/A	42,75

LA10

N/A

number

25,000

			Grenelle II			
	Description	GRI	(French law)	Unit	2011	2012
Absenteeism	Number of days absent, France ⁹	LA7	1.B	number	367,423	290,124
	Illness (Fr)	LA7	1.B	number	284,485	215,108
	Occupational and commute-related	LA7	1.B	number	9,856	9,400
	injuries (Fr)	-				
	Maternity and/or paternity (Fr)	LA7	1.B	number	73,082	65,616
Occupational Health – Safety	Lost time injury frequency rate ¹⁰					
	Lost time injury rate (LTIR) worldwide	LA7	1.D	%	1.8%	1.8%
	Lost time injury rate (LTIR) France	LA7	1.D	%	3.3%	3.0%
	LTIR for independent contractors	LA7	1.D	%	2.9%11	2.2%
	LTIR by function	•••••			***************************************	
	Research and development	LA7	1.D	%	0.9%	1.5%
	Industrial affairs	LA7	1.D	%	1.6%	1.3%
	Global operations	LA7	1.D	%	2.1%	2.1%
	Vaccines	LA7	1.D	%	1.2%	1.6%
	Support functions	LA7	1.D	%	1.7%	1.5%
	Temporary contractors	LA7	1.D	%	2.0%	2.1%
	Genzyme	LA7	1.D	%	N/A	2.5%
	Merial	LA7	1.D	%	2.6%	2.3%
	Severity rate trend	LA7	1.D		Decreased	Remained stable
	Number of motor vehicle accidents (MVA) ¹²	LA7	1.D	number	6,238	5,722
	Total number of medical sales representatives vehicles	LA7	1.D	number	25,335	25,467
	including: total number of motorcycles	LA7	1.D	number	2,756	3,259
	Motor vehicle accidents (MVA) rate	LA7	1.D	%	24.8%	22.5%
	Motor vehicle-related LTIR	LA7	1.D	number	1.3	1.6
	Fatalities	LA7	1.D	number	0	(

- 7. The total number of employees contributing to Sanofi's business activity is 119,131 in 2012, including employees under contract, temporary employees and third-party outside sales forces.
- 8. Part time: number of employees working part time.
- 9. These data take into account Sanofi's new entities in France (Genzyme and Merial). They do not include absences authorized by the company: unpaid leave, parental leave, sabbatical leave, business creation leave, leave for family-related responsibility and unworked notice period.
- 10. The lost time injury frequency rate (LTIR) is defined as the number of incidents resulting in lost time of one day or more within a 12-month period, per million hours worked. For non-mobile personnel, accidents occurring during the home-workplace commute are not included in this indicator. However, they are included for medical sales representatives in accordance with the reporting rules.
- 11. Frequency rates have been adjusted in 2012 by eliminating injuries dismissed by regulatory authorities including injuries reported late, and changes in the scope of reporting.
- 12. 2011-2012 figures have been adjusted to include motorcycle accidents.
- * Indicators identified by an asterisk (*) were the focus of an in-depth review by our Statutory Auditors, who expressed an assurance specifically concerning these data as part as their review of the Document de Référence, which addresses the French Grenelle II law requirement. Their assurance statement, describing the work they performed as well as their comments and conclusions, is available at the end of this report.

Introduction

Patient Ethics People Planet Our CSR Performance

	Description		enelle II	Health	2011	0010
Occupational Health – diseases	Description Total occupational diseases reported	GRI (Fre	1.D	Unit number	8813	2012 94
	Occupational diseases reported					
	by type					
	Total by chemical agent	LA7	1.D	number	7	3
	by respiratory disease	LA7	1.D	number	4	3
	by skin disease	LA7	1.D	number	1	0
	by cancer or malignant blood disease	LA7	1.D	number	2	0
	by other illnesses caused by chemical agents	LA7	1.D	number	0	0
	Total by physical agent	LA7	1.D	number	80	90
	by upper limb disorder ¹⁴	LA7	1.D	number	72	78
	by neck, back, lower limb disorder ¹⁴	LA7	1.D	number	7	12
	by ear disorder	LA7	1.D	number	1	0
	by other diseases caused by a physical agent	LA7	1.D	number	0	0
	Disease caused by a biological agent	LA7	1.D	number	1	1
	Other	LA7	1.D	number	0	0
Diversity	Proportion of female employees in the total workforce	LA8	1.A	%	45.7	45.4
	People managers ¹⁵	LA8	•	%	45%	38.7%
	Key positions ¹⁶	LA8	••••••	%	39%	39%*
	Senior Leadership Team	LA8		%	16%17	17.3%18
	Senior Management ¹⁹	LA8	•	%	11.1% (6/54)	10.6% (5/47)
	Board of Directors	LA8	•••••	%	20%	20%
	Workforce by age					
	Less than 21 years		1.A	%	0.3%	0.3%
	21 to 30 years		1.A	%	18.0%	18.0%
	31 to 40 years		1.A	%	34.4%	33.6%
	41 to 50 years		1.A	%	29.9%	30.1%
	51 to 60 years		1.A	%	15.9%	16.3%
	Over 60 years		1.A	%	1.5%	1.6%
	Distribution of employees under					
	contract worldwide based on seniority					
	> 35 years of seniority			%	1.6%	1.6%
	31 to 35 years			%	2.6%	2.8%
	26 to 30 years			%	4.7%	4.7%
	21 to 25 years			%	7.2%	7.5%
	16 to 20 years			%	8.7%	8.7%
	11 to 15 years			%	13.3%	14.5%
	6 to 10 years			%	20.9%	21.5%
	1 to 5 years			%	31.9%	28.5%
	< 1 year			%	9.1%	10.3%
	Disabled employees in the workforce			number	1,758	1,901

			Grenelle II			
	Description	GRI	(French law)	Unit	2011	2012
PLANET						
Materials	Solvents used	EN1	2.C	number	216,882	180,576
	Including % regenerated	EN2	2.B, 2.C	%	64%	60%
Energy	Total energy consumption	EN3	2.C	GJ	18,665,699	18,204,006*
	by natural gas	EN3	2.C	GJ	8,877,661	8,721,345
	by electricity	EN3	2.C	GJ	7,214,812	6,940,957
	by liquid hydrocarbon (fuel) excluding car fleet	EN3	2.C	GJ	836,960	854,780
	by coal	EN3	2.C	GJ	0	0
	by other (steam, thermal fluids, etc.)	EN3	2.C	GJ	1,736,266	1,679,915
	by renewable fuels ²⁰		2.C	GJ		7,009
	Total fuel consumption by medical sales fleet vehicles (In Gigajoules Higher Heating Value – GJHHV)	EN3	2.C	GJHHV	2,441,768	2,156,778
Water	Total water consumption	EN8	2.C	m³	55,010,611	49,654,399*
	by surface water	EN8	2.C	m³	23,597,685	17,863,051
	by well water	EN8	2.C	m³	21,486,370	22,451,483
	by city water	EN8	2.C	m³	9,926,556	9,339,865
	Percentage reduction (baseline year: 2010)	EN8	2.C	%	-4.7%	-13.96%
	Percentage of sites located in water scarcity and water stress areas	EN9	2.C	%	N/A	42%

- 13. Occupational diseases reported in 2011 and 2012 have been adjusted by eliminating diseases dismissed by regulatory authorities, including diseases reported late, and changes in the scope of reporting.
- 14. Musculoskeletal disorders.
- 15. The definition of "manager" changed in 2012, from a hierarchical definition to one that indicates direct reports, which explains the discrepancy in the 2011 and 2012 figures.
- 16. Positions of high responsibility considered to be essential to Sanofi's strategic objectives.
- 17. Composed of 250 senior managers in 2011.
- 18. Composed of 272 senior managers in 2012.
- 19. Executive Committee and Global Leadership Team.
- 20. Renewable fuels are only relevant for biomass, hydrogen, and other renewable fuels purchased and burnt on-site and do not include energy used by car.
- * Indicators identified by an asterisk (*) were the focus of an in-depth review by our Statutory Auditors, who expressed an assurance specifically concerning these data as part as their review of the Document de Référence, which addresses the French Grenelle II law requirement. Their assurance statement, describing the work they performed as well as their comments and conclusions, is available at the end of this report.

Introduction Patient Ethics People Planet Our CSR Performance

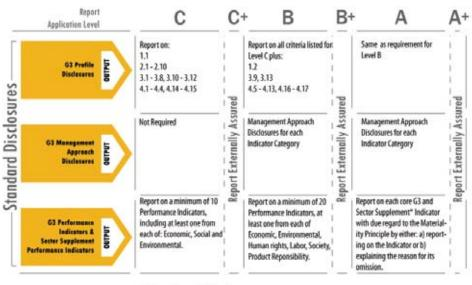
			Grenelle II			
	Description	GRI	(French law)	Unit	2011	2012
Biodiversity ²¹	Number of plant substances on which the Group conducted research	EN11	2.E	number	152 between 2	003 and 2010
	Number of natural plant substances studied by the Group	EN11	2.E	number	647 between 2	003 and 2010
	Percentage of plants held by the Group appearing on the IUCN (International Union for Conservation of Nature) Red List of Threatened Species	EN15	2.E	%	1.3%	N/A
Emissions to air	Total CO ₂ emissions					
	by fossil fuel (direct CO ₂)	EN16	2.D	tCO ₂ eq	507,973	501,222*
	by production of electricity and steam (indirect CO ₂)	EN16	2.D	tCO ₂ eq	666,966	635,807*
	by medical sales fleet vehicles (estimated)	EN16	2.D	tCO ₂ eq	160,945	144,342
	Percentage of the Group vehicles compliant with the 120g CO ₂ /km maximum defined by Sanofi			%	N/A	24.6%
	Transporting medicines			****	***************************************	
	CO ₂ emissions related to the transport and distribution of medicines	EN29, EN16	2.D	tCO ₂ eq	84,391	81,931
	CO ₂ emitted by pallet transported	EN29, EN16	2.D kg	of CO ₂ /pallet transported	157.7	141
	Total waste generated by operations			tCO ₂ eq	N/A	254,343
	Purchased goods and services (limited to packaging materials and solvents)	EN26		tCO₂ eq	N/A	348,680
	Use of sold products	EN26		tCO₂ eq	N/A	6,311
	End-of-life treatment of sold products	EN26		tCO₂ eq	N/A	109,408
	Fuel and energy-related activities			tCO₂ eq	N/A	122,253
	Other emissions to air					
	VOC emissions	EN20	2.B	tons	2,267	2,563*
	NO _X emissions	EN20	2.B	tons	404	402*
	SO _X emissions	EN20	2.B	tons	200	213*
	ODS emissions	EN19	2.B	tCFC-11 eq	<1	<1
Emissions to water	Wastewater discharge	EN21	2.B			
	by chemical oxygen demand (COD)	EN21	2.B	tons	2,974	3,041
	by total suspended solids (TSS)	EN21	2.B	tons	543	706
	by nitrogen	EN21	2.B	tons	510	352

	Provisions for environmental risks and remediation	EN30	2.A	euros	764,000,000	728,000,000
Expenditures/ investment	Total remediation cost	EN30	2.A	euros	41,000,000	45,000,000
	Sent to authorized landfill	EN22	2.B	tons	19,862	18,312
	Incinerated (without thermal recovery)	EN22	2.B	tons	8,438	7,245
	Incinerated (with thermal recovery)	EN22	2.B	tons	15,009	16,673
	Recycled	EN22	2.B	tons	72,525	64,359
	Total non-hazardous waste	EN22	2.B	tons	115,834	106,589*
	Sent to authorized landfill	EN22	2.B	tons	1,018	2,351
	Incinerated (without thermal recovery)		2.B	tons	65,247	65,140
	Incinerated (with thermal recovery)	EN22	2.B	tons	40,067	49,329
	Recycled	EN22	2.B	tons	20,734	22,545
Waste	Total hazardous waste	EN22	2.B	tons	127,066	139,365*
	No. of molecules assessed voluntarily	EN26		%	N/A	26%
impact assessment	pollutant action plan in place					
Product	Percentage of chemical sites with micro-	EN26		%	N/A	30%
	Description	GRI	(French law)	Unit	2011	2012
			Grenelle II			

- 21. In its position paper on biodiversity Sanofi acknowledges that each country has sovereignty over its natural resources and traditional knowledge for their use, and commits to supporting internal and/or external initiatives against biopiracy.**
- * Indicators identified by an asterisk (*) were the focus of an in-depth review by our Statutory Auditors, who expressed an assurance specifically concerning these data as part as their review of the Document de Référence, which addresses the French Grenelle II law requirement. Their assurance statement, describing the work they performed as well as their comments and conclusions, is available at the end of this report.
- ** This statement was reviewed by our Statutory Auditors, who expressed an assurance specifically concerning these data as part of their review of the Document de Reference, which addresses the French Grenelle II law requirement. Their assurance statement, describing the work they performed as well as their comments and conclusions, is available at the end of this report.

OBAL REPORTING INITIATIVE

This report is aligned with the Global Reporting Initiative (GRI) G3.1 Sustainability Reporting Guidelines, at an application level of B+. To locate the elements and information contained within the guidelines, use the index below.



Related content online Download center

LEVEL OF REPORTING: FULL PARTIAL

• GRI Index

*Sector supplement in final version

GRI index

Strateg	ly and analysis	
1.1	Statement from the most senior decision-maker	•
1.2	Description of key impacts, risks, and opportunities	•
2.1	Name of the organization	•
2.2	Primary brands, products, and/or services	
2.3	Operational structure of the organization	
2.4	Location of organization's headquarters	
2.5	Number of countries where the organization operates	
2.6	Nature of ownership and legal form	
2.7	Markets served	
2.8	Scale of the reporting organization	
2.9	Significant changes during the reporting period	•
2.10	Awards received in the reporting period	
3.1	Reporting period	
3.2	Date of most recent previous report (if any)	

3.3	Reporting cycle (annual, biennial, etc.)	
3.4	Contact point	
3.5	Process for defining report content	
3.6	Boundary of the report	
3.7	Limitations on the scope or boundary of the report	•
3.8	Basis for reporting on joint ventures, subsidiaries etc	•
3.9	Data measurement	
3.10	Re-statements of information	
3.11	Significant changes from previous reporting periods	•
3.12	GRI table	
3.13	Policy and practice with regard to external assurance	•
4.1	Governance structure of the organization	
4.2	Indicate whether the Chair of the highest governance body is also an executive officer	•
4.3	Number and gender of members of the highest governance body that are independent and/or non-executives	•

GLOBAL REPORTING INITIATIVE

LEVEL OF REPORTING:
FULL PARTIAL





4.4	Mechanisms for shareholders and employees to provide recommendations or direction to the highest governance body	•
4.5	Linkage between compensation and the organization's performance	•
4.6	Processes in place for the highest governance body to ensure conflicts of interest are avoided	•
4.7	Composition, qualifications, and expertise of the members of the highest governance body and committees	•
4.8	Internally developed statements of mission or values, codes of conduct, and principles	•
4.9	Procedures of the highest governance body for overseeing the organization's identification and management of economic, environmental, and social performance	•
4.10	Processes for evaluating the highest governance body's own performance	•
4.11	Whether and how the precautionary approach or principle is addressed	•
4.12	Externally developed economic, environmental, and social charters, principles, or other initiatives	•
4.13	Memberships	
4.14	List of stakeholder groups	
4.15	Basis for identification and selection of stakeholders	•
4.16	Approaches to stakeholder engagement	
Disclo	sures on management approach	
Econo	omic performance	
Marke	t presence	
Indired	ct economic impacts	
Mater	ials	
Energy	У	
Water		
Biodiv	ersity	
Emissic	ons, effluents and waste	
Produ	cts and services	
Comp	oliance	
Transp	oort	
Overa		
Emplo	yment	
	/management relations	
•••••		· · · · · · · · · · · · · · · · · · ·

Trainin	ng and education	
	ity and equal opportunity	
	remuneration for women and men	
	ment and procurement practices	
	liscrimination	
Freed	om of association and collective bargaining	
Child I	labor	
Prevei	ntion of forced and compulsory labor	
Securi	ty practices	
	enous rights	
Assess		
Reme	diation	
Local	communities	• • • • • • • • • • • • • • • • • • • •
Corrup	otion	
Public	policy	
Anti-c	ompetitive behavior	
	mer health and safety	
Produc	ct and service labelling	
	ting communications	
	mer privacy	
Comp	liance	
Econo	mic	
EC1	Direct economic value generated and distributed	• • •
EC2	Financial implications and other risks and opportunities due to climate change	•
EC3	Coverage of the organization's defined benefit plan obligations	•
EC6	Policy, practices, and proportion of spending on locally-based suppliers	• • •
EC8	Infrastructure investments and services provided primarily for public benefit	•
EC9	Understanding and describing significant indirect economic impacts	•
Enviro	nmental	
EN1	Materials used by weight or volume	•
EN2	Materials used that are recycled input materials	• • • •
EN3	Direct energy consumption by primary energy source	•
EN7	Initiatives to reduce indirect energy consumption	• • •

GLOBAL REPORTING INITIATIVE

LEVEL OF REPORTING:
FULL PARTIAL





EN8	Total water withdrawal by source	
EN9	Water sources affected by withdrawal of water	
EN11	Location and size of land in, or adjacent to, protected areas and areas of high biodiversity	•••
EN12	Impacts of activities, products, and services on biodiversity in protected areas	•
EN13	Habitats protected or restored	
EN14	Plans for managing impacts on biodiversity	::
EN15	IUCN Red List species and national conservation list species	•••
EN16	Total direct and indirect greenhouse gas emissions	•
EN17	Other relevant indirect greenhouse gas emissions	
EN18	Initiatives to reduce greenhouse gas emissions	•
EN19	Emissions of ozone-depleting substances by weight	•••
EN20	NOx, SOx, and other significant air emissions	
EN21	Total water discharge by quality and destination	
EN22	Total weight of waste by type and disposal method	•
EN23	Total number and volume of significant spills	•••
EN26	Initiatives to mitigate environmental impacts of products and services	
EN28	Fines and non-monetary sanctions	
EN29	Environmental impacts of transporting products and other goods and materials	•
EN30	Environmental protection expenditures and investments	•
Social	: Labor Practices and Decent Work	
LA1	Total workforce	::
LA2	New employee hires and employee turnover	::
LA4	Collective bargaining agreements	
LA7	Rates of injury, occupational diseases, lost days, and absenteeism, and number of fatalities	• • • • • • • • • • • • • • • • • • •
LA8	Education, training, counseling, prevention, and risk-control programs in place regarding serious diseases	• • •
LA10	Average hours of training	
LA11	Programs for skills management and	•••

lifelong learning

LA12	Employees receiving regular performance and career development reviews	
LA13	Composition of governance bodies and breakdown of employees	•••
Social	: Human Rights	
HR1	Investment agreements and contracts that include human rights concerns or screening	•••
HR2	Significant suppliers, contractors and other business partners that have undergone human rights screening	•
HR3	Employee training on policies and procedures concerning human rights	•••
HR4	Total number of incidents of discrimination and actions taken	•••
HR5	Right to exercise freedom of association and collective bargaining	• • •
HR6	Risk for incidents of child labor	
HR7	Risk for incidents of forced or compulsory labor	
HR10	Human rights reviews and/or impact assessments	
Social	: Society	
SO1	Local community engagement, impact assessments, and development programs	• • •
SO3	Employees trained in organization's anti- corruption policies and procedures	•
SO5	Public policy positions and participation	
SO7	Anti-competitive behavior, anti-trust, and monopoly practices and their outcomes.	•••
SO8	Fines and non-monetary sanctions	•••
Social	: Product responsibility	
PR1	Life cycle stages in which health and safety impacts of products and services are assessed	
PR2	Incidents of non-compliance with regulations and voluntary codes concerning health and safety impacts of products and services	•
PR3	Type of product and service information required by procedures	• • •
PR5	Practices related to customer satisfaction	
PR6	Programs for adherence to laws, standards, and voluntary codes related to marketing communications	

Patient

Ethics

People

Planet Our CSR Performance

RFPORTING METHODOLO

HOW CORPORATE SOCIAL RESPONSIBILITY **INFORMATION IS REPORTED:** METHODOLOGICAL NOTE

Scope of consolidation

Unless otherwise specified:

- · HR data are consolidated for all Group companies worldwide that are fully consolidated, regardless of their activity (industrial or research sites, commercial affiliates, administrative headquarters);
- at the end of 2012, health and safety data (occupational accidents and injuries) covered the same scope;
- · environmental data (including spending and investments) are consolidated for all industrial and research sites. Environmental impact measured as CO2 emissions from all company vehicles includes all Pharmaceutical Operations affiliates with the exception of Genzyme. The environmental impact of administrative headquarters locations is not included within this scope.

Data for Merial were included in consolidated Sanofi data as of December 31, 2012. Merial has 17 industrial sites, nine research and development sites and a number of administrative offices, including its headquarters located in Lyon (France) and Duluth (Georgia, U.S.).

Changes in scope

Within the Group, changes in scope (new sites, site closings, transfers of activity) between 2011 and 2012 were analyzed according to predefined rules in order to assess Group performance on a scope that is comparable from one period to the next.

Reporting guidelines

In order to ensure the uniformity and reliability of indicators used for all entities, the Group has implemented standard reporting guidelines covering social factors as well as safety and environmental factors. These documents specify the methodologies to be used for indicator reporting across the entire Group: definitions, methodological principles, calculation formulas and emission factors. In addition, Sanofi has adopted standard data collection tools:

- · Social data: As of 2012, Convergence Sanofi's global HR data platform - covers almost all of Sanofi's workforce. The platform was launched in 2011 to facilitate managing personnel, implementing processes, and providing managers and employees with access to a wide array of HR information and tools. In 2012, the quality of Convergence data was enhanced through the implementation of a data control process.
- Safety data: The MSRS system makes it possible to collect safety data for Sanofi for the entire scope in 2012.
- Environmental data: The GREEN tool enabled the consolidation of all 2012 Sanofi data contained in the report.

These tools and guidelines are updated and improved on a regular basis. In particular, the Group carried out a hard close in 2012, leading to minimum estimations of data for the last month, either by prorating data for the year or by applying 2011 data values, depending on the indicators.

Additional information and methodological limits

The methodological principles for certain HSE and labor indicators may have limits due to:

- the absence of definitions recognized on a national and/or international level, in particular concerning the different types of employment contracts;
- the necessary estimates and the representative nature of the measurements taken, or the limited availability of external data required for calculations;
- · the practical methods used for data collection and entry.

As a result, we make every effort to list the definitions and methodology used for the following indicators and, where appropriate, the confidence limits involved

Safety indicators

Occupational injury with lost time frequency rate

The frequency rate of occupational lost time injuries is defined as the number of accidents resulting in lost time of one day or more within a 12-month period, per million hours worked.

For non-mobile personnel, accidents occurring during home-workplace commutes are not included in this indicator. However, they are included for medical sales representatives, in accordance with the reporting rules defined by the Group.

In the event that additional accidents have not yet been recorded at the close of the financial year, or if changes in the qualification of accidents are observed after the financial year has ended, the frequency rate is subsequently corrected.

Motor vehicle accidents

Accidents are considered to be motor vehicle accidents if they occur when the driver is at the wheel of the vehicle (driving or parking the vehicle).

This concerns all traffic accidents occurring with vehicles owned or leased by the Group or owned by the employee if the vehicle is driven on a regular basis for professional purposes (medical sales representatives).

Environmental indicators

CO₂ emissions

Direct emissions are calculated on the basis of data from the Greenhouse Gas (GHG) Protocol in relation to fuel emission factors. Indirect emissions resulting from other energy sources purchased off-premises and taken into account include the following:

- · Emissions in connection with electricity production:
 - For countries other than the United States, emission factors are obtained from the report entitled CO₂ Emissions from Fuel Combustion 2012 – Highlights, published by the International Energy Agency (IEA). Emissions in 2012 were estimated on the basis of the most recent emission factors (end of 2010). For the preceding years, emissions for the year "Y" were calculated on the basis of the emission factor for the year "Y-2."
 - For the United States, the Group refers to GHG Protocol data, which are based on U.S. EPA 2009 data. In the absence of more recent data, the 2009 emission factor is applied to all years (2010, 2011 and 2012) to estimate CO₂ emissions in connection with electricity production in the United States.

REPORTING METHODOLOGY

- · Emissions in connection with the production of steam are calculated on the basis of site-specific factors.
- · Emissions resulting from pharmaceutical sales fleet vehicles (medical representatives) were estimated on the basis of fuel consumption using a reporting system that distinguishes the emission factor specific to the type of fuel consumed (gasoline or diesel), or on the basis of mileage (in the absence of fuel consumption data) under the conservative assumption of use vehicles in the Euro 1 category.

Percentage of renewable electricity

The percentage of renewable electricity compared to total electricity purchased is calculated using data on the source of electricity in each country where the Group operates, based on U.S. Energy Information Administration data.

Volatile Organic Compound emissions (VOCs)

VOCs are estimated either on the basis of mass balance or by direct measurement; the uncertainty resulting from these estimates is of the order of 10%. The classification of volatile organic compounds is based on EU regulations.

Wastewater discharge

Data correspond to waste after internal or external treatment. In the event of a lack of information about external treatment, a purification rate of 50% is assumed.

Waste

The distinction between hazardous and non-hazardous waste corresponds to that used in European regulations for European Union member countries (Decision 2000/532/EC of May 3, 2000) and that used in local regulations for other countries. It is noted that waste from remediation activities is not included in the published operational total.

Social indicators

Worldwide workforce

Employees under contract include all employees that have an employment contract (permanent or fixed-term) with a Sanofi Group company as of the last calendar day of the month. Employees under contract are measured in terms of headcount, irrespective of hours worked or their date of hiring during the month.

Worldwide new hires

New hires refer to employees hired from outside the Group and do not include movements within the Group, such as international, intercompany or inter-site transfers.

Worldwide departures

Departures refer to employees who leave the Group and do not include movements within the Group, such as international, inter-company or inter-site transfers.

For 2012, all intra-Group movements were specifically excluded. For 2011, because data on new hires and departures could not be processed in the same manner as for 2012, the data published includes intra-Group movements. Fixed-term contracts that were converted into permanent contracts were not taken into account for either new hires or departures.

Percentage of women in key positions

Data relating to key positions - or positions of high responsibility considered to be essential to Sanofi's strategic objectives - were obtained using eTalent, Sanofi's global talent management system.

Consolidation and internal controls

The Corporate HR and HSE Departments are responsible for ensuring that all data are consolidated on the basis of information provided by the industrial and research sites and Group affiliates or administrative headquarters throughout the world.

When sites include more than one function, either environmental impact is attributed to the one with the greatest impact, or impact is shared among the functions. HSE coordinators for each activity perform an initial validation of safety and environmental data prior to their consolidation. Corporate HR and HSE also verify data consistency during consolidation.

These validations include data comparisons from previous years as well as careful analysis of any significant discrepancies.

Social data regarding the workforce are compared with consolidated data in the management control database.

To ensure that site representatives have properly understood the HSE indicators, and to ensure that the data reported correspond with those requested, HSE data verification is carried out during in-house audits conducted at Group sites.

External controls

In order to obtain an external review of our data's reliability and the thoroughness of our reporting procedures, we asked our Statutory Auditors to perform specific verification of certain CSR information and data, which are listed in the Statutory Auditors' assurance report included in Section 4.5 of this document. The report describes the work they performed and includes their comments and conclusions.

Selected HSE and social data published in this report were specifically reviewed by the Statutory Auditors in accordance with the relevant legislation and French professional practices.

STATUTORY AUDITORS' REPORT

This Statutory Auditors' Disclosure Statement and Limited Assurance Report on corporate social responsibility information, is an extract from the Document de Référence 2012, on which the Statutory Auditors performed their verifications. The CSR qualitative information and consolidated quantitative data verified as part of this verification exercise are also reported on the present report and identified by an asterisk and a footnote.

This is a free translation into English of the Statutory Auditors' Disclosure Statement and Limited Assurance Report issued in French and is provided solely for the convenience of English-speaking readers. The Disclosure Statement and Limited Assurance Report should be read in conjunction with, and construed in accordance with, French law and professional auditing standards applicable in France.

Statutory Auditors' Disclosure Statement and Limited Assurance Report on corporate social responsibility information

Financial year ended December 31, 2012

To the Senior Management of Sanofi:

Further to the request received and in our capacity as Sanofi's Statutory Auditors, we hereby present our report on the consolidated corporate social responsibility information presented in the Rapport de Gestion (Management Report) prepared for the financial year ended December 31, 2012 in accordance with the provisions of Article L. 225-102-1 of the French Commercial Code

Responsibility of management

The Board of Directors is responsible for preparing a Rapport de Gestion containing the consolidated corporate social responsibility information required under Article R. 225-105-1 of the French Commercial Code (hereinafter the "Information"), determined according to the guidelines used by the company (the "Guidelines"), which are available from Sanofi upon request and are summarized in the "How corporate social responsibility information is reported: Methodological note" section of the Rapport de Gestion.

Independence and quality control

Our independence is defined by regulatory requirements, the code of ethics of the profession (Code de déontologie) and the provisions of Article L. 822-11 of the French Commercial Code. We maintain a comprehensive system of quality control including documented procedures and policies to ensure compliance with ethical requirements, professional standards, and applicable legal and regulatory requirements.

Responsibility of the statutory auditors

Based on our work, it is our responsibility to:

- attest that the required Information is included in the Rapport de Gestion or, if it is not included, attest that an appropriate explanation for the omission is provided in accordance with Article R. 225-105 of the French Commercial Code and French Decree No. 2012-557 of April 24, 2012 (Disclosure Statement);
- provide limited assurance on whether the Information is fairly presented, in all material respects, in accordance with the Guidelines. (Limited Assurance Report).

In performing our work, we requested the assistance of our corporate social responsibility experts.

1. Disclosure Statement

We conducted the work described below in accordance with the professional standards applicable in France:

- We compared the Information presented in the Rapport de Gestion against the list provided for by Article R. 225-105-1 of the French Commercial Code:
- We verified that the Information covered the scope of consolidation, that is, Sanofi and its affiliates within the meaning of Article L. 233-1, and the companies it controls within the meaning of Article L. 233-3 of the French Commercial Code;
- In the event of an omission of certain consolidated information, we verified that explanations were provided in accordance with the provisions of French Decree No. 2012-557 of April 24, 2012.

Based on this review, we attest that the required Information is presented in the Rapport de Gestion.

2. Limited Assurance Report

Nature and scope of our review

We conducted our work in accordance with the International Standard on Assurance Engagements (ISAE) 3000 and the professional standards applicable in France. We planned and performed the procedures described below to provide limited assurance that the Information is free of any material misstatements that might cause us to believe that the Information has not been fairly presented, in all material respects, in accordance with the Guidelines. A higher level of assurance would have required more extensive procedures.

Our procedures included the following:

- We assessed the Guidelines' appropriateness with respect to their relevance, completeness, neutrality, understandability and reliability, taking best practices in the industry into consideration where applicable.
- We verified that the Group has set up collection, compilation, processing and control processes aimed at ensuring that the Information is exhaustive and consistent. We assessed internal control and risk management procedures relating to the preparation of Information. We conducted interviews with the individuals in charge of social and environmental reporting.
- We selected the qualitative information and consolidated quantitative data to be tested and determined the nature and scope of the tests while taking into consideration their importance with regard to the social and environmental consequences associated with the Group's business activity and specific characteristics as well as its corporate social responsibility commitments. This qualitative information and consolidated quantitative data is presented in the table below, and in the body of the Rapport de Gestion, the qualitative information is identified by the symbol (*) and is presented in italics.

STATUTORY AUDITORS' REPORT

Qualitative information:

Selection of qualitative information relating to the

- 12 topics below:
- Human rights
- Equal treatment
- Measures to fight corruption
- Occupational health and safety policy
- Training
- Pharmaceuticals in the environment
- Climate change
- Biodiversity
- Subcontracting and suppliers
- Patient and consumer safety
- Good corporate governance
- Stakeholder relations

Consolidated quantitative data:

Social

- Employees under contract worldwide
- Total number of new hires worldwide
- Total number of departures worldwide
- Percentage of women in key positions

Environment

- Air emissions VOCs
- Air emissions SOx, NOx
- Greenhouse gas emissions fuels (direct), and production of electricity and other energy sources (indirect)
- Total energy consumption
- Total volumes of hazardous and non-hazardous waste
- Total water consumption

Safety

- Lost time injury frequency rate worldwide

Concerning the qualitative information that we considered the most important:

- · We conducted interviews with:
 - the CSR Excellence Direction, which is in charge of elaborating and implementing the CSR approach;
 - individuals in operational divisions that are involved in implementing the approach, such as Access to Medicines, Pharmacovigilance, R&D, HSE, Legal;
 - individuals involved in implementing the approach in crossfunctional departments such as human resources, procurement and global compliance.
- We obtained supporting documentation such as internal procedures, minutes of committee meetings and other meetings, training materials, studies and survey findings that made it possible to support the selected information and assess its fairness

Concerning the consolidated quantitative data that we considered the most important:

- with regard to the consolidating entity and the controlled entities, we performed analytical procedures and verified, on a sample basis, the calculations and data consolidation;
- with regard to the sites that we selected based on their business activity, their contribution to consolidated indicators, their location, as well as a risk analysis, we carried out the following:
 - we conducted interviews to verify the proper application of procedures;
 - we carried out detailed tests to verify the calculations made and reconcile the data with the substantiating documents.

For social data, we selected a sample of administrative management entities in three countries (Brazil, France and the United States).

For environmental data, we selected a sample of seven industrial and research sites (Aramon, Elbeuf, Framingham, Neuville, Swiftwater, Toronto and Ujpest). For safety data, in addition to these seven sites, we also selected a sample of pharmaceutical operations sites in five countries (China, the United States, France, India and Italy).

- · The selected sample accordingly represents:
 - 40% of the workforce (quantitative social data);
 - Depending on the indicators selected, between 12% and 39% of the quantitative environmental data tested (27% on average for the various topics);
 - 20% of hours worked and 28% of lost time injuries (quantitative safety data)
- We assessed the fairness and consistency of the other consolidated information published relative to our knowledge of Sanofi and, where applicable, by conducting interviews or consulting documentary sources. With regard to fair business practices, interviews were conducted only at the level of the consolidating entity.
- Finally, where applicable, we assessed the relevance of any explanations relating to the absence of certain information.

Conclusion

Based on our review, no material misstatement has come to our attention that causes us to believe that the Information has not been fairly presented, in all material respects, in accordance with the Guidelines.

Neuilly-sur-Seine (France), March 6, 2013

The Statutory Auditor The Statutory Auditor

Ernst & Young Audit PricewaterhouseCoopers Audit

Christian Chiarasini Xavier Cauchois

Partner in charge of the Partner in charge of the Sustainability Department Sustainability Department of Ernst & Young of PricewaterhouseCoopers

Eric Duvaud Thierry Raes Introduction

Patient Ethics

People Planet

Our CSR Performance



The CSR Report was designed and produced by Sanofi CSR Excellence, Sanofi Corporate Communications and Flag

We wish to thank all those who contributed to creating this report.

Photo Credits:

Cover picture based on an original concept by BABEL; Marthe Lemelle; Benoit Rajau; Carlos Garcia Rawlins; Sanofi; Sven Torfinn; Sanofi Pasteur; Chris Kirzeder, Kirzeder Photography; Gil Corre; Denis Félix; Sylvain Cherkaoui; Denis Félix / Interlinks Image; Eric Larrayadieu / Interlinks Image; Patrick Wack / Capa Pictures; G. Blonsky / Capa Pictures; Porter Gifford; Rehan Khan / Interlinks Image; Daniel Rousselot / Interlinks Image; Pierre Olivier Callede / Capa Pictures; Georges Blonsky / CAPA Pictures; Eric Larrayadieu / Interlinks Image; A. Icard / Capa Pictures; Frédéric Belge / CAPA Pictures; Adam Wiseman / Capa Pictures; Patrick Allard; Patrick Wack / Capa Pictures; Didier Robcis / Interlinks Image; Rehan Khan / Interlinks Image.

Forward Looking Statements

This CSR Report contains forward-looking statements as defined in the Private Securities Litigation Reform Act of 1995, as amended. Forward-looking statements are statements that are not historical facts. These statements include projections and estimates and their underlying assumptions, statements regarding plans, objectives, intentions and expectations with respect to future financial results, events, operations, services, product development and potential, and statements regarding future performance. Forward-looking statements are generally identified by the words "expects", "anticipates", "believes", "intends", "estimates", "plans" and similar expressions. Although Sanofi's management believes that the expectations reflected in such forward-looking statements are reasonable, investors are cautioned that forward-looking information and statements are subject to various risks and uncertainties, many of which are difficult to predict and generally beyond the control of Sanofi, that could cause actual results and developments to differ materially from those expressed in, or implied or projected by, the forward-looking information and statements. These risks and uncertainties include among other things, the uncertainties inherent in research and development, future clinical data and analysis, including post marketing, decisions by regulatory authorities, such as the FDA or the EMA, regarding whether and when to approve any drug, device or biological application that may be filed for any such product candidates as well as their decisions regarding labelling and other matters that could affect the availability or commercial potential of such product candidates, the absence of guarantee that the product candidates if approved will be commercially successful, the future approval and commercial success of therapeutic alternatives, Sanofi's ability to benefit from external growth opportunities, trends in exchange rates and prevailing interest rates, the impact of cost containment policies and subsequent changes thereto, the average number of shares outstanding as well as those discussed or identified in the public filings with the SEC and the AMF made by Sanofi, including those listed under "Risk Factors" and "Cautionary Statement Regarding Forward-Looking Statements" in Sanofi's annual report on Form 20-F for the year ended December 31, 2012. Other than as required by applicable law, Sanofi does not undertake any obligation to update or revise any forwardlooking information or statements.



Each day, across the globe, Sanofi's 110,000 employees are working to protect your health and improve access to healthcare for as many patients as possible. As a healthcare company, Sanofi places quality, safety, ethics and respect for the planet at the heart of our business.

